

JOB APPLICATION PORTAL POWER APP

Screenshots from SharePoint:

SharePoint list columns:

Columns		
A column stores information about each item in the list. The following columns are currently available in this list:		
Column (click to edit)	Type	Required
Title	Single line of text	
Name	Single line of text	
Phone Number	Single line of text	
E-Mail	Single line of text	
Father's Name	Single line of text	
Role	Choice	
Age	Single line of text	
Previous Years of experience	Single line of text	
Previous Company Name	Single line of text	
Degree	Choice	
CGPA	Single line of text	
Status	Single line of text	
fileID	Single line of text	
Modified	Date and Time	
Created	Date and Time	
Created By	Person or Group	
Modified By	Person or Group	

SharePoint document library columns:

Columns		
A column stores information about each document in the document library. The following columns are currently available in this document library:		
Column (click to edit)	Type	Required
Title	Single line of text	
Description	Multiple lines of text	
parentID	Single line of text	
Created	Date and Time	
Modified	Date and Time	
Created By	Person or Group	
Modified By	Person or Group	
Checked Out To	Person or Group	

SharePoint portal URL:

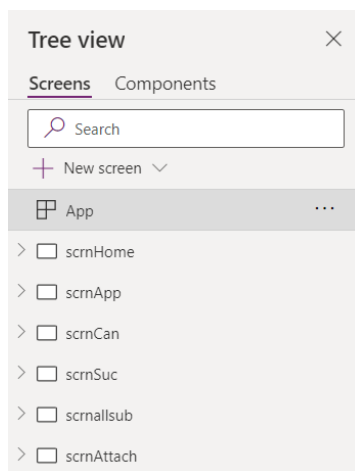
<https://8d8zly.sharepoint.com/:u:/g/ERNm2Www3ttOn83QJDHGOvABv0VC2FeKW9epiqRAoJEqMg?e=34ly0B>

Power App URL modification:

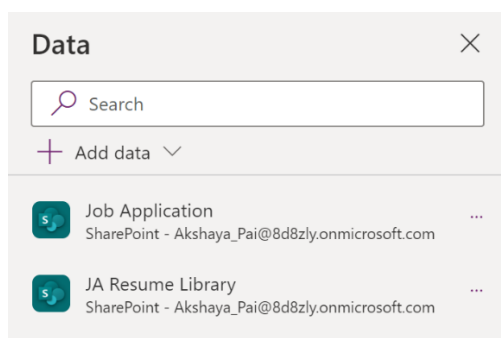
<https://apps.powerapps.com/play/e/default-26b5cb73-2633-4706-91cd-0d1189efba0a/a/c76ce8cb-5d51-4437-92e1-a46930b6f3b7?OpenIn=newTab&hideNavbar=true>

Formulas and Screenshots from Power Apps:

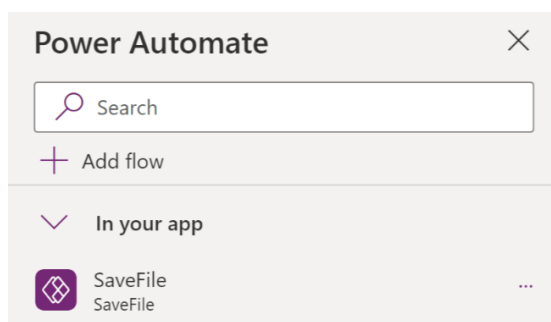
All screens in the app:



Data sources connected:

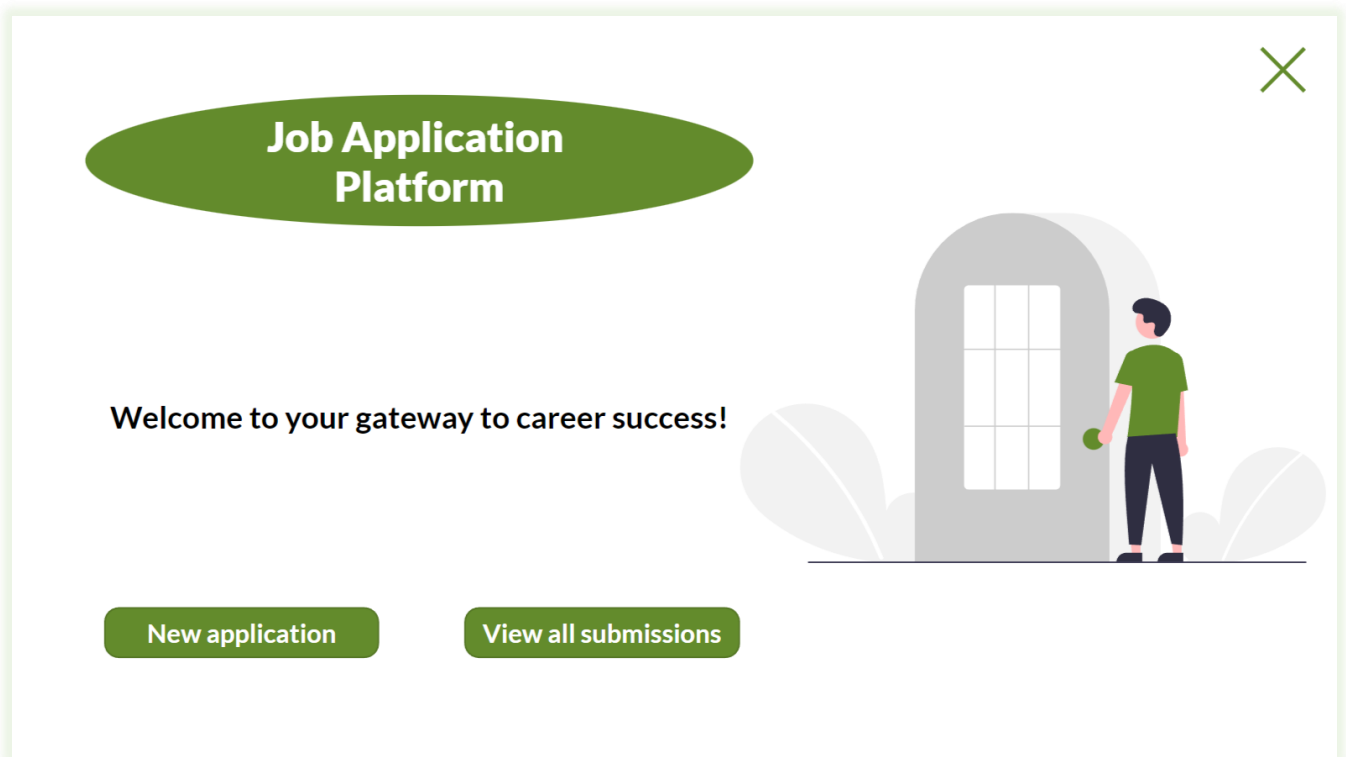


Power Automate workflows connected:



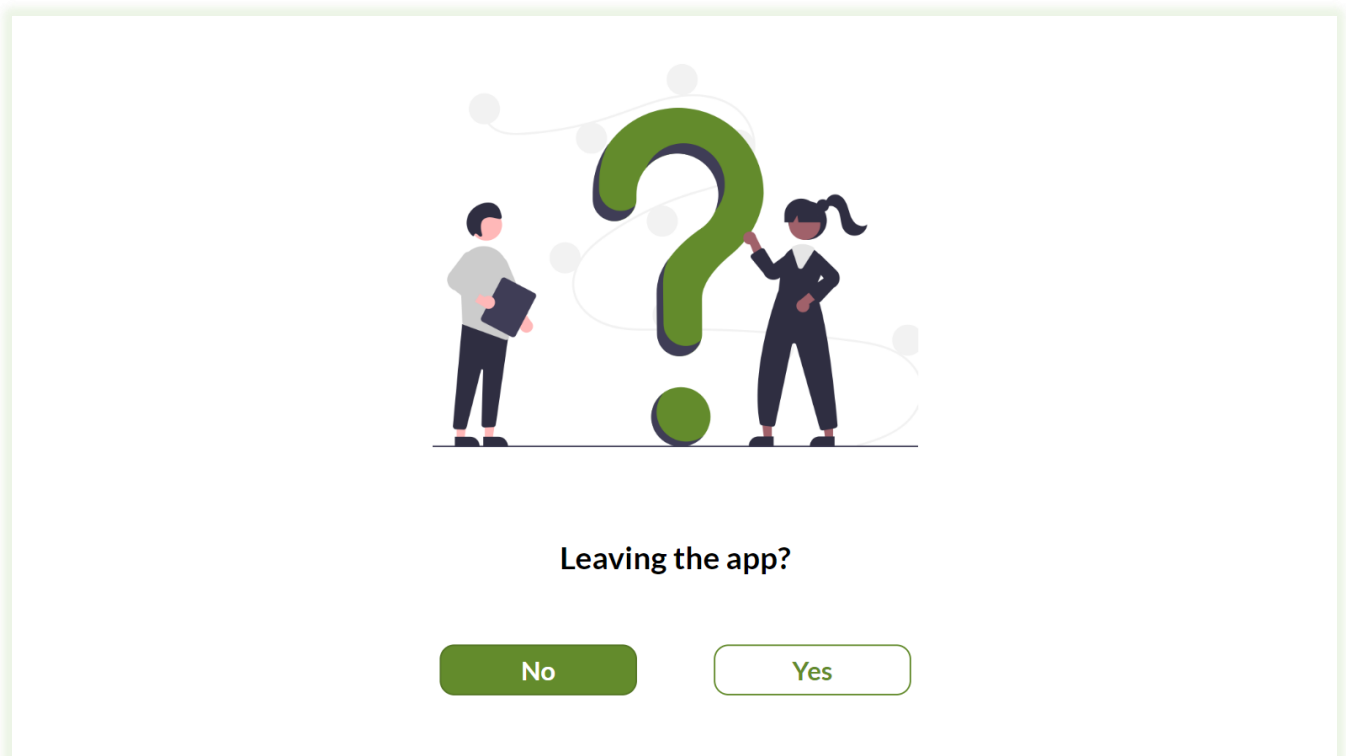
StartScreen property of the app:

scrnHome



OnSelect property of the cross (x) icon:

Navigate(scrnCan)



OnSelect property of 'Yes' button:

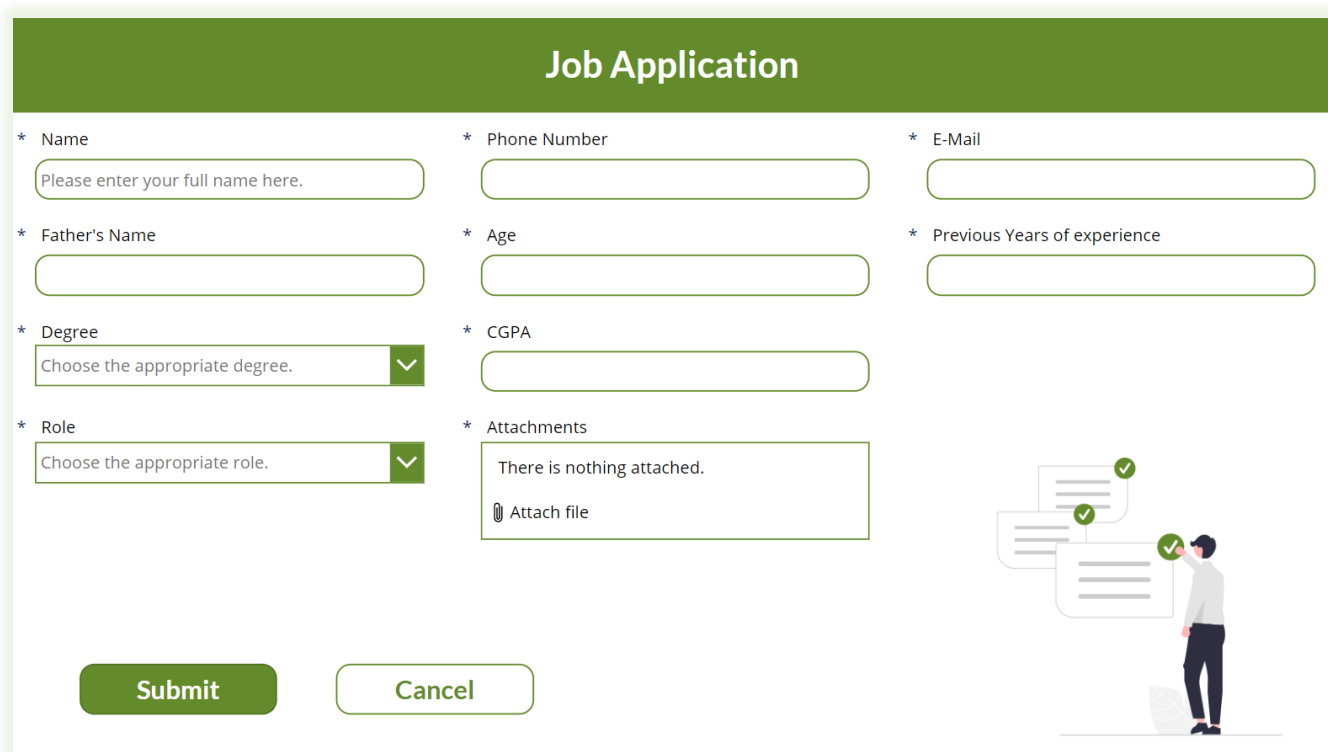
Launch("https://8d8zly.sharepoint.com/SitePages/Job-Application.aspx",{ },LaunchTarget.Replace)

OnSelect property of 'No' button:

Navigate(*scrnHome*)

OnSelect property of 'New application' button in *scrnHome*:

Navigate(*scrnApp*)



The image shows a 'Job Application' form with a green header. The form contains several input fields and buttons. The fields are arranged in a grid-like structure. The 'Name' field has a placeholder text 'Please enter your full name here.' The 'Phone Number' field is empty. The 'E-Mail' field is empty. The 'Father's Name' field is empty. The 'Age' field is empty. The 'Previous Years of experience' field is empty. The 'Degree' field is a dropdown menu with the text 'Choose the appropriate degree.' and a green checkmark icon. The 'Role' field is a dropdown menu with the text 'Choose the appropriate role.' and a green checkmark icon. The 'CGPA' field is empty. The 'Attachments' field has the text 'There is nothing attached.' and a link 'Attach file' with a paperclip icon. At the bottom left, there are two buttons: 'Submit' and 'Cancel'. On the right side, there is an illustration of a person standing next to a stack of papers, with a green checkmark icon above them.

OnSelect property of 'Cancel' button in *scrnApp*:

Navigate(*scrnHome*)

Visible property of 'Previous Company Name' field:

If(Value(*numPrevYear.Text*) > 0, true, false)

Required property of 'Previous Company Name' field:

If(Value(*numPrevYear.Text*) > 0, true, false)

* Father's Name <input type="text"/>	* Age <input type="text"/>	* Previous Years of experience <input type="text" value="5"/>
* Previous Company Name <input type="text"/>	* Degree Choose the appropriate degree. <input type="button" value="v"/>	* CGPA <input type="text"/>

OnSelect property of 'Submit' button:

```
Set(conBytes, First(FileAttachment.Attachments).Value);
```

```
Set(filename, First(FileAttachment.Attachments).Name);
```

```
If(Value(numCGPA.Text) < 5, Notify("You're not eligible as your CGPA is less than 5",  
NotificationType.Error), SubmitForm(Formsub))
```

OnFailure property of the form:

```
Notify("Error : " & Formsub.Error, NotificationType.Error)
```

OnSuccess property of the form:

```
Set(recID, Value(Formsub.LastSubmit.ID));
```

```
Patch('Job Application', Formsub.LastSubmit, {Title: "JA - " & Formsub.LastSubmit.ID, Status:  
"Submitted"});
```

```
SaveFile.Run(
```

```
    recID,
```

```
    {
```

```
        file: {
```

```
            contentBytes: conBytes,
```

```
            name: filename
```

```
        }
```

```
    }
```

```
);
```

```
Notify("Your form has been submitted successfully", NotificationType.Success);
```

```
Navigate(scrnSuc)
```



Yay! Your form has been submitted. A copy of the filled form has been sent to you via E-mail.

Done

OnSelect property of 'Done' button:

```
Launch("https://8d8zly.sharepoint.com/SitePages/Job-Application.aspx",{ },LaunchTarget.Replace)
```

OnSelect property of 'View all submissions' button in scrnHome:

```
Navigate(scrnallsub)
```

Data source for DataTableSub:

DATA TABLE (PREVIEW) (?) >

DataTableSub

Properties Advanced Ideas

Data source Job Application ▼

All Submissions							
Title	Name	Phone Number	E-Mail	Father's Name	Role	Age	Previous Y
JA - 1	fdsd fsd	335636	tuyty	yiggyygiyi	Non-Technical	424	5444
JA - 2	hdfgdfg	5677882452	Akshaya_Pai@8d8zly.onmicrosoft.com	fdsdscdscdscds	Technical	2452252452	5254255
JA - 3	akshaya pai	7483934017	Akshaya_Pai@8d8zly.onmicrosoft.com	nagesh	Technical	19	1
JA - 4	ak	7483934017	Akshaya_Pai@8d8zly.onmicrosoft.com	nagesh	Non-Technical	19	1
JA - 5	Akshaya Pai	7483934017	Akshaya_Pai@8d8zly.onmicrosoft.com	Xyz	Technical	22	2
JA - 6	assddf	798456897546	sdsfdg	sadvbg	Non-Technical	14	2

OnSelect property of back arrow button in scrnallsub:

Navigate(*scrnHome*)

OnSelect property of ‘Attachments’ button:

Navigate(*scrnAttach*)

All Attachments			
parentID	File name with extension	Modified	Modified By
4	undraw_Questions_re_1fy7.png	Monday, March 13, 2023 3:06:51 PM	akshayapai .
4	file_4_undraw_Questions_re_1fy7.png	Monday, March 13, 2023 3:18:55 PM	akshayapai .
5	file_5_undraw_Questions_re_1fy7.png	Tuesday, March 14, 2023 5:06:52 PM	akshayapai .
6	file_6_Reimbursement Application Docu...	Monday, May 1, 2023 1:16:40 PM	akshayapai .

Data source for DataTableAttach:

DATA TABLE (PREVIEW) ?

>

DataTableAttach

Properties

Advanced

Ideas

Data source

JA Resume Library

▼

OnSelect property of back arrow button in scrnAttach:

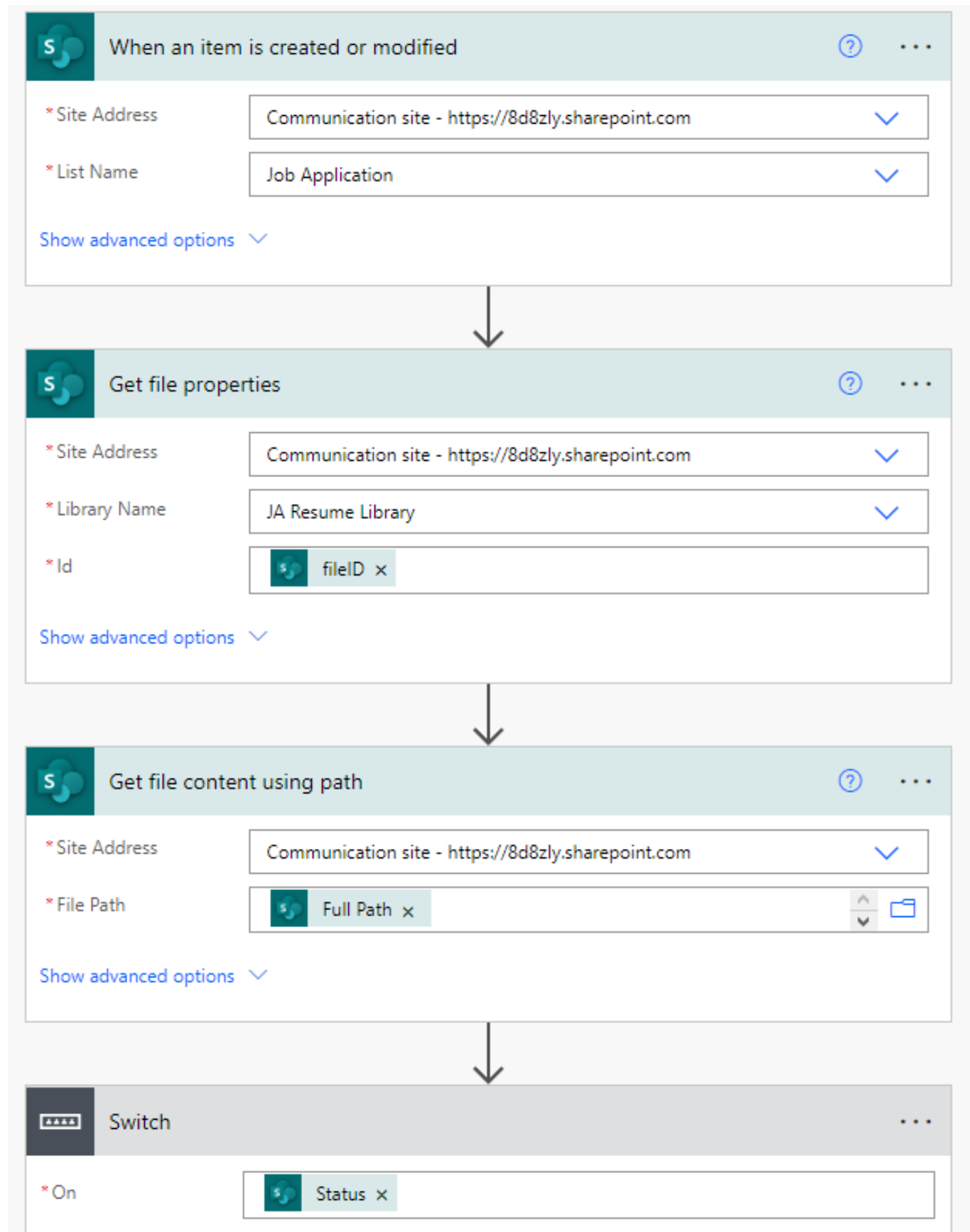
Navigate(*scrnHome*)

OnSelect property of 'Submissions' button:

Navigate(*scrnallsub*)




Screenshots from Power Automate:

E-mail notification flow:





* Equals

Submitted

 Send an email (V2)  











* To



 E-Mail 

* Subject



Details of your Job Application



* Body



Font  12  **B** *I* U        



Dear  Name ,



Your Job Application form has been submitted successfully. Here are the details of your application:



Name:  Name 



Phone Number:  Phone Number 



E-Mail:  E-Mail 



Father's Name:  Father's Name 



Age:  Age 

Previous Years of experience:  Previous Years of experience 

Previous Company Name:  Previous Company Name 

Degree:  Degree Value 

CGPA:  CGPA 

Role:  Role Value 

The certificate file has been attached in the E-Mail.

From (Send as)

Email address to send mail from (requires "Send as" or "Send on behalf of")



CC


Specify email addresses separated by semicolons like someone@cont

BCC



Specify email addresses separated by semicolons like someone@cont


Attachments Name - 1

 File name with ... 




Attachments Content - 1

 Body 

 Add new item


Sensitivity


Sensitivity 

Reply To

The email addresses to use when replying

Importance

Normal 

[Hide advanced options](#) 

Demo for e-mail notification:



akshayapai .

To: ○ akshayapai .



Dear Akshaya Pai,

Your Job Application form has been submitted successfully. Here are the details of your application:

Name: Akshaya Pai

Phone Number:7483934017

E-Mail:Akshaya_Pai@8d8zly.onmicrosoft.com

Father's Name:Xyz

Age:22

Previous Years of experience:2

Previous Company Name:ABC

Degree:B.E

CGPA:6

Role:Technical

The certificate file has been attached in the E-Mail.

← Reply

→ Forward


Flow for saving attachment to the document library:

PowerApps (V2)

parentID Please enter a number

File Content Please select file or image

+ Add an input

 Create file ? ...

* Site Address

Communication site - https://8d8zly.sharepoint.com ▼

* Folder Path

/JA Resume Library 📁


* File Name

fx concat(...) × 🔗 file.name ×

* File Content

🔗 File Content ×



 Update file properties ? ...

* Site Address

Communication site - https://8d8zly.sharepoint.com ▼

* Library Name

JA Resume Library ▼

* Id

📁 ItemId ×

Title

parentID

🔗 parentID ×

Description


Image Tags Value - 1

🔗 ▼ 🔗



+ Add new item









[Show advanced options](#) ▼







Update item





* Site Address	Communication site - https://8d8zly.sharepoint.com 
* List Name	Job Application 
* Id	 parentID 
Title	
Name	
Phone Number	
E-Mail	
Father's Name	
Role Value	
Age	
Previous Years of experience	
Previous Company Name	
Degree Value	
CGPA	
Status	
fileID	 ItemId 


Show advanced options 





Respond to a PowerApp or flow



 Add an output

Sources for images used in the Power App

- <https://undraw.co/illustrations>
- <https://storyset.com>