

Credit Card Transaction Report

Revenue

55M

Transaction Amount

45M

Transaction Count

656K

Total Interest

8M

Card_Category	Sum of Revenue	Sum of Total_Trans_Amt	Sum of Interest_Earned
---------------	----------------	------------------------	------------------------

Blue	46139398	36957875	6495888
------	----------	----------	---------

Silver	5586332	4586746	812081
--------	---------	---------	--------

Gold	2454072	2024078	373784
------	---------	---------	--------

Platinum	1135608	953314	161629
----------	---------	--------	--------

Total	55315410	44522013	7843382
-------	----------	----------	---------

Q4

Q3

Q2

Q1

Week_Start_Date

All

F

M

Silver

Blue

Gold

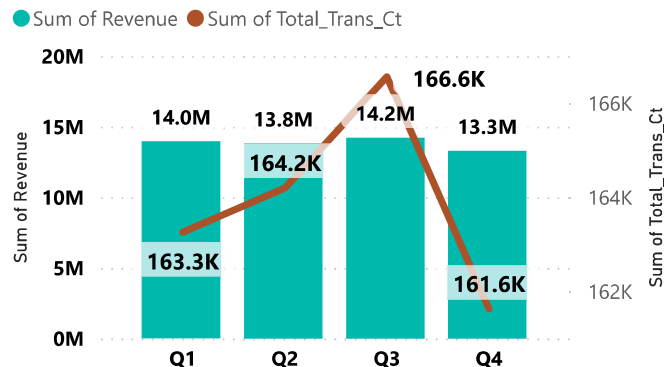
Platinum

Med

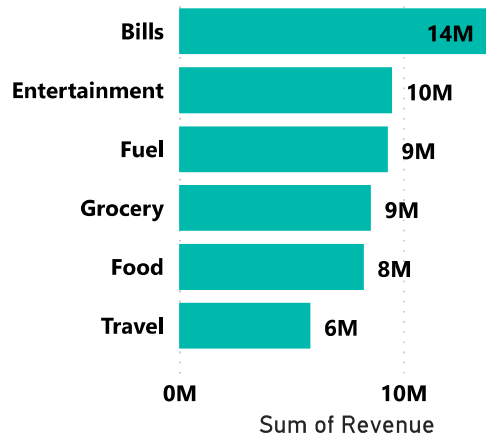
Low

High

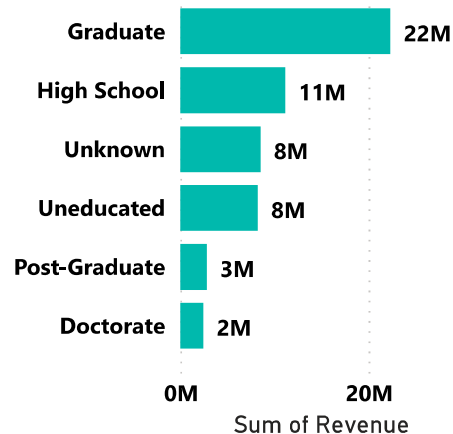
QTR Revenue and Total Transaction Count



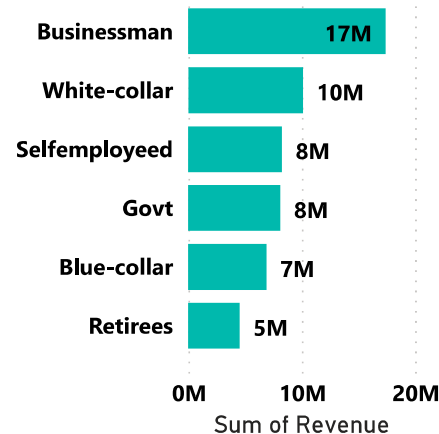
Revenue by Expenditure Type



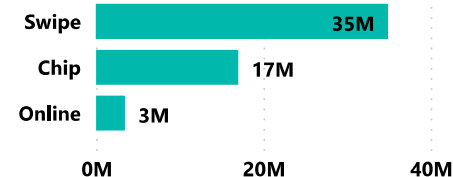
Revenue by Expenditure Type



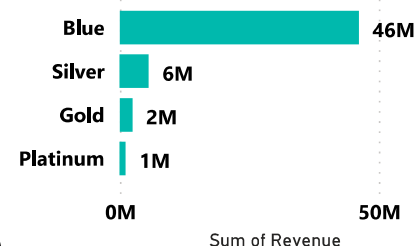
Revenue by Customers Job



Revenue by Use Chip



Revenue by Card



Credit Card Customer Report



Week_Start_Date
All


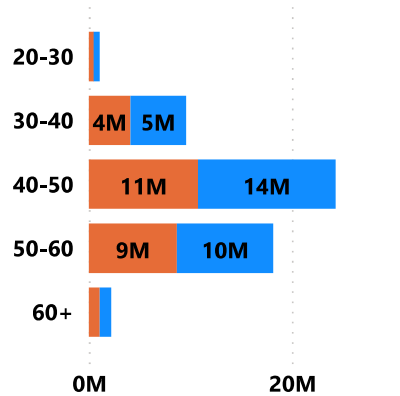
Revenue
55M

Transaction Amount
45M

Income
576M

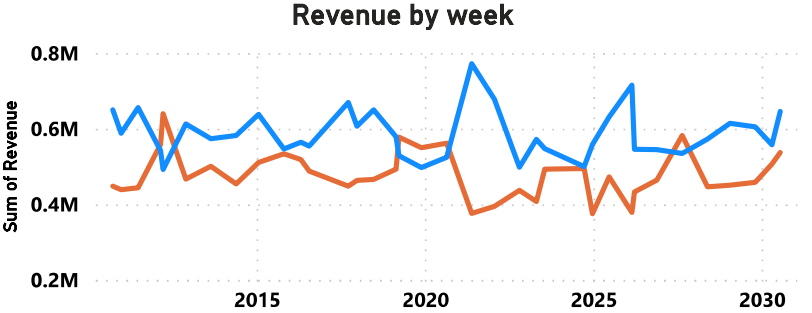
CSS
3.19

Revenue by Age Group



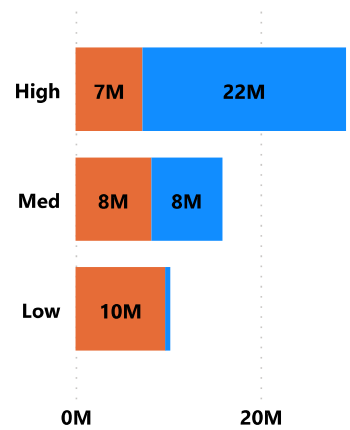
Silver Blue Gold Platinum

Swipe Online Chip

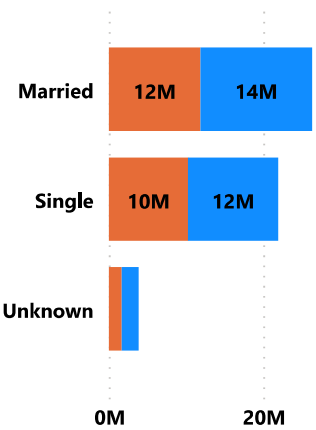


Customer_Job	Sum of Revenue	Sum of Interest_Earned	Sum of Income
Businessman	17387832	2539390	186959919
White-collar	10114656	1441074	103930055
Govt	8111701	1160016	88773989
Selfemployeed	8261758	1119742	75313288
Total	55315410	7843382	575914439

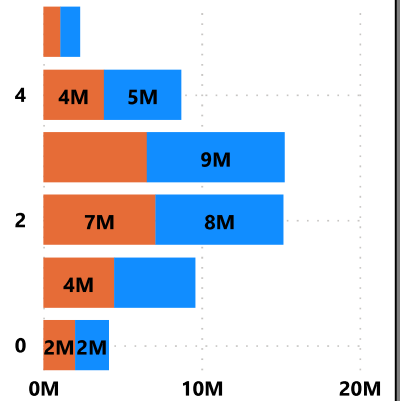
Revenue by Income Group



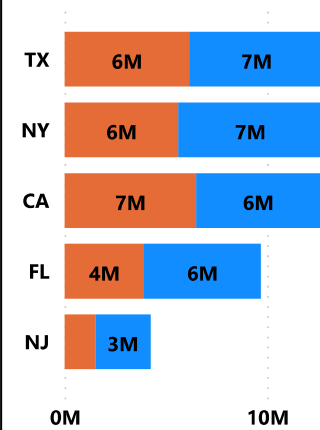
Revenue by Top 5 States



Revenue by Dependent Count



Revenue by Top 5 States



Revenue by Education Level

