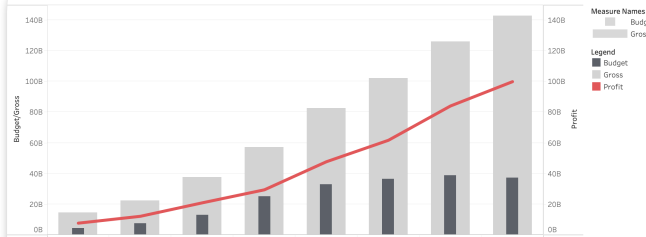
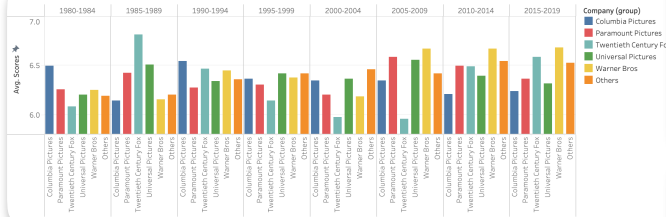


Financial Performance of Movie Industry



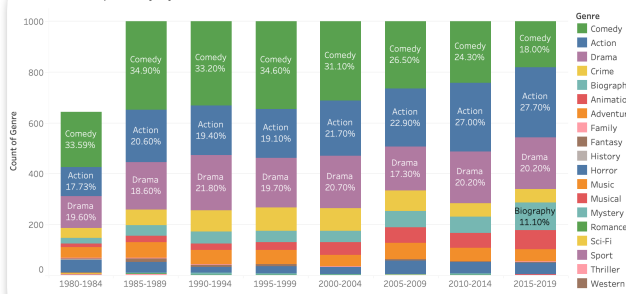
The trends of Budget, Gross, Profit and Profit for Year (group). Color shows details about Budget, Gross and Profit. For game Measure Values. Size shows details about

Performance of Top 5 Companies



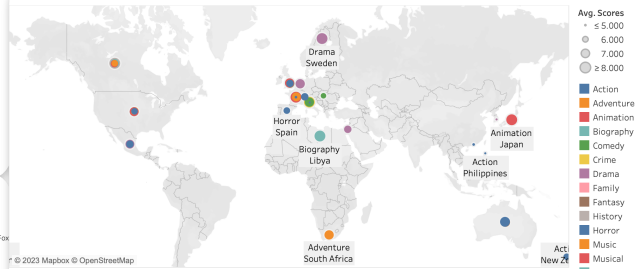
Genre of Movie for each Year (group). Color shows details about Genre. The marks are labeled by Genre and % of Total Count of Genre. The view is filtered on Year (group), which keeps multiple members.

Production Popularity by Genres



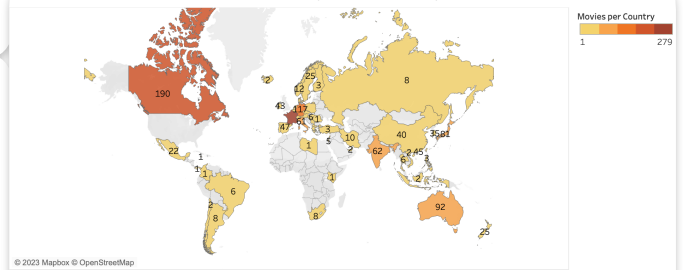
Count of Genre for each Year (group). Color shows details about Genre. The marks are labeled by Genre and % of Total Count of Genre. The view is filtered on Year (group), which keeps multiple members.

Popularity of Genre by Time for Countries



Map based on Longitude (generated) and Latitude (generated). Color shows details about Genre. Size shows average of Scores. The marks are labeled by Genre and Country. The view is filtered on Year (group), Genre, Latitude (generated) and Longitude (generated). The Year (group) filter has multiple members selected. The Genre filter keeps 19 of 19 members. The Latitude (generated) filter keeps non-Null values only. The Longitude (generated) filter keeps non-Null values only.

Emerging Countries in Movie Production Field(Except US and UK)



Map based on Longitude (generated) and Latitude (generated). Color shows Movies per Country. The marks are labeled by Movies per Country. Details are shown for Country. The view is filtered on Movies per Country, Latitude (generated) and Longitude (generated). The Movies per Country filter includes values less than or equal to 500. The Latitude (generated) filter keeps non-Null values only. The Longitude (generated) filter keeps non-Null values only.