

# Banking application

## 1. Login Panel

The screenshot shows a web browser window with the address bar displaying 'localhost:4200/login'. The page has a dark blue header with the text 'Banking Application'. The main content area is light gray and contains a white login form. The form has a title 'Login' and two input fields: 'Email\*' with the value 'Akshay@example.com' and 'Password\*' with masked characters '\*\*\*\*\*'. Below the inputs is a dark blue 'Login' button. At the bottom of the form is a link that says 'Don't have an account? Register'. The footer of the page is dark blue and contains the text 'Built by Akshay Reddy'.

Banking Application

Login

Email\*  
Akshay@example.com

Password\*  
\*\*\*\*\*

Login

[Don't have an account? Register](#)

Built by Akshay Reddy

## 2. Register panel

The screenshot shows a web browser window with the address bar displaying 'localhost:4200/register'. The page has a dark blue header with the text 'Banking Application'. The main content area is light gray and contains a white register form. The form has a title 'Register' and three input fields: 'Name\*', 'Email\*' with the value 'Akshay@example.com', and 'Password\*' with masked characters '\*\*\*\*\*'. Below the inputs is a dark blue 'Register' button. At the bottom of the form is a link that says 'Already have an account? Login'. The footer of the page is dark blue and contains the text 'Built by Akshay Reddy'.

Banking Application

Register

Name\*

Email\*  
Akshay@example.com

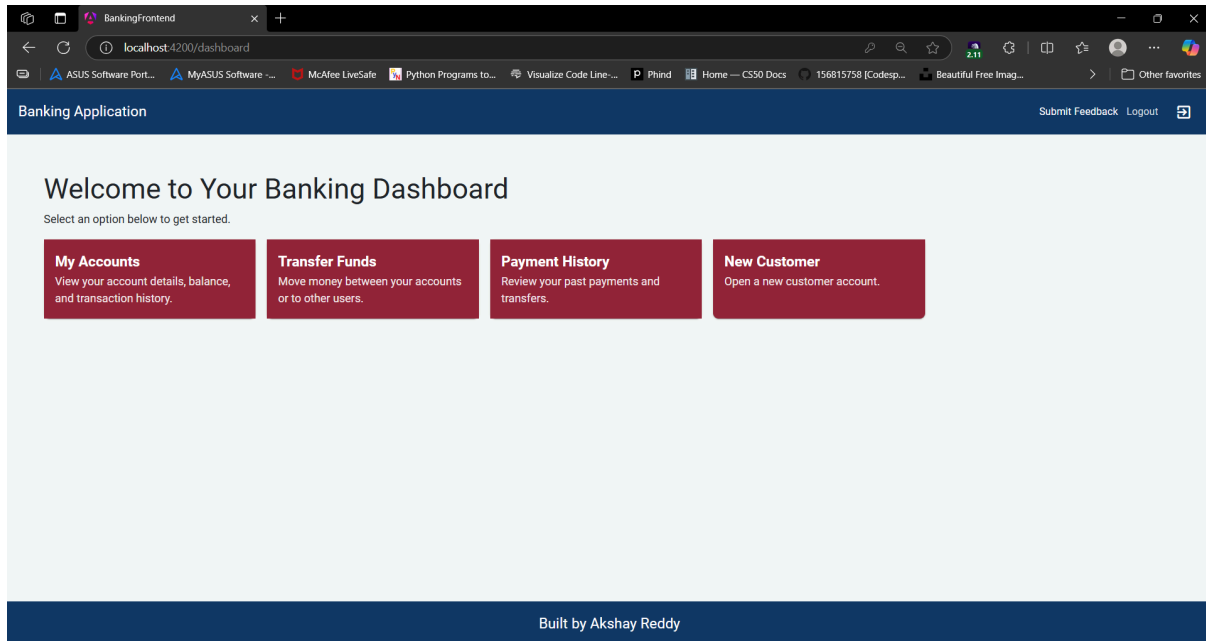
Password\*  
\*\*\*\*\*

Register

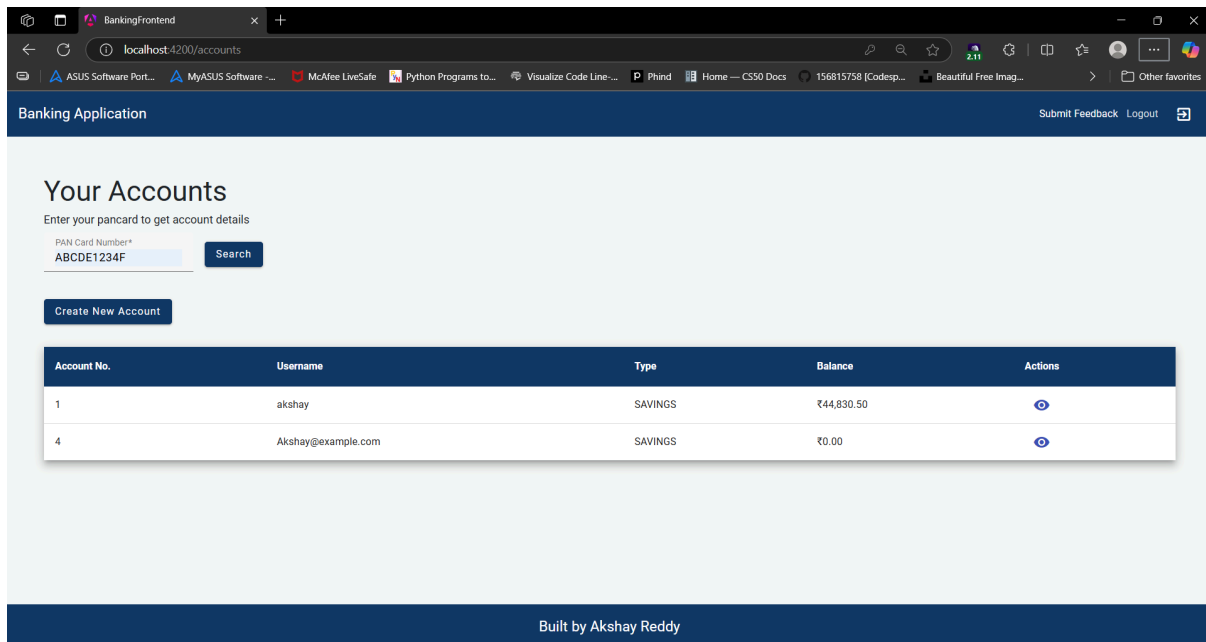
[Already have an account? Login](#)

Built by Akshay Reddy

## 3. User Dashboard



## 4. Find Accounts using Pancard



## 5. Account Details

The screenshot shows a web browser window with the URL `localhost:4200/accounts/1`. The page title is "Banking Application". The main content area displays the "Account Details" for account #1. The details include: Username: akshay, PAN: ABCDE1234F, Type: SAVINGS, and Balance: ₹44,830.50. Below the details is a "Transactions" section with a text input field labeled "Amount\*" and two buttons: "Deposit" and "Withdraw". At the bottom of the transactions section are links for "View History" and "Back to List". The footer of the page says "Built by Akshay Reddy".

BankingFrontend

localhost:4200/accounts/1

Banking Application

Submit Feedback Logout

Account Details

#1

Username: akshay

PAN: ABCDE1234F

Type: SAVINGS

Balance: ₹44,830.50

Transactions

Amount\*

Deposit Withdraw

View History Back to List

Built by Akshay Reddy

## 6. Create account

The screenshot shows a web browser window with the URL `localhost:4200/accounts/create`. The page title is "Banking Application". The main content area displays the "Create Account" form. The form has four input fields: "PAN Card Number\*", "Username\*" (with the value "admin@test.com"), "Password\*" (with masked characters "\*\*\*\*\*"), and "Account Type\*" (a dropdown menu). At the bottom of the form are two buttons: "Create" and "Cancel". The footer of the page says "Built by Akshay Reddy".

BankingFrontend

localhost:4200/accounts/create

Banking Application

Submit Feedback Logout

Create Account

PAN Card Number\*

Username\*

admin@test.com

Password\*

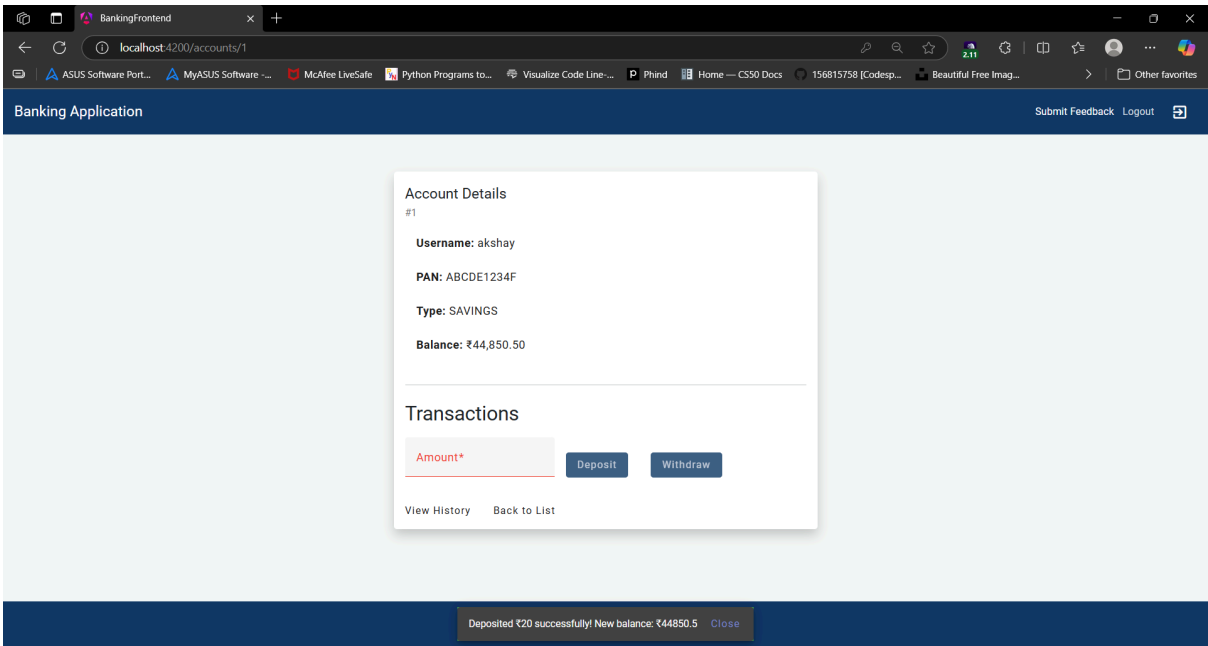
\*\*\*\*\*

Account Type\*

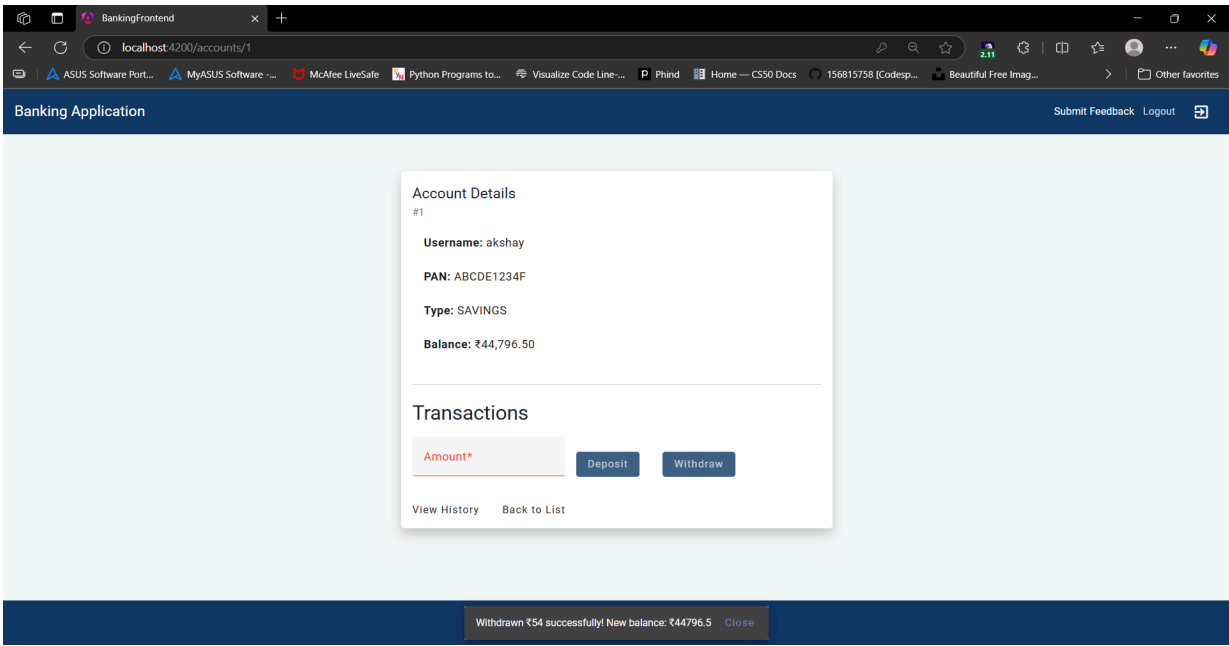
Create Cancel

Built by Akshay Reddy

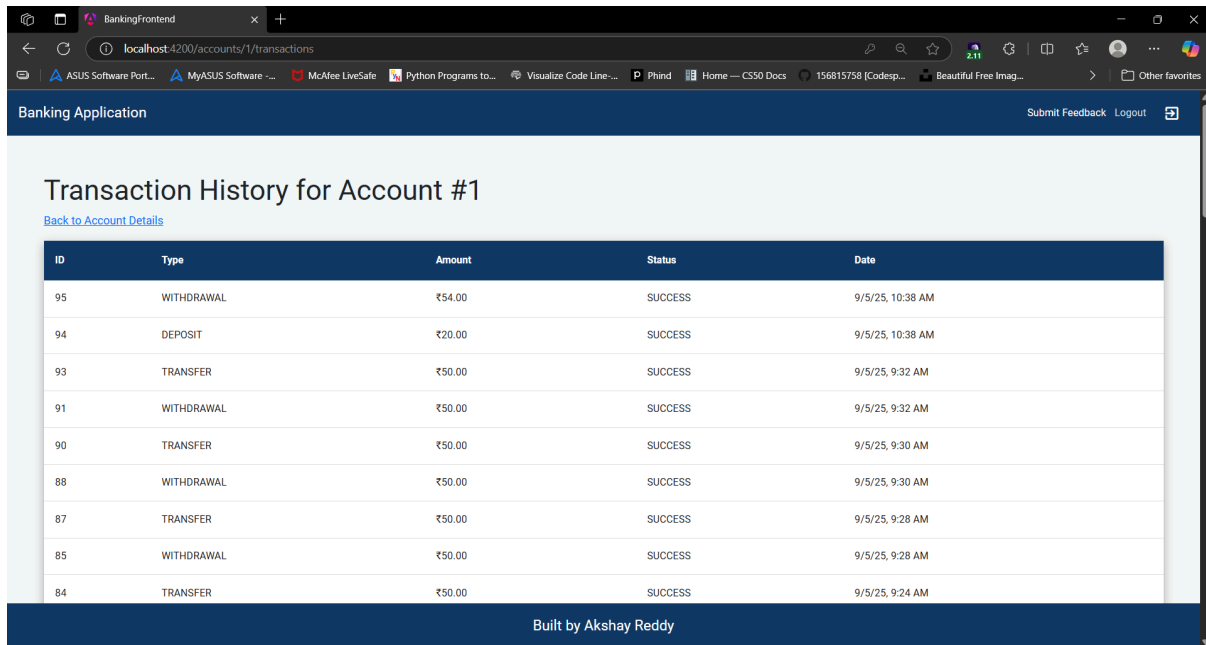
# 7.Deposit Money



# 8.Withdraw Money

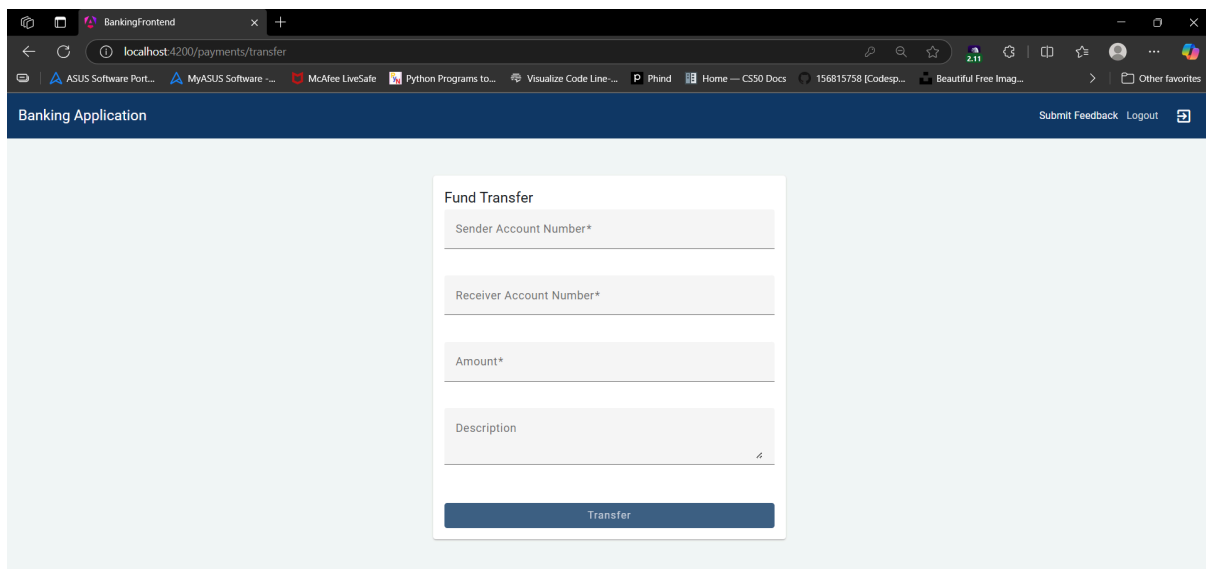


## 9.Transaction History for Account



ID	Type	Amount	Status	Date
95	WITHDRAWAL	₹54.00	SUCCESS	9/5/25, 10:38 AM
94	DEPOSIT	₹20.00	SUCCESS	9/5/25, 10:38 AM
93	TRANSFER	₹50.00	SUCCESS	9/5/25, 9:32 AM
91	WITHDRAWAL	₹50.00	SUCCESS	9/5/25, 9:32 AM
90	TRANSFER	₹50.00	SUCCESS	9/5/25, 9:30 AM
88	WITHDRAWAL	₹50.00	SUCCESS	9/5/25, 9:30 AM
87	TRANSFER	₹50.00	SUCCESS	9/5/25, 9:28 AM
85	WITHDRAWAL	₹50.00	SUCCESS	9/5/25, 9:28 AM
84	TRANSFER	₹50.00	SUCCESS	9/5/25, 9:24 AM

## 10.Fund Transfer



### Fund Transfer

Sender Account Number\*

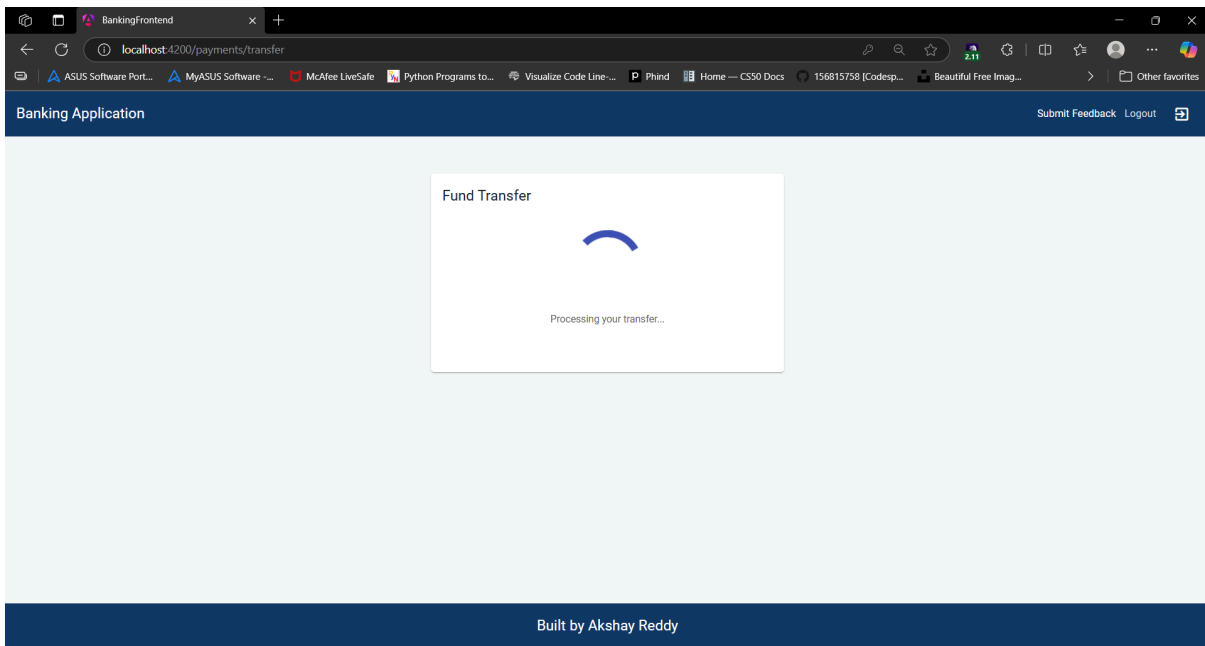
Receiver Account Number\*

Amount\*

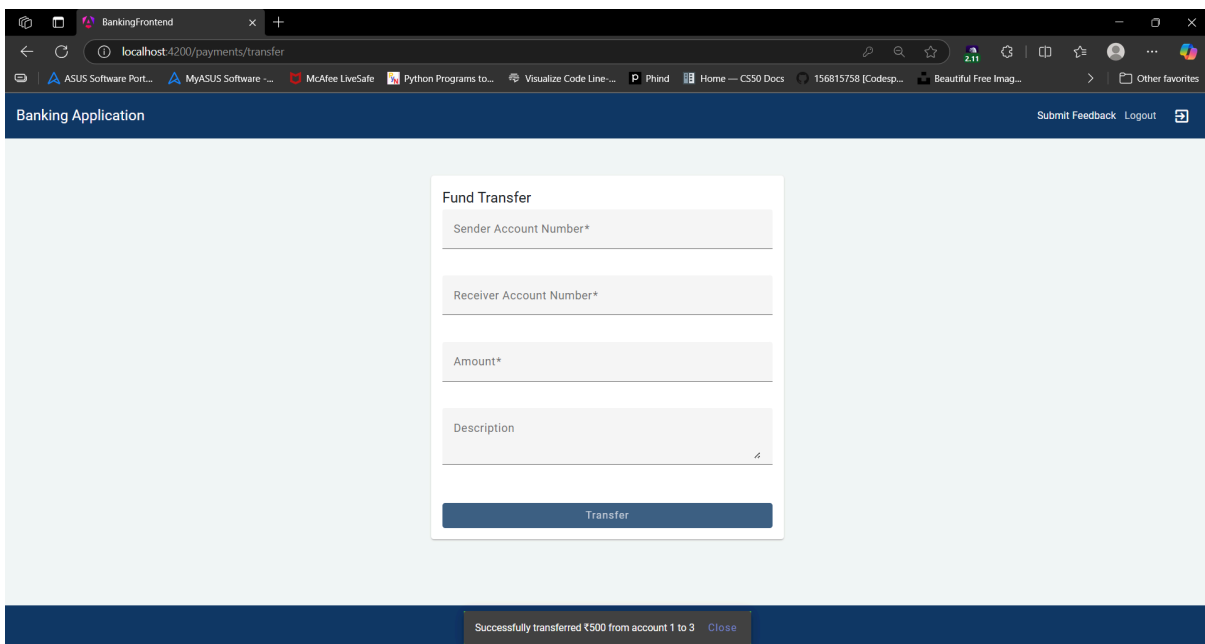
Description

Transfer

# 11.Transfer Loading



# 12. Fund Transfer Success



## 13. Fund Transfers Across Accounts

The screenshot shows a web browser window with the URL `localhost:4200/payments/history`. The page is titled "Payment History" and includes a search bar with the text "Enter your account number for cross account payments". The search bar contains the value "1" and a "Search History" button. Below the search bar is a table with the following data:

ID	From	To	Amount	Status	Date
21	1	3	₹500.00	SUCCESS	9/5/25, 10:40 AM
20	1	2	₹50.00	SUCCESS	9/5/25, 9:32 AM
19	1	2	₹50.00	SUCCESS	9/5/25, 9:30 AM
18	1	2	₹50.00	SUCCESS	9/5/25, 9:28 AM
17	1	2	₹50.00	SUCCESS	9/5/25, 9:24 AM
16	1	2	₹50.00	SUCCESS	9/5/25, 9:23 AM
15	1	2	₹50.00	SUCCESS	9/5/25, 9:23 AM

At the bottom of the page, it says "Built by Akshay Reddy".

## 14. Create customer

The screenshot shows a web browser window with the URL `localhost:4200/customers/create`. A modal dialog box is open, displaying the following information:

**localhost-4200 says**  
Customer created successfully!

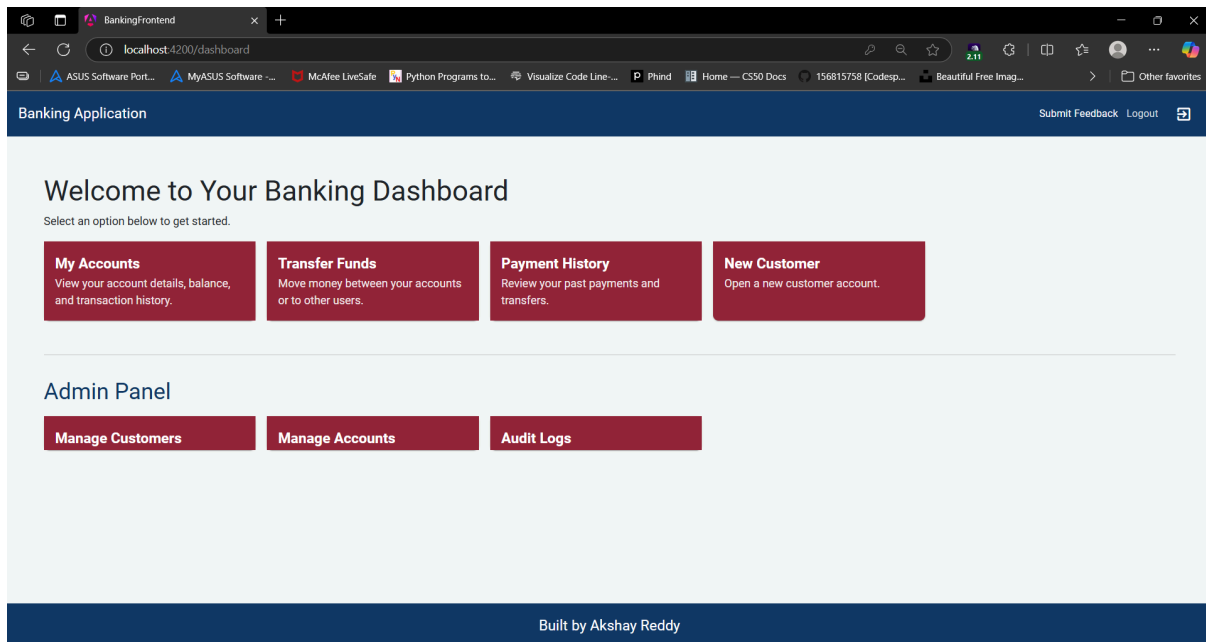
OK

The background form contains the following fields:

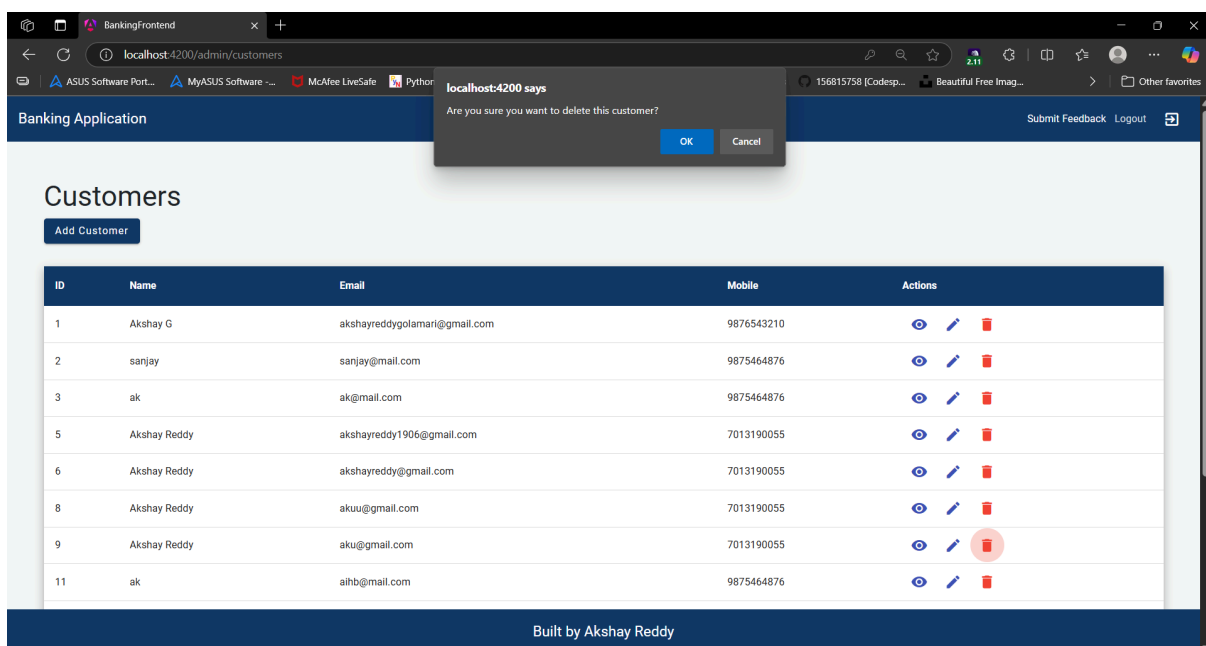
- Name: Aks
- Email: ahgcttv@gmail.com
- Mobile Number: 7013190055
- Address: Hyderabad
- Age: 23
- Gender: Male
- PAN Card Number: DKJPS8989F
- Radhaar Card Number: 546158478965

At the bottom of the form, there are "Create" and "Cancel" buttons. At the bottom of the page, it says "Built by Akshay Reddy".

## 15. Admin Dashboard

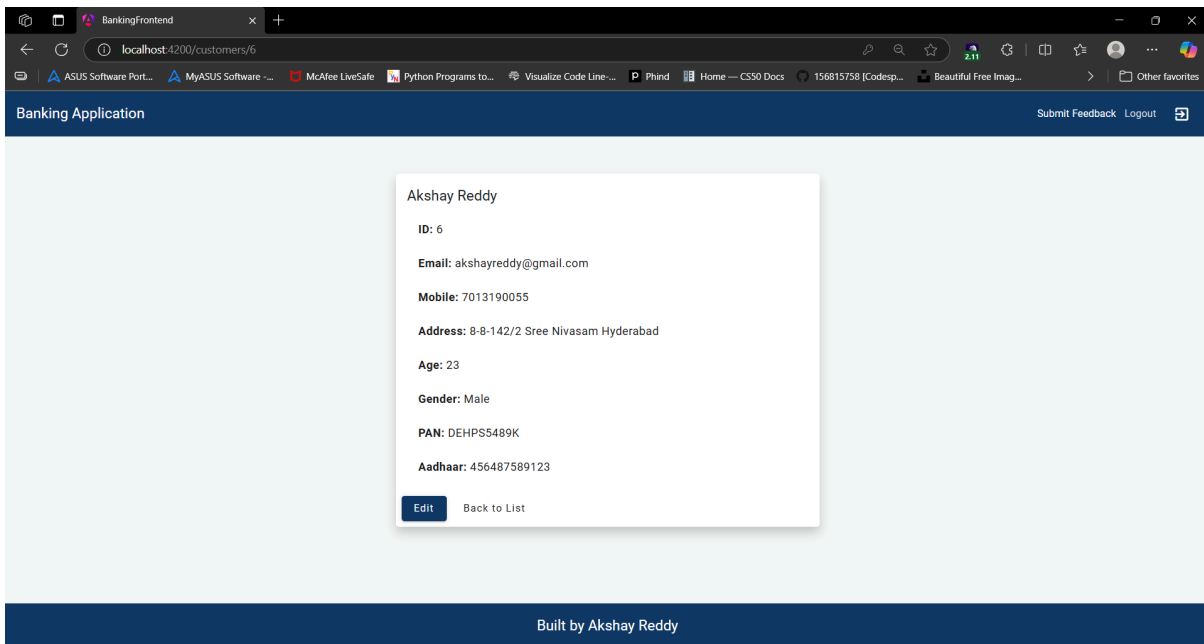


## 16. Delete Customer

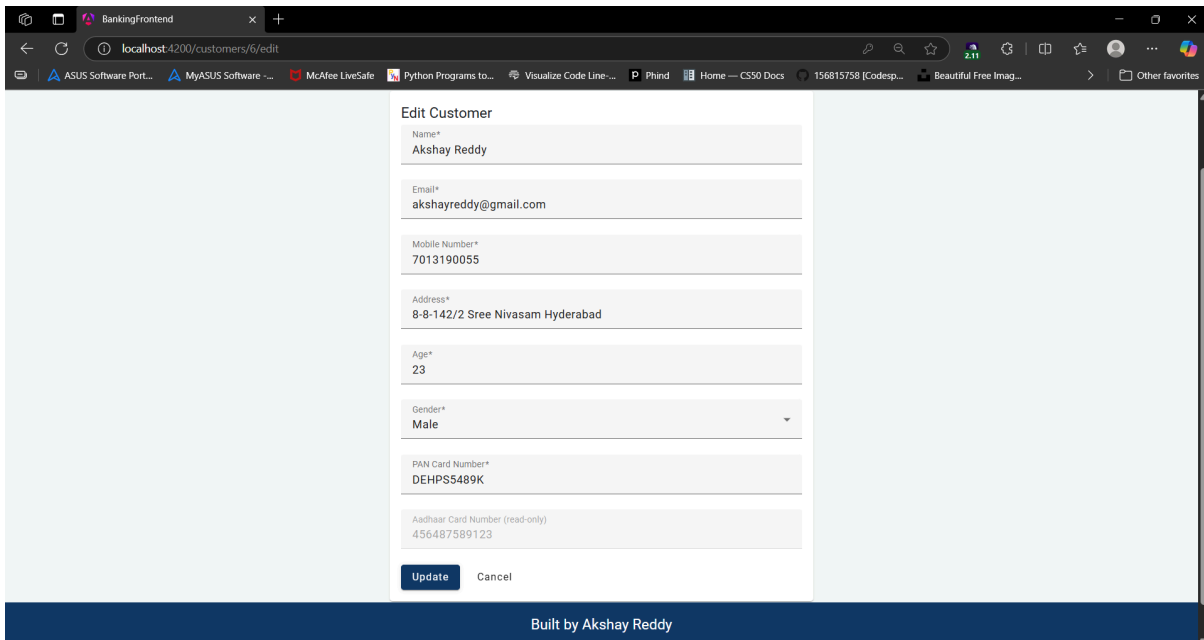




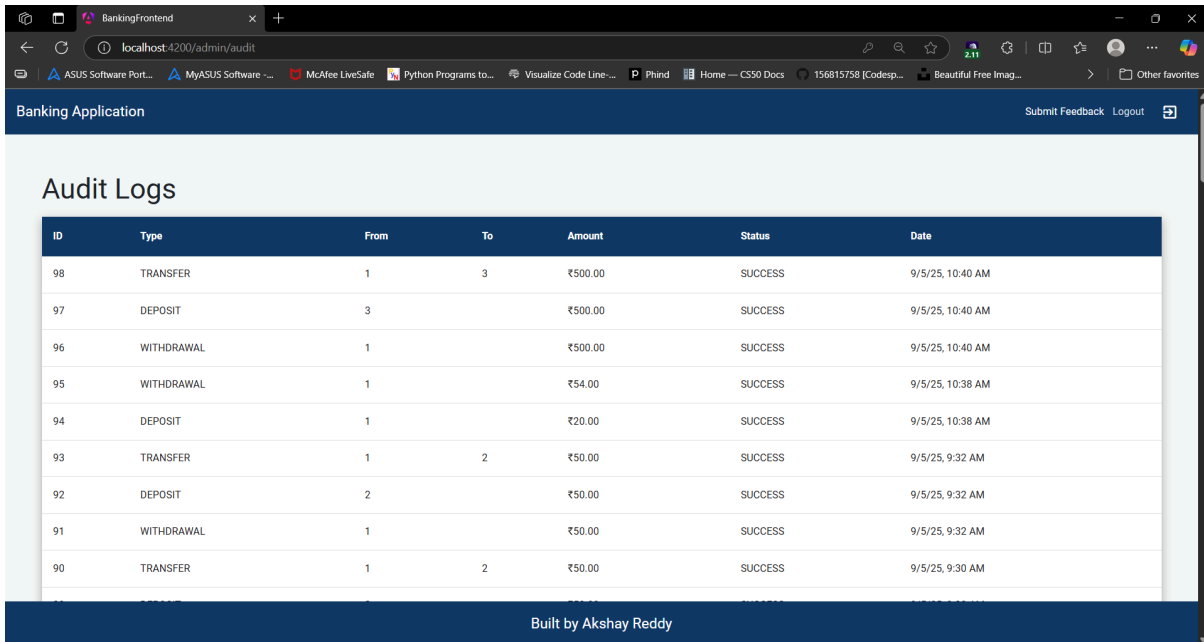
## 17. Customer Details



## 18. Edit Customer



# 19. All Audit Logs



Banking Application

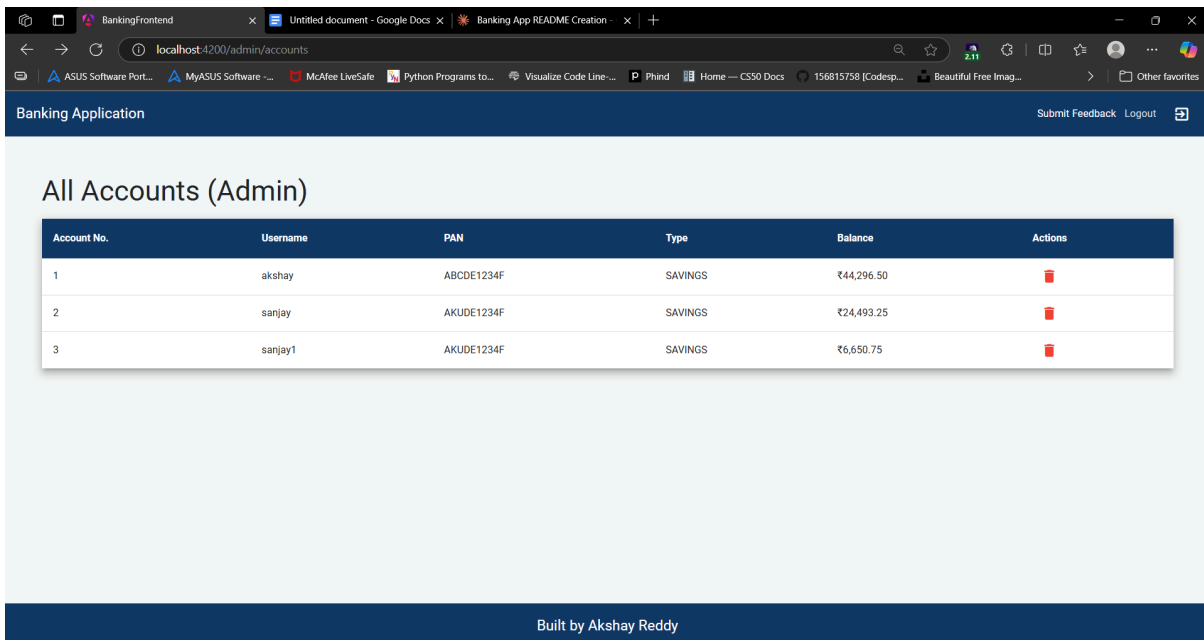
Submit Feedback Logout

### Audit Logs

ID	Type	From	To	Amount	Status	Date
98	TRANSFER	1	3	₹500.00	SUCCESS	9/5/25, 10:40 AM
97	DEPOSIT	3		₹500.00	SUCCESS	9/5/25, 10:40 AM
96	WITHDRAWAL	1		₹500.00	SUCCESS	9/5/25, 10:40 AM
95	WITHDRAWAL	1		₹54.00	SUCCESS	9/5/25, 10:38 AM
94	DEPOSIT	1		₹20.00	SUCCESS	9/5/25, 10:38 AM
93	TRANSFER	1	2	₹50.00	SUCCESS	9/5/25, 9:32 AM
92	DEPOSIT	2		₹50.00	SUCCESS	9/5/25, 9:32 AM
91	WITHDRAWAL	1		₹50.00	SUCCESS	9/5/25, 9:32 AM
90	TRANSFER	1	2	₹50.00	SUCCESS	9/5/25, 9:30 AM

Built by Akshay Reddy




# 20. All Accounts



Banking Application

Submit Feedback Logout

### All Accounts (Admin)

Account No.	Username	PAN	Type	Balance	Actions
1	akshay	ABCDE1234F	SAVINGS	₹44,296.50	
2	sanjay	AKUDE1234F	SAVINGS	₹24,493.25	
3	sanjay1	AKUDE1234F	SAVINGS	₹6,650.75	

Built by Akshay Reddy

## 21. Feedback Form

The screenshot shows a web browser window with the address bar displaying 'localhost:4200/feedback'. The page title is 'Banking Application'. The main content area features a 'Submit Feedback' form with the following elements:

- Submit Feedback** (Section Header)
- We would love to hear from you!** (Text)
- Your Name\*** (Text input field)
- Your Email\*** (Text input field)
- Your Feedback\*** (Text area)
- Submit** (Button)

The footer of the page states 'Built by Akshay Reddy'.