

HR Analytics - Project By - Akshay Sawant

DASHBOARD

DECOMPOSITION

Q&A

HR Analytics Dashboard

Department

Human Resources

Research & Development

Sales

Employee Count

961

Sum of Attrition Count

133

Average Age

37.04

Average Salary

6.28K

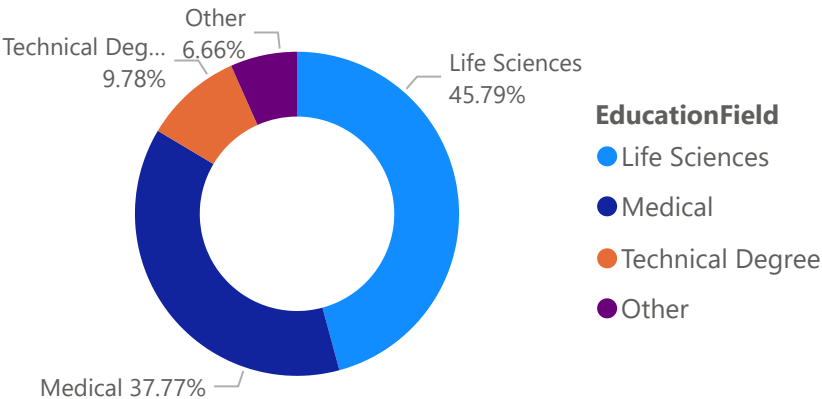
Average Years

7

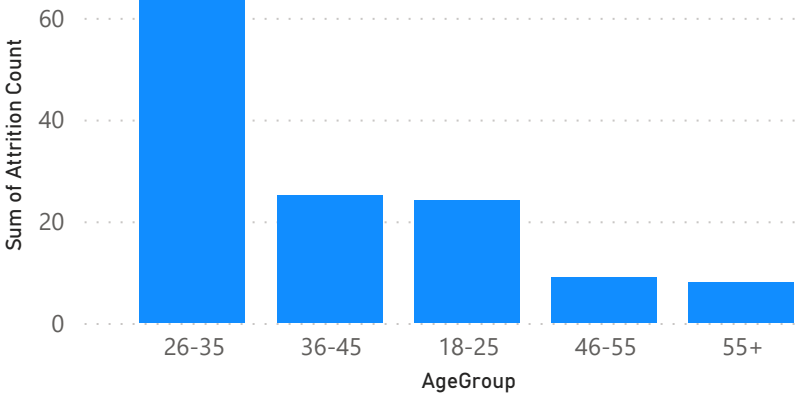
Attrition Rate

13.84%

Attrition By Education

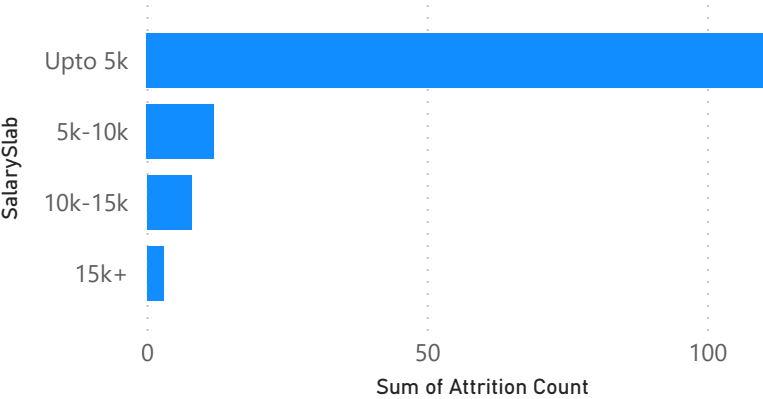


Attrition By Age Group

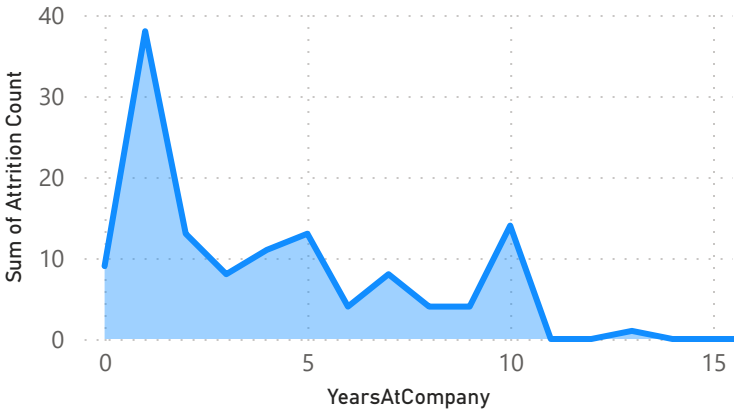


JobRole	1	2	3	4	Total
Healthcare Representative	2	2	1	4	9
Laboratory Technician	20	8	21	13	62
Manager	1	1	1	0	3
Manufacturing Director	2	2	4	2	10
Research Director	0	1	1	0	2
Research Scientist	13	10	15	9	47
Total	38	24	43	28	133

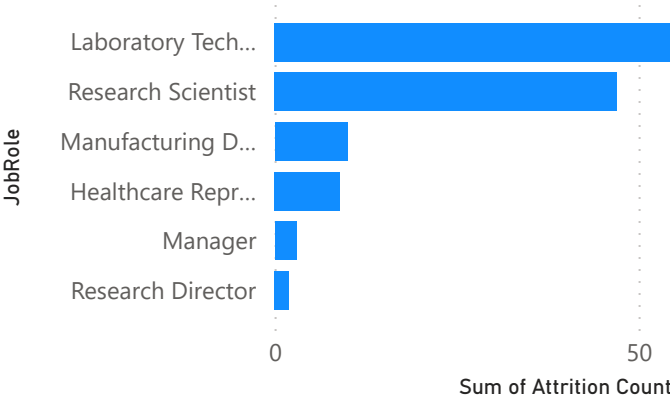
Attrition By Salary Slab



Attrition by YearsAtCompany



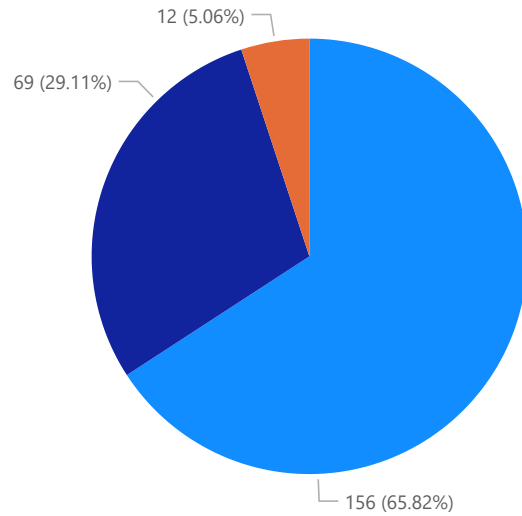
Attrition by JobRole



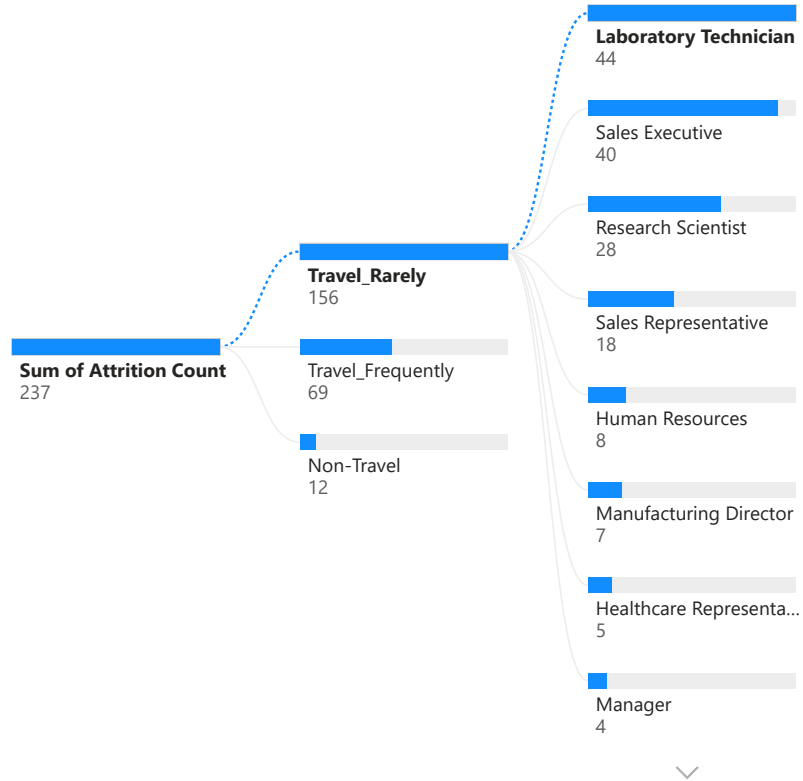
HR Analytic By Travel

Sum of Attrition Count by BusinessTravel

BusinessTravel x
JobRole x
Travel_Rarely



BusinessTravel
● Travel_Rarely
● Travel_Frequently
● Non-Travel



HR Analytics Q&A

Top 5 Job Role By Attrition Rate

🔗 ⚙️

Showing results for *Top 5 job role of HR analytics by attrition rate of those HR analytics*

