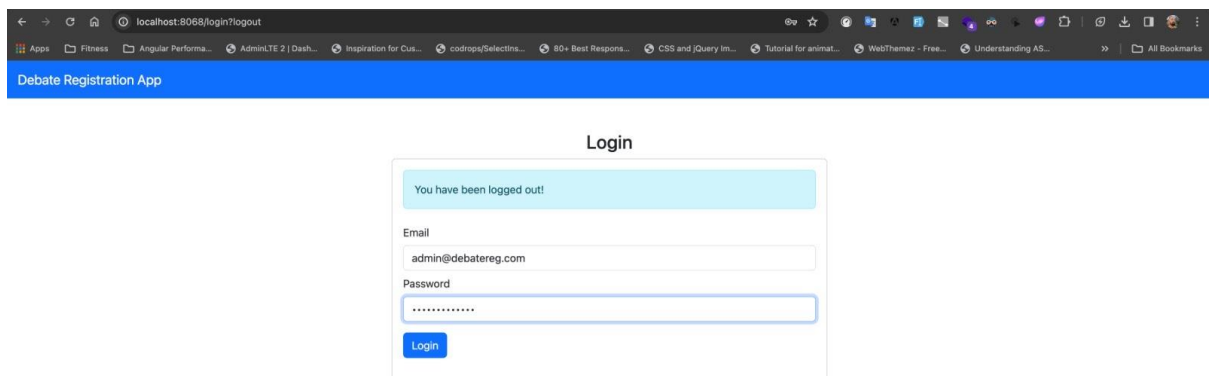


# Screenshots of Akthar\_BED\_Lab6

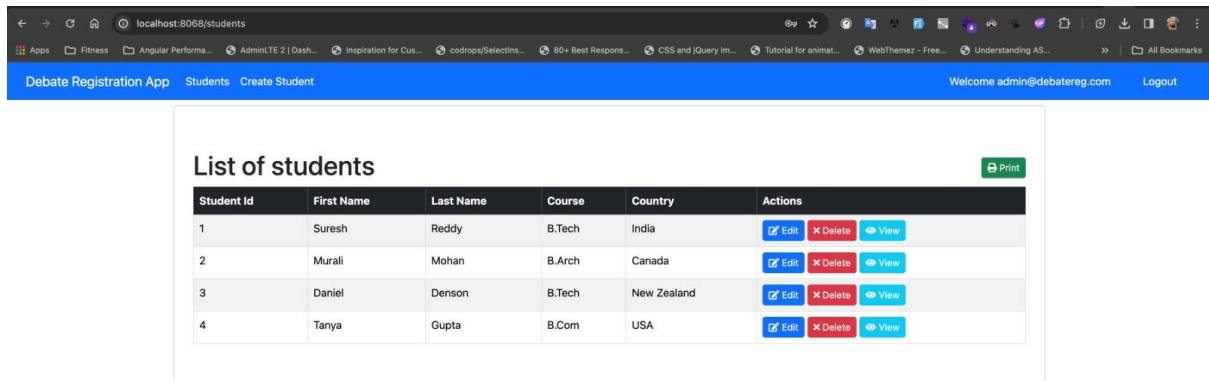
## 1) Admin Login Page



The screenshot shows a web browser window with the address bar displaying 'localhost:8068/login?logout'. The browser's bookmark bar is visible with various links. Below the browser window, a blue header bar reads 'Debate Registration App'. The main content area is titled 'Login' and contains a form with the following elements:

- A light blue message box: 'You have been logged out!'
- An 'Email' label above a text input field containing 'admin@debatereg.com'.
- A 'Password' label above a password input field filled with dots.
- A blue 'Login' button at the bottom of the form.

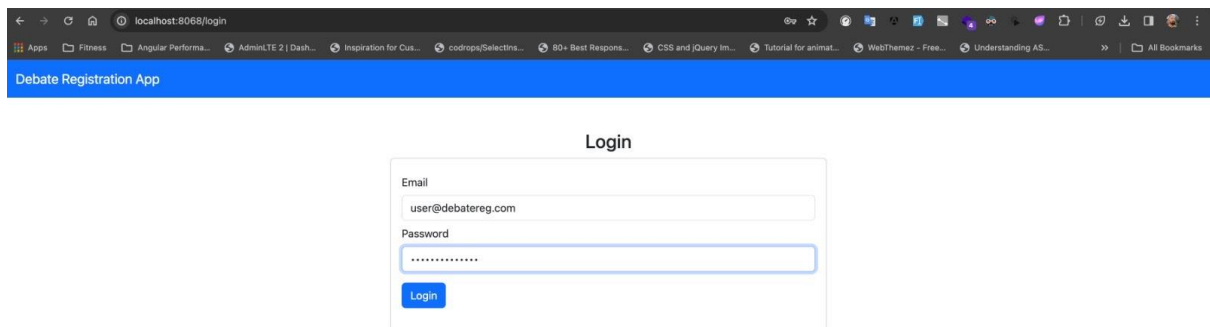
## 2) Admin View with **DELETE** option



The screenshot shows a web browser at localhost:8069/students. The page title is "List of students" with a "Print" button. Below the title is a table with the following data:

Student Id	First Name	Last Name	Course	Country	Actions
1	Suresh	Reddy	B.Tech	India	<a href="#">Edit</a> <a href="#">X Delete</a> <a href="#">View</a>
2	Murali	Mohan	B.Arch	Canada	<a href="#">Edit</a> <a href="#">X Delete</a> <a href="#">View</a>
3	Daniel	Denson	B.Tech	New Zealand	<a href="#">Edit</a> <a href="#">X Delete</a> <a href="#">View</a>
4	Tanya	Gupta	B.Com	USA	<a href="#">Edit</a> <a href="#">X Delete</a> <a href="#">View</a>

### 3) User Login



The screenshot shows a web browser window with the address bar displaying 'localhost:8068/login'. The browser's address bar and tabs are visible at the top. Below the browser window, a blue header bar contains the text 'Debate Registration App'. The main content area features a centered 'Login' form. The form has a title 'Login' at the top. Below the title, there are two input fields: 'Email' and 'Password'. The 'Email' field contains the text 'user@debatereg.com'. The 'Password' field is filled with dots. Below the password field is a blue 'Login' button.

localhost:8068/login

Debate Registration App

Login

Email

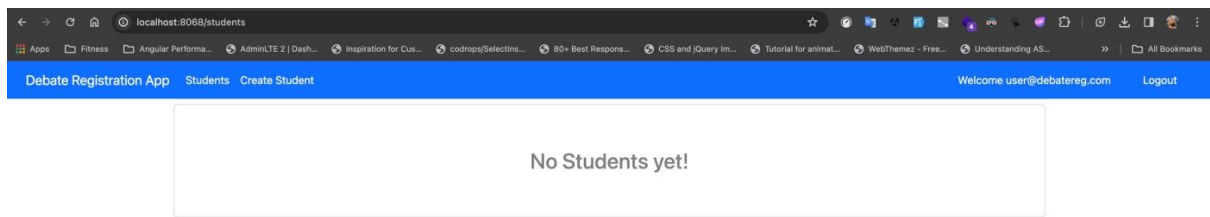
user@debatereg.com

Password

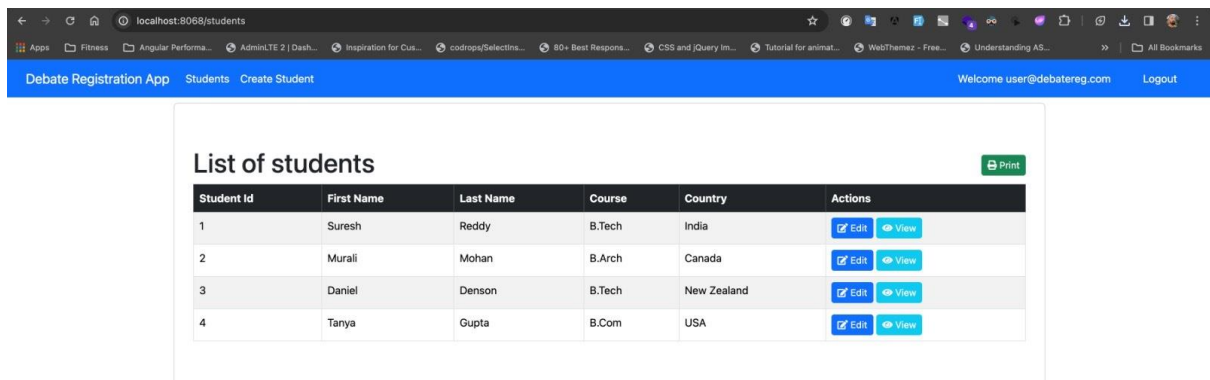
.....

Login

#### 4) Newly Created User with NO records



## 5) User View without DELETE option



Debate Registration App   Students   Create Student   Welcome user@debatereg.com   Logout

### List of students Print

Student Id	First Name	Last Name	Course	Country	Actions
1	Suresh	Reddy	B.Tech	India	<a href="#">Edit</a> <a href="#">View</a>
2	Murali	Mohan	B.Arch	Canada	<a href="#">Edit</a> <a href="#">View</a>
3	Daniel	Denson	B.Tech	New Zealand	<a href="#">Edit</a> <a href="#">View</a>
4	Tanya	Gupta	B.Com	USA	<a href="#">Edit</a> <a href="#">View</a>

## 6) Create Student

localhost:8068/students/create

Debate Registration App   Students   Create Student

Welcome user@debaterreg.com   Logout

### Create Student

First Name  
Murali

Last Name  
Mohan

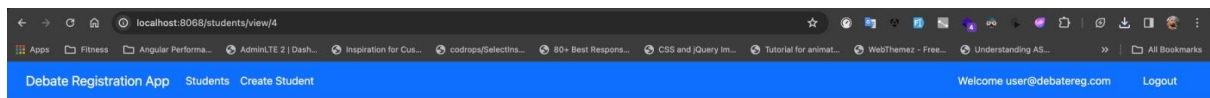
Course  
B.Arch

Country  
Canada

Country is mandatory

Submit

## 7) View Student



## 8) Edit Student

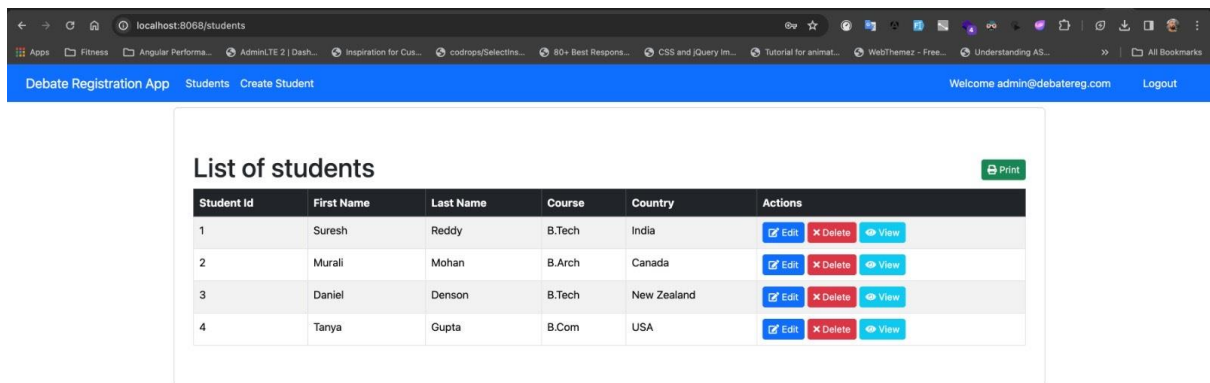
The screenshot shows a web browser window with the address bar displaying 'localhost:8068/students/edit/3'. The browser's tab bar shows several open tabs, including 'Debate Registration App', 'Students', and 'Create Student'. The page header is blue and contains the text 'Debate Registration App', 'Students', 'Create Student', 'Welcome user@debaterreg.com', and 'Logout'. The main content area is titled 'Edit Student' and contains a form with the following fields:

- First Name: Daniel
- Last Name: Denson
- Course: B.Tech
- Country: New Zealand

At the bottom of the form is a blue button labeled 'Update Student'.



## 9) User View after Editing

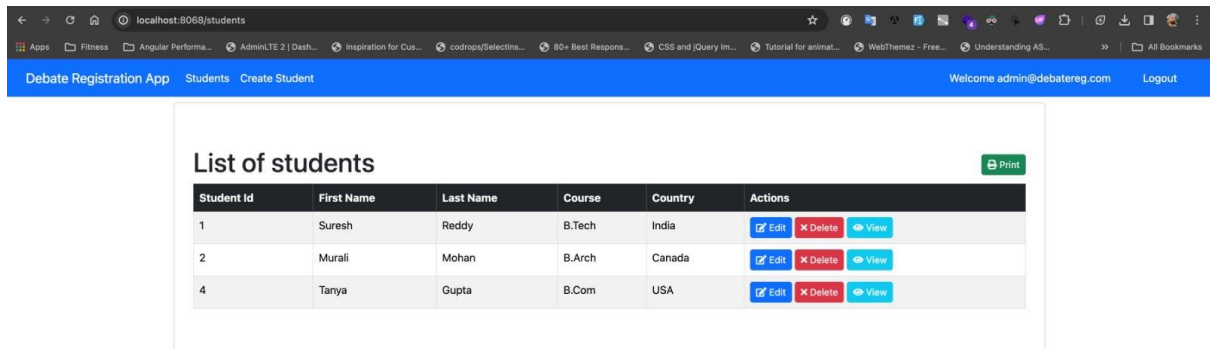


Debate Registration App   Students   Create Student   Welcome admin@debaterreg.com   Logout

### List of students Print

Student Id	First Name	Last Name	Course	Country	Actions
1	Suresh	Reddy	B.Tech	India	<a href="#">Edit</a> <a href="#">X Delete</a> <a href="#">View</a>
2	Murali	Mohan	B.Arch	Canada	<a href="#">Edit</a> <a href="#">X Delete</a> <a href="#">View</a>
3	Daniel	Denson	B.Tech	New Zealand	<a href="#">Edit</a> <a href="#">X Delete</a> <a href="#">View</a>
4	Tanya	Gupta	B.Com	USA	<a href="#">Edit</a> <a href="#">X Delete</a> <a href="#">View</a>

## 10) Admin View after **DELETION** of a Record



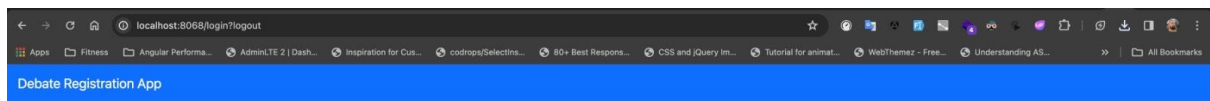
The screenshot shows a web browser at localhost:8088/students. The page has a blue header with the following elements:

- Navigation links: Debate Registration App, Students, Create Student
- User information: Welcome admin@debatereg.com, Logout

The main content area is titled "List of students" and includes a "Print" button. Below the title is a table with the following data:

Student Id	First Name	Last Name	Course	Country	Actions
1	Suresh	Reddy	B.Tech	India	<a href="#">Edit</a> <a href="#">Delete</a> <a href="#">View</a>
2	Murali	Mohan	B.Arch	Canada	<a href="#">Edit</a> <a href="#">Delete</a> <a href="#">View</a>
4	Tanya	Gupta	B.Com	USA	<a href="#">Edit</a> <a href="#">Delete</a> <a href="#">View</a>

## 11) User Logged out



### Login

You have been logged out!

Email

Please fill in this field.

Password