



Arrow Glass Industries
P.O. BOX 40697
Houston, TX 77040

Phone: (832) 467-4345
Fax: (832) 467-4806

SALES ORDER 20029871

| | | | |
|-------------------|--------------|---------------|------------|
| Pay Terms | Page 2 of 2 | | Date |
| Prepay | | | 07/10/2023 |
| Customer P.O. # | Install Date | Measure Date | |
| CHECK#1726 \$5009 | 08/21/23 | 07/12/2023 | |
| Zone | Ship Via | | |
| ZACH JOHNSON | DELIVERY | | |
| Job Name | Inside Sales | Outside Sales | |
| MEASURE MIRROR S | CS | KW | |

Sold to:

MISC KIMBERLY WALLACE - AUS
8222 N LAMAR #F51
AUSTIN, TX 78753
Phone: (512) 803-5574

Ship to:

MISC KIMBERLY WALLACE - AUS
6813 ADELIN WAY UNTI 21
WEST LAKE HILLS, TX 78746
Phone: (254) 716-4984
LEGACY DCS JEFF

| Line | QTY | Item/Description | Price/Pc | Total |
|------|-----|---|----------|-------|
| | | M3364-MB21 LOGO | | |
| 10 | 1PC | ROMAN STOCK C DOOR 28 1/4 X 79 9/16 28 1/4" x 79 9/16" MB21 | 0.00 | 0.00 |
| 11 | 1PC | 3/8 CLEAR TEMP 28 1/16" x 6" M3366-MB21 LOGO | 0.00 | 0.00 |
| 12 | 1PC | 3/8 CLEAR TEMP 28 13/16" x 80 3/16" M3362-B3 LOGO | 0.00 | 0.00 |
| 13 | 1PC | ROMAN STOCK C DOOR 28 1/4 X 79 9/16 28 1/4" x 79 9/16" B3 | 0.00 | 0.00 |
| 14 | 1PC | ROMAN INLINE CHROME/CLEAR 76 3/16" x 86" 8.17.23 REMAKE MB SHOWER SITE TECH ERROR | 0.00 | 0.00 |

Total Pcs 14

SUBTOTAL 5,009.00
SALES TAX 0.00
TOTAL 5,009.00

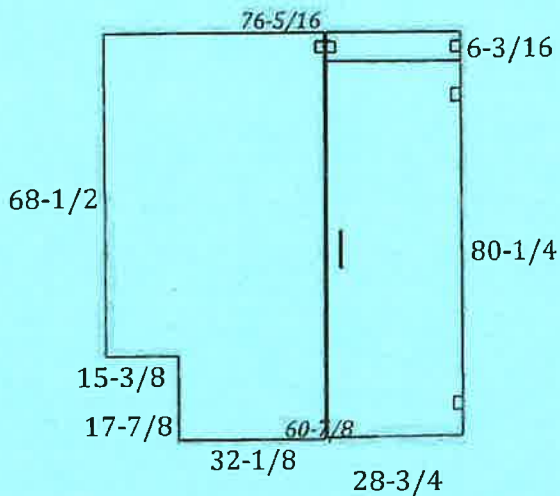
Print Date: 8/17/2023 11:36:31AM

INSTALLATION SHEET

Project Name: r86 IL DR SS CH CLR

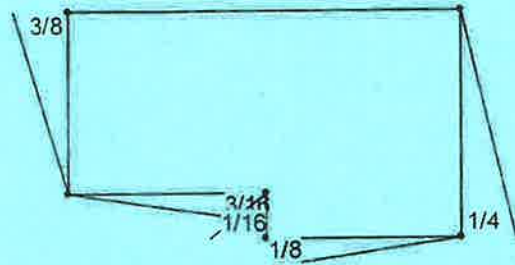
8/10/2023

3D VIEW



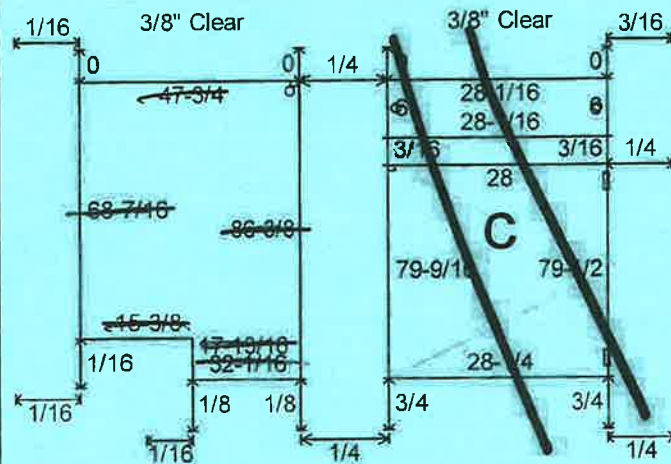
Customer: misc kimb - mm
Location: 6813 adeline#21mb
Quantity: 1
Project #: 20029871-mb#21-aus

OUT OF PLUMB / LEVEL CONDITIONS



Showing Centerline Void

GLASS SIZES AND CLEARANCES



8/17 Remove
panel site tech error
new measures
on next pg ✓

INSTALLATION COMMENTS

HARDWARE:

- (1) R HANDLE
- (2) R W-T-G HINGE
- (2) R CLIP
- (1) R SLEEVE RIGHT
- (1) R NOTCH CLIP
- (1) TRANSOM CLIP SINGLE STUD

PLASTICS:

- (1) STRIKER
- (1) SWEEP
- (1) DAM STRIP
- (1) HINGE SEAL

SHOWER ENCLOSURE ORDER/MEASURE SHEET

DATE ORDERED: 7/10/23

ADDRESS: 6813 ADELINE WAY #21

CUSTOMER: KIMBERLY WALLACE

JOB NUMBER: 20029871

CONTACT: JEFF

SITE TECH: Zach Johnson 512-915-9479

PHONE: 254-716-4984

DATE MEASURED: 8/17/23

INSTALL DATE: _____

SHOWER SPECIFICATIONS:

ZONE: AUS

LOCATION: MB STYLE: ROMAN

WALL SURFACE: TILE

SEAT TYPE: GRANITE

GLASS: CLR

METAL COLOR: CH

FIXTURES:

DOOR: STD

DOOR HINGED: RIGHT WALL/GLASS

HINGE OFFSET: STANDARD

HANDLE TYPE: STANDARD

DEDUCTIONS: STANDARD

TILE HEIGHT: 131

NOTES: MUDSET NO STEP - 6" TRANSOM

INSTALL ON FLOOR/PAN TRANSITION

ILDRSS

HEADER: TRANSOM

COMBO WITH
N/A

A AT 5/16

B 14 9/16 BR 3/16

C 17 7/8 CT 1/8

D 61 7/16 DL 1/8

E EB 1/4

F 76 3/16

SHOWER HEIGHT: 86

GG: NO

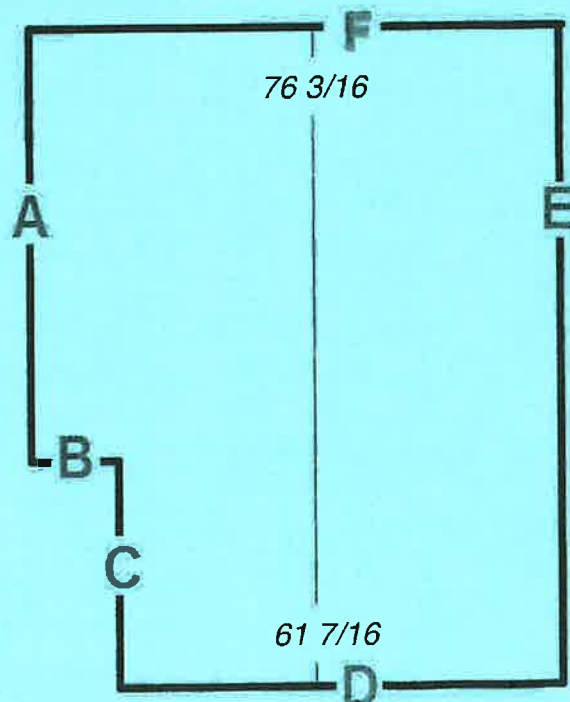
AGI NOTCH: YES

OH: 7/8

CAP THICKNESS: 1 3/16

TYPE: SQUARE

CENTER OF CAP: _____



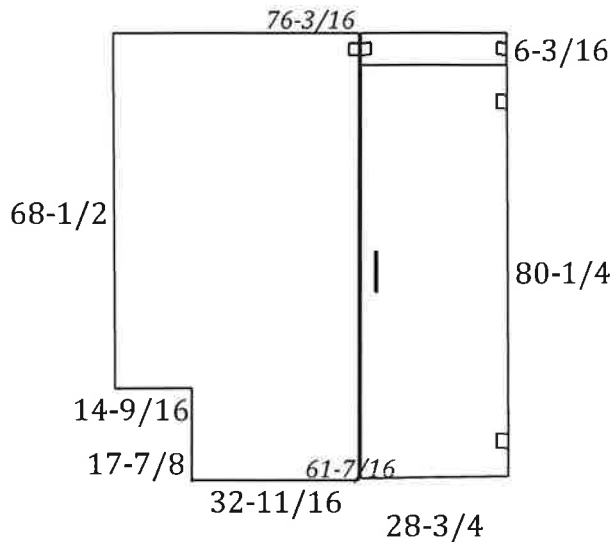
** New measures*

INSTALLATION SHEET

Project Name: R86 IL DR SS CH CLR

8/21/2023

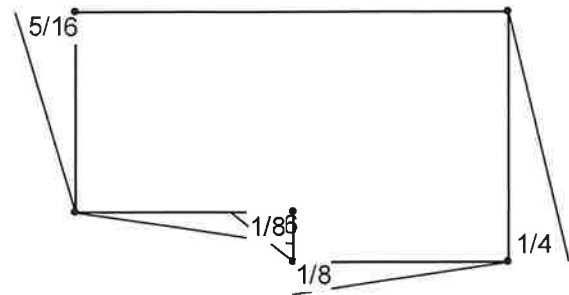
3D VIEW



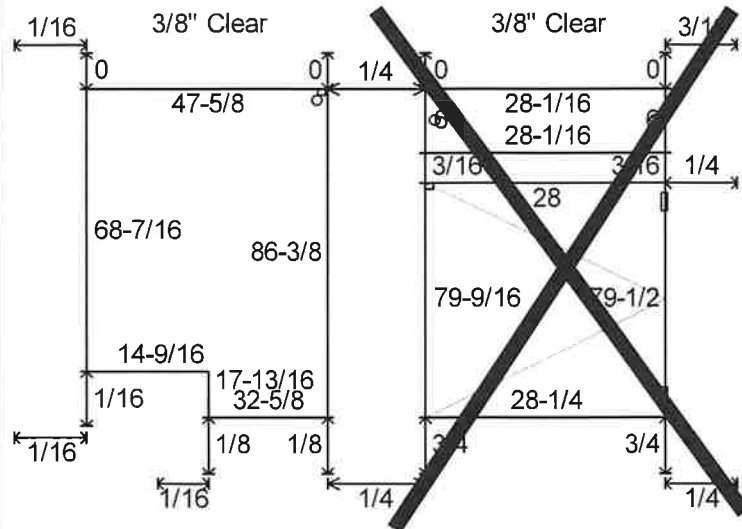
Showing Centerline Void

Customer: MISC KIMBERLY - EP
Location: 6813 ADELIN E #21 MB RE1
Quantity: 1
Project #: 20029871-AUS-MB RE1

OUT OF PLUMB / LEVEL CONDITIONS



GLASS SIZES AND CLEARANCES



INSTALLATION COMMENTS

08.17 - REMAKE NOTCH PANEL. SITE TECH ERROR. NEW MEASURES.