



The SAT Exam Participation

Kemal Alaeddinoglu
5/1/2020

Agenda

- Analysis Findings
- Recommendations
- Q & A

Problem Statement and Objective

What states should the College Board focus on for increasing the average participation rates in the SAT exams across the country ?

Analysis Findings

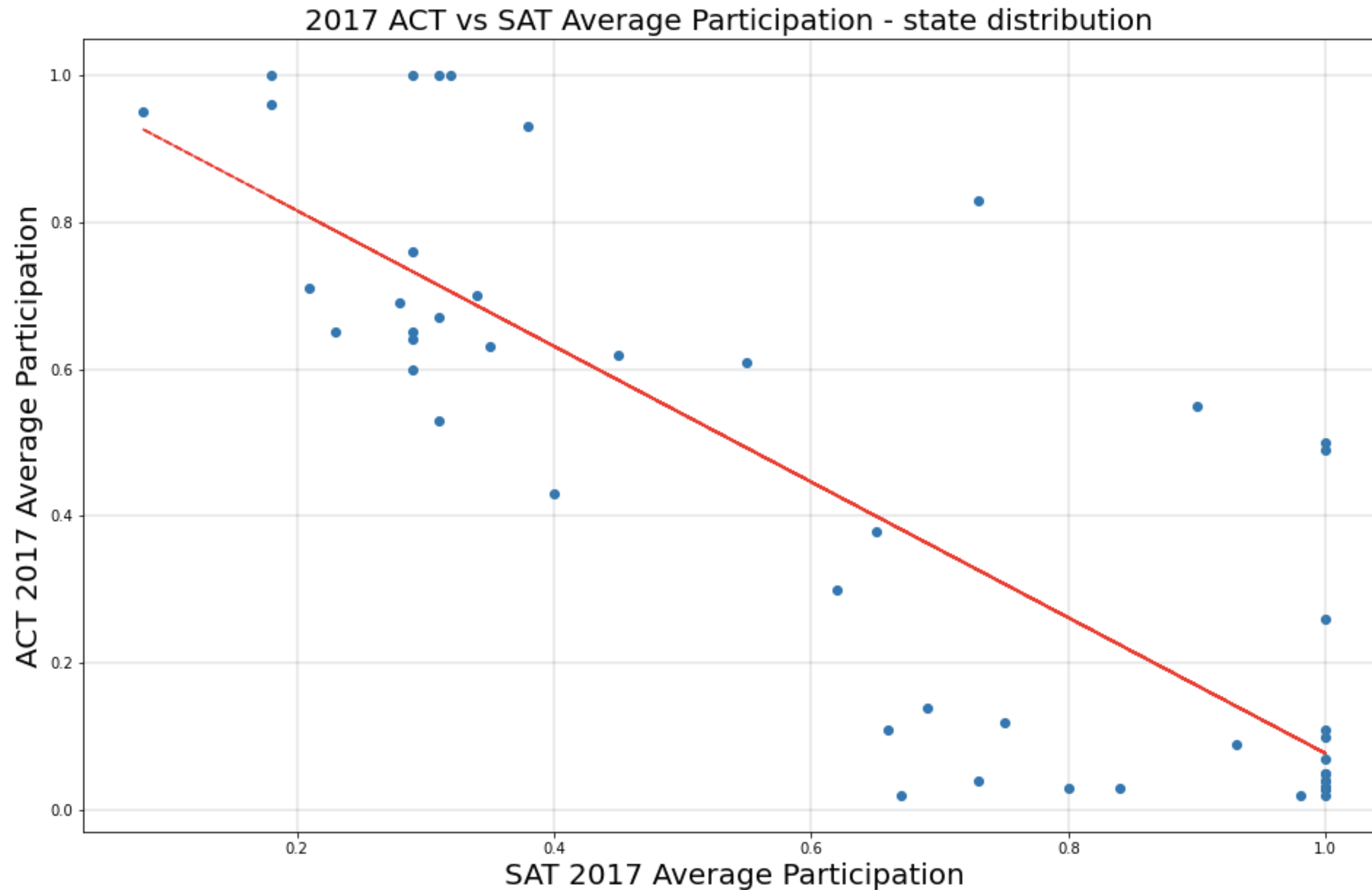
- The SAT participation rates are low !

61 % the ACT vs **45 %** in the SAT in avg part. rate

17 states in the ACT vs **5 states** in the SAT 100% part.

1 states in the ACT vs **20 states** in the SAT $\leq 15\%$ part.

Analysis Findings



Analysis Findings

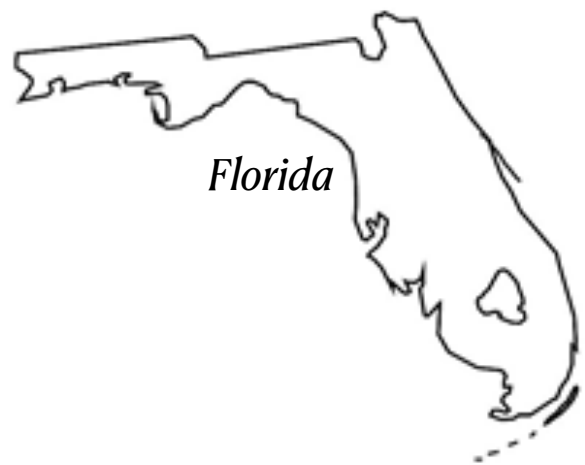
- The lowest & highest participation

SAT	ACT
North Dakota	New Hampshire
Mississippi	Maine
Iowa	Delaware
Missouri	Rhode Island
Wisconsin	Pennsylvania
Utah	Michigan
South Dakota	Vermont

SAT	ACT
DC	Wisconsin
Michigan	Utah
Connecticut	Kentucky
Delaware	Oklahoma
New Hampshire	Louisiana
Colorado	Nevada
Idaho	Arkansas

Recommendation

- Prioritize Florida, Ohio and Wisconsin

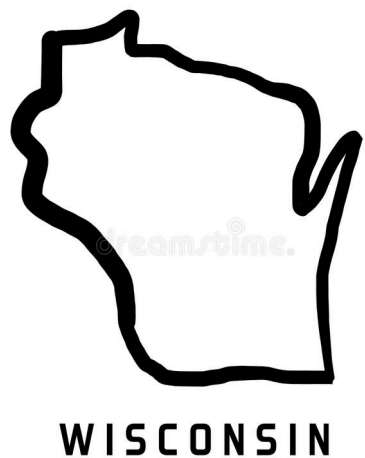


the most populated state in top 10 SAT part. list



18% part. rate in the SAT is **low!**

#7 most populated stated in the US



3% part. rate in the SAT is **low!**

#2 highest total score in the SAT

Q & A