

# Cucumber Report

Sep 22, 2022, 7:02:15 AM

Start : Sep 22, 7:00:28.158 AM

End : Sep 22, 7:02:14.297 AM

Duration : 1 m 46.139 s

Features

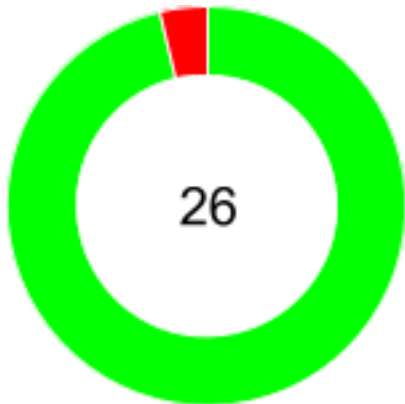
Scenarios

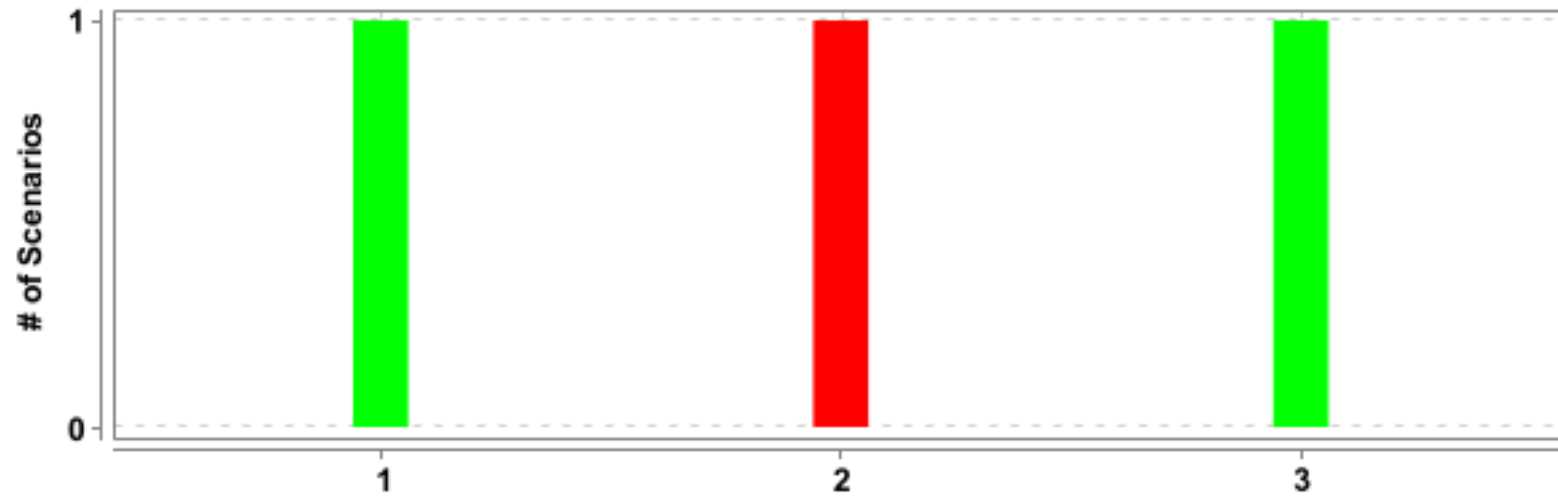
Steps

PASSED - 2  
FAILED - 1  
SKIPPED - 0

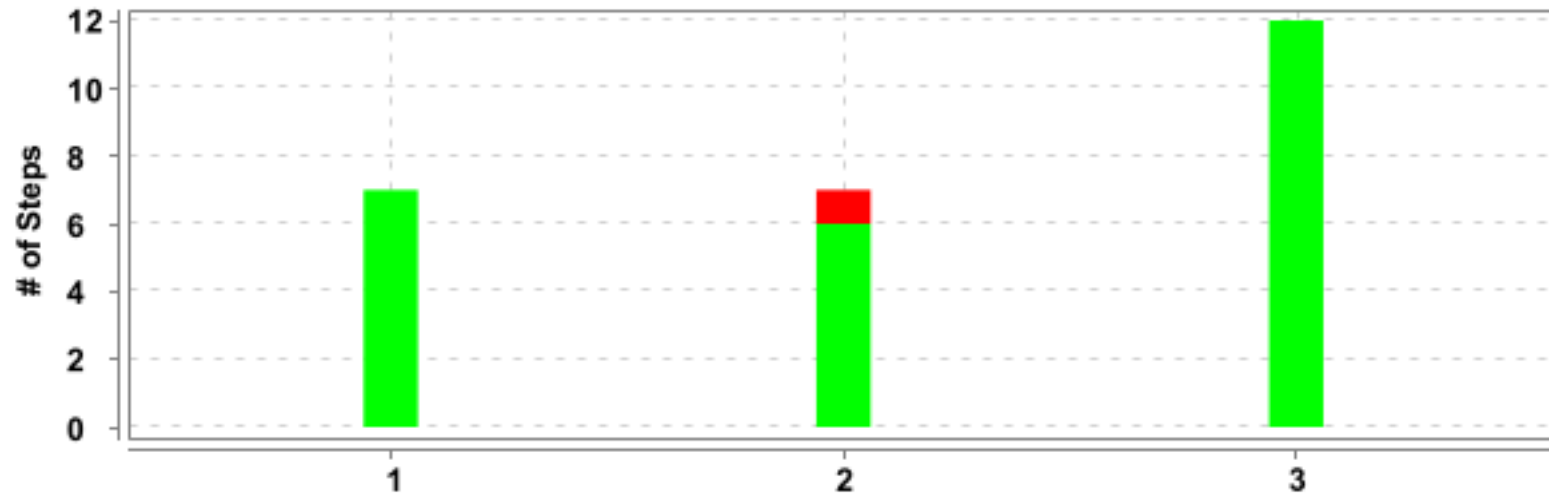
PASSED - 2  
FAILED - 1  
SKIPPED - 0

PASSED - 25  
FAILED - 1  
SKIPPED - 0







#	Feature Name	T	P	F	S	Duration
1	Login Page Feature	1	1	0	0	12.270 s
2	Home Page Feature	1	0	1	0	10.754 s
3	LACandEntitlement Feature	1	1	0	0	1 m 22.967 s

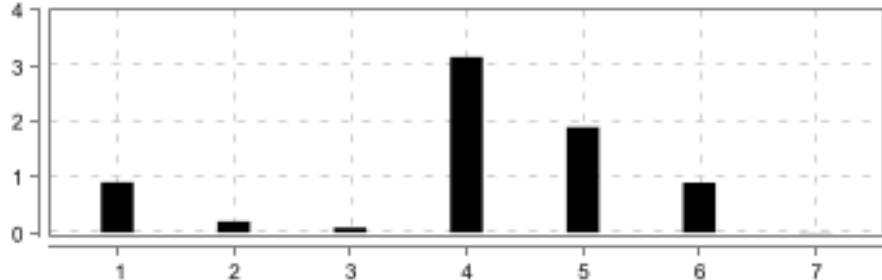



#	Feature Name	Scenario Name	T	P	F	S	Duration
1	<u>Login Page Feature</u>	<u>Login Page</u>	7	7	0	0	12.265 s
2	<u>Home Page Feature</u>	<u>Home Page</u>	7	6	1	0	10.753 s
3	<u>LACandEntitlement Feature</u>	<u>LACandEntitlement</u>	12	12	0	0	1 m 22.958 s

**(F)- Login Page Feature**



<b>PASSED</b>	<b>DURATION - 12.270 s</b>	Scenarios		Steps	
/ 7:00:28.158 AM // 7:00:40.428 AM /		Total - 1		Total - 7	
		Pass - 1		Pass - 7	
		Fail - 0		Fail - 0	
		Skip - 0		Skip - 0	

**(S)- Login Page**

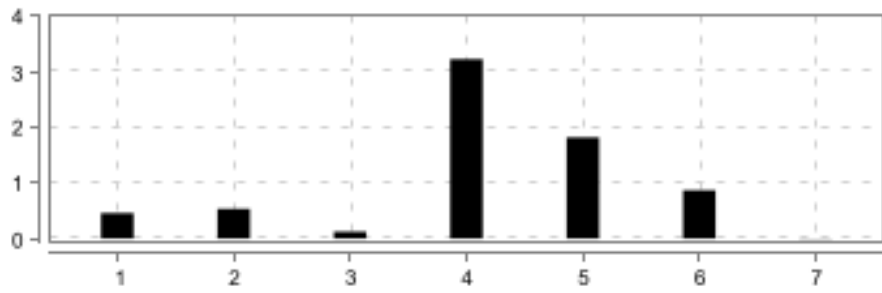

<div>PASSED</div> <div>DURATION - 12.265 s</div>		<div></div>	<div>Steps</div> <div>Total - 7</div> <div>Pass - 7</div> <div>Fail - 0</div> <div>Skip - 0</div>	<div></div>
<div>/ 7:00:28.163 AM // 7:00:40.428 AM /</div>				
<div>Login Page Feature</div>				
<div>@LoginPage</div>				

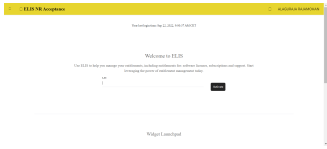
#	Step / Hook Details	Status	Duration
1	Given user is on ELIS login page	PASSED	0.902 s
2	When user enters username	PASSED	0.197 s
3	And user click on next button	PASSED	0.090 s
4	When user enters password	PASSED	3.153 s
5	And user clicks on Login button	PASSED	1.894 s
6	Then user gets the title of the page	PASSED	0.895 s
7	And page title should be "Home Page"	PASSED	0.005 s

**(F)- Home Page Feature**



<b>FAILED</b>	<b>DURATION - 10.754 s</b>	Scenarios		Steps	
/ 7:00:40.531 AM // 7:00:51.285 AM /		Total - 1		Total - 7	
		Pass - 0		Pass - 6	
		Fail - 1		Fail - 1	
		Skip - 0		Skip - 0	

**(S)- Home Page**

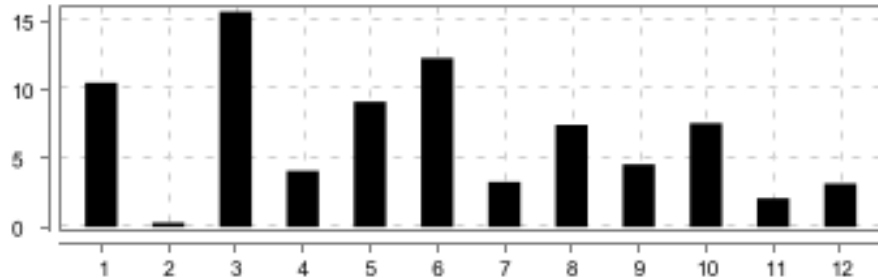

<div>FAILED</div> <div>DURATION - 10.753 s</div>		<div></div>	<div>Steps</div> <div>Total - 7</div> <div>Pass - 6</div> <div>Fail - 1</div> <div>Skip - 0</div>	<div></div>
<div>/ 7:00:40.532 AM // 7:00:51.285 AM /</div>				
<div>Home Page Feature</div>				
<div>@HomePage</div>				

#	Step / Hook Details	Status	Duration
1	Given user is on ELIS login page	PASSED	0.456 s
2	When user enters username	PASSED	0.533 s
3	And user click on next button	PASSED	0.126 s
4	When user enters password	PASSED	3.227 s
5	And user clicks on Login button	PASSED	1.821 s
6	When user gets the title of the page	PASSED	0.866 s
7	Then page title should be "345Home Page"	FAILED	0.007 s
	<pre>java.lang.AssertionError   at org.junit.Assert.fail(Assert.java:87)   at org.junit.Assert.assertTrue(Assert.java:42)   at org.junit.Assert.assertTrue(Assert.java:53)   at stepdefinitions.LoginPageSteps.page_title_should_be(LoginPageSteps.java:46)   at ?.page title should be "345Home Page"(file:///F:/ALAGURAJA/ELIS/ELIS_AUTOMATION/src/test/resources/com/features/2.HomePage.feature:11)   * Not displayable characters are replaced by '?'. </pre>		
	AFTER - AppHooks.ApplicationHooks.tearDown(io.cucumber.java.Scenario)	PASSED	0.819 s
	Home_Page		
			

**(F)- LACandEntitlement Feature**

<b>PASSED</b>	<b>DURATION - 1 m 22.967 s</b>	Scenarios		Steps	
/ 7:00:51.330 AM // 7:02:14.297 AM /		Total - 1		Total - 12	
		Pass - 1		Pass - 12	
		Fail - 0		Fail - 0	
		Skip - 0		Skip - 0	

**(S)- LACandEntitlement**

<div>PASSED</div>	<div>DURATION - 1 m 22.958 s</div>		<div>Steps</div>	
<div>/ 7:00:51.339 AM // 7:02:14.297 AM /</div>			<div>Total - 12</div>	
<div>LACandEntitlement Feature</div>			<div>Pass - 12</div>	
<div>@LACandEntitlement</div>			<div>Fail - 0</div>	
			<div>Skip - 0</div>	

#	Step / Hook Details		Status	Duration
1	Given user has already logged in to application		PASSED	10.494 s
	username	password		
	zrajala@ericsson.com	VXNpbGFtcGF0dGIAMTIzNA==		
2	Then click on postxml icon in home page		PASSED	0.305 s
3	Then enter the valid xml file in inputXML text box		PASSED	15.674 s
4	And check the availability of created LAC in response xml file		PASSED	4.078 s
5	Then provide valid LAC and click on Activation Link		PASSED	9.106 s
6	And provide values to HR Resource Name and Fingerprint fields		PASSED	12.287 s
7	And provide valid values "16" and "16" and "32" as per Activation Validation Rules		PASSED	3.279 s
8	Then click on Next Button		PASSED	7.425 s
9	And enter mail id "alaguraja.r@hcl.com" and click on Finish Button		PASSED	4.552 s
10	Then click on view summary and validate "New activation" name		PASSED	7.541 s
11	And click on view details		PASSED	2.091 s
12	Then validate view transcation details "32" and "16" and "16" values		PASSED	3.161 s

(Step) AFTER - AppHooks.  
ApplicationHooks.tearDown(io.cucumber.  
java.Scenario)

(S) Home Page

(F) Home Page Feature

□ □ ELIS NR Acceptance

□ ALAGURAJA RAJAMOHAN

Your last login time: Sep 22, 2022, 9:00:37 AM CET

## Welcome to ELIS

Use ELIS to help you manage your entitlements, including entitlements for: software licenses, subscriptions and support. Start leveraging the power of entitlement management today.

LAC

|

Activate

Widget Launchpad