

# My title\*

My subtitle if needed

First author

Another author

March 5, 2024

First sentence. Second sentence. Third sentence. Fourth sentence.

## 1 Introduction

You can and should cross-reference sections and sub-sections. We use R Core Team (2023) and Wickham et al. (2019).

The remainder of this paper is structured as follows. Section [2](#)....

## 2 Data

Some of our data is of penguins (Figure [1](#)), from Horst, Hill, and Gorman (2020).

Talk more about it.

And also planes (Figure [2](#)). (You can change the height and width, but don't worry about doing that until you have finished every other aspect of the paper - Quarto will try to make it look nice and the defaults usually work well once you have enough text.)

Talk way more about it.

## 3 Model

The goal of our modelling strategy is twofold. Firstly,...

Here we briefly describe the Bayesian analysis model used to investigate... Background details and diagnostics are included in Appendix [B](#).

---

\*Code and data are available at: [LINK](#).



Figure 1: Bills of penguins



Figure 2: Relationship between wing length and width

### 3.1 Model set-up

Define  $y_i$  as the number of seconds that the plane remained aloft. Then  $\beta_i$  is the wing width and  $\gamma_i$  is the wing length, both measured in millimeters.

$$y_i | \pi_i, \sigma \sim \text{Bern}(\pi_i) \tag{1}$$

$$\text{logit}(\pi_i) = \alpha + \beta_1 \times \text{gender}_i + \beta_2 \times \text{education}_i \tag{2}$$

$$\alpha \sim \text{Normal}(0, 2.5) \tag{3}$$

$$\beta_1 \sim \text{Normal}(0, 5.02) \tag{4}$$

$$\beta_2 \sim \text{Normal}(0, 6.34) \tag{5}$$

$$\tag{6}$$

We run the model in R (R Core Team 2023) using the `rstanarm` package of Goodrich et al. (2022). We use the default priors from `rstanarm`.

#### 3.1.1 Model justification

We expect a positive relationship between the size of the wings and time spent aloft. In particular...

We can use maths by including latex between dollar signs, for instance  $\theta$ .

## 4 Results

Our results are summarized in Table [1](#).

## 5 Discussion

### 5.1 First discussion point

If my paper were 10 pages, then should be at least 2.5 pages. The discussion is a chance to show off what you know and what you learnt from all this.

Table 1: Explanatory models of flight time based on wing width and wing length

	First model
(Intercept)	−0.74 (0.52)
genderMale	−0.48 (0.14)
educationHigh school graduate	0.62 (0.53)
educationSome college	1.49 (0.54)
education2-year	0.95 (0.54)
education4-year	1.80 (0.53)
educationPost-grad	1.65 (0.54)
Num.Obs.	1000
R2	0.064
Log.Lik.	−646.335
ELPD	−653.5
ELPD s.e.	9.4
LOOIC	1307.0
LOOIC s.e.	18.8
WAIC	1307.0
RMSE	0.48

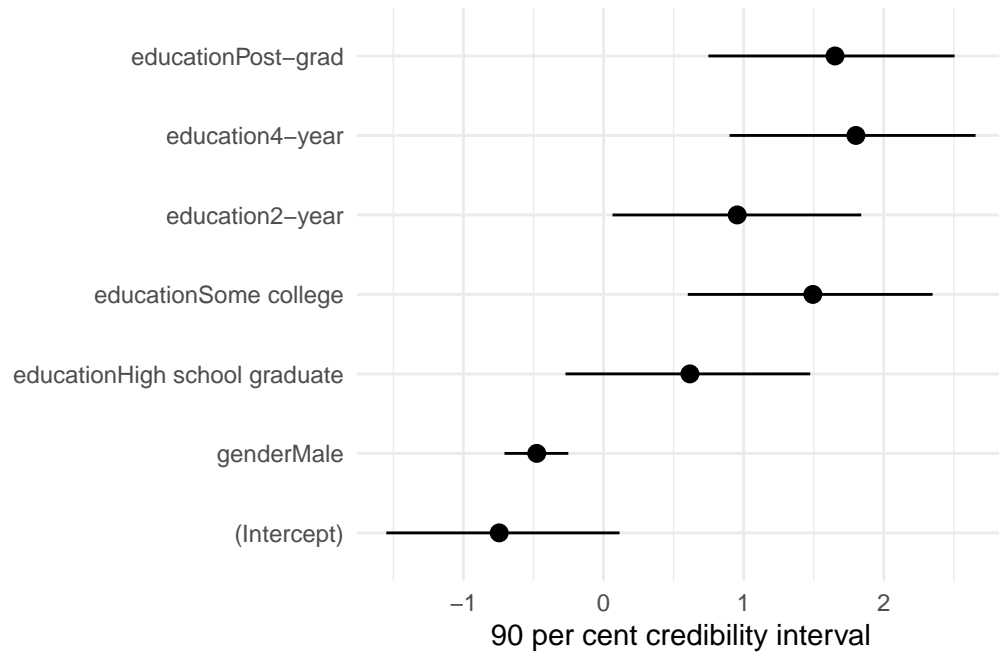


Figure 3: Explanatory models of flight time based on wing width and wing length

## 5.2 Second discussion point

## 5.3 Third discussion point

## 5.4 Weaknesses and next steps

Weaknesses and next steps should also be included.

## Appendix

### A Additional data details

### B Model details

#### B.1 Posterior predictive check

In Figure 4a we implement a posterior predictive check. This shows...

In Figure 4b we compare the posterior with the prior. This shows...

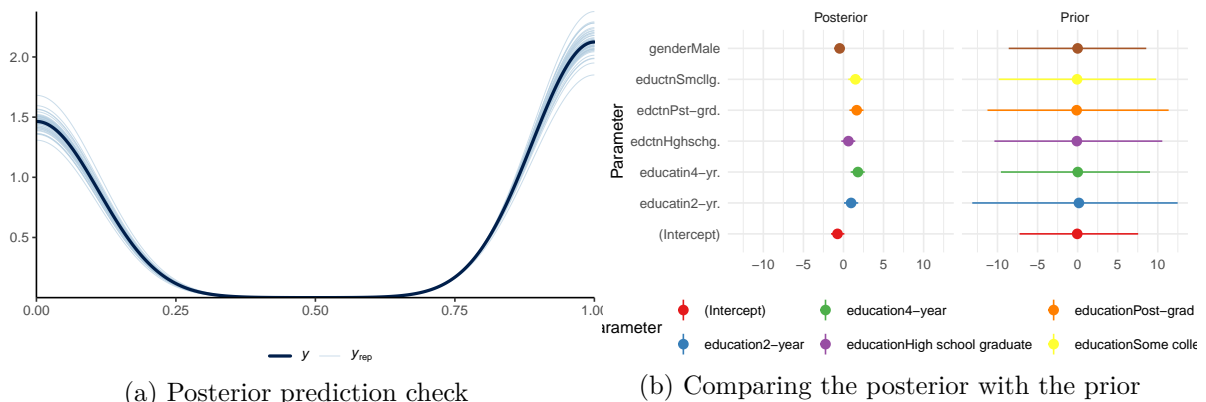


Figure 4: Examining how the model fits, and is affected by, the data

#### B.2 Diagnostics

Figure 5a is a trace plot. It shows... This suggests...

Figure 5b is a Rhat plot. It shows... This suggests...

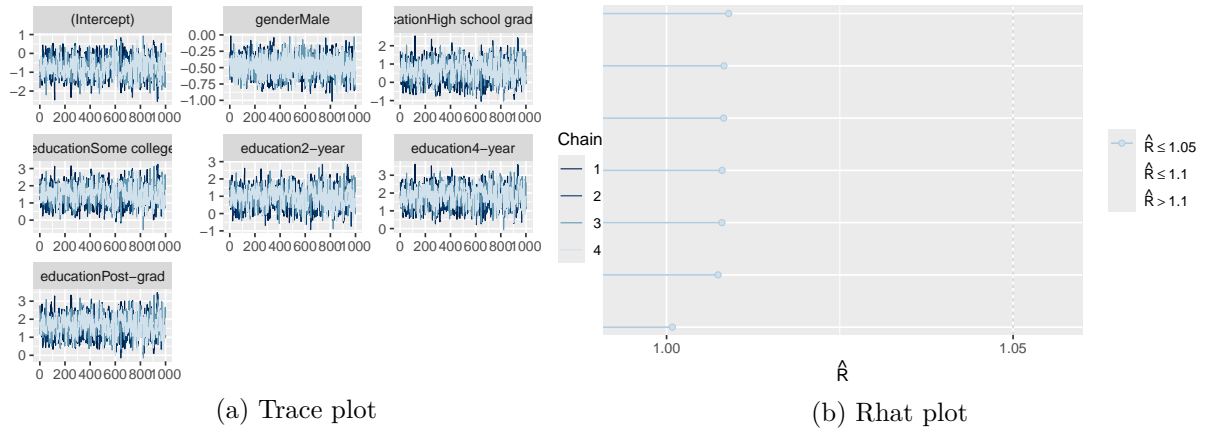


Figure 5: Checking the convergence of the MCMC algorithm

## References

- Goodrich, Ben, Jonah Gabry, Imad Ali, and Sam Brilleman. 2022. “Rstanarm: Bayesian Applied Regression Modeling via Stan.” <https://mc-stan.org/rstanarm/>.
- Horst, Allison Marie, Alison Presmanes Hill, and Kristen B Gorman. 2020. *Palmer penguins: Palmer Archipelago (Antarctica) Penguin Data*. <https://doi.org/10.5281/zenodo.3960218>.
- R Core Team. 2023. *R: A Language and Environment for Statistical Computing*. Vienna, Austria: R Foundation for Statistical Computing. <https://www.R-project.org/>.
- Wickham, Hadley, Mara Averick, Jennifer Bryan, Winston Chang, Lucy D’Agostino McGowan, Romain François, Garrett Golemund, et al. 2019. “Welcome to the tidyverse.” *Journal of Open Source Software* 4 (43): 1686. <https://doi.org/10.21105/joss.01686>.