



# MOBILE SALES DASHBOARD - FY24

Mobile Model  
All

Payment Method  
All

Brand  
All

MTD

YOY LY

Month

January

February

March

April

May

June

July

August

September

October

November

December


Total\_sales

769M



Total\_quantity

19K



Transaction

4K

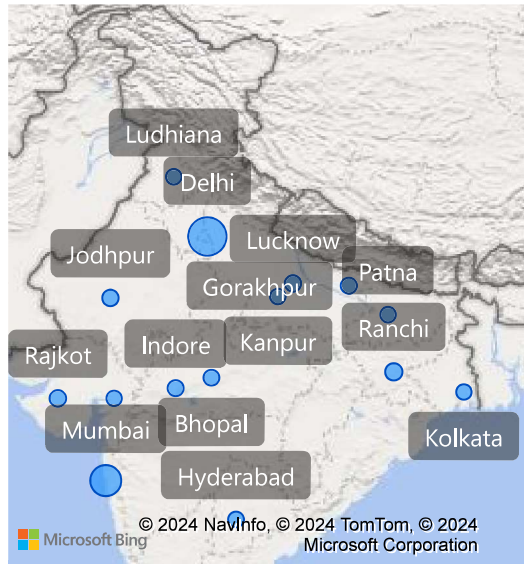


Average\_price

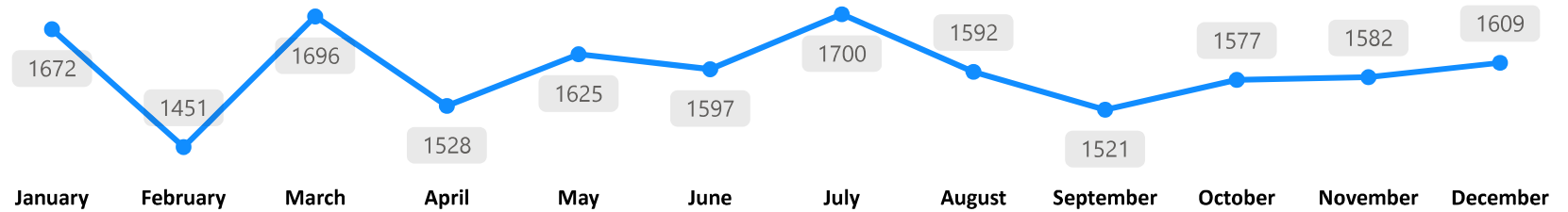
40.11K



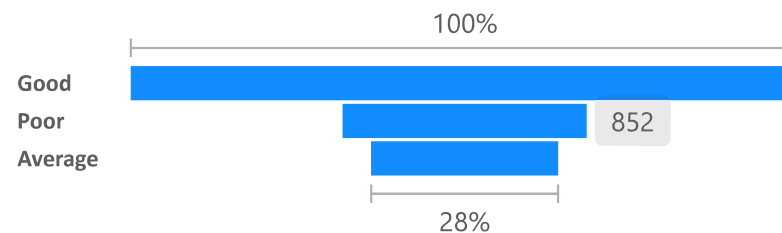
Total\_sales by City



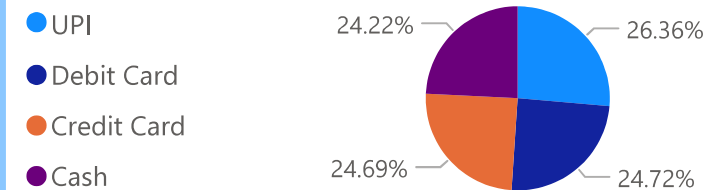
Total Quantity by Month



Customer Rating Status




Transaction by Payment Method



Brand	Transaction	Total_sales
Apple	783	161,615,730
OnePlus	768	153,719,439
Samsung	775	160,038,055
Vivo	766	150,078,428
Xiaomi	742	142,752,227
Total	3835	769,204,988

Total\_sales by Mobile Model



Total\_sales by Day

