

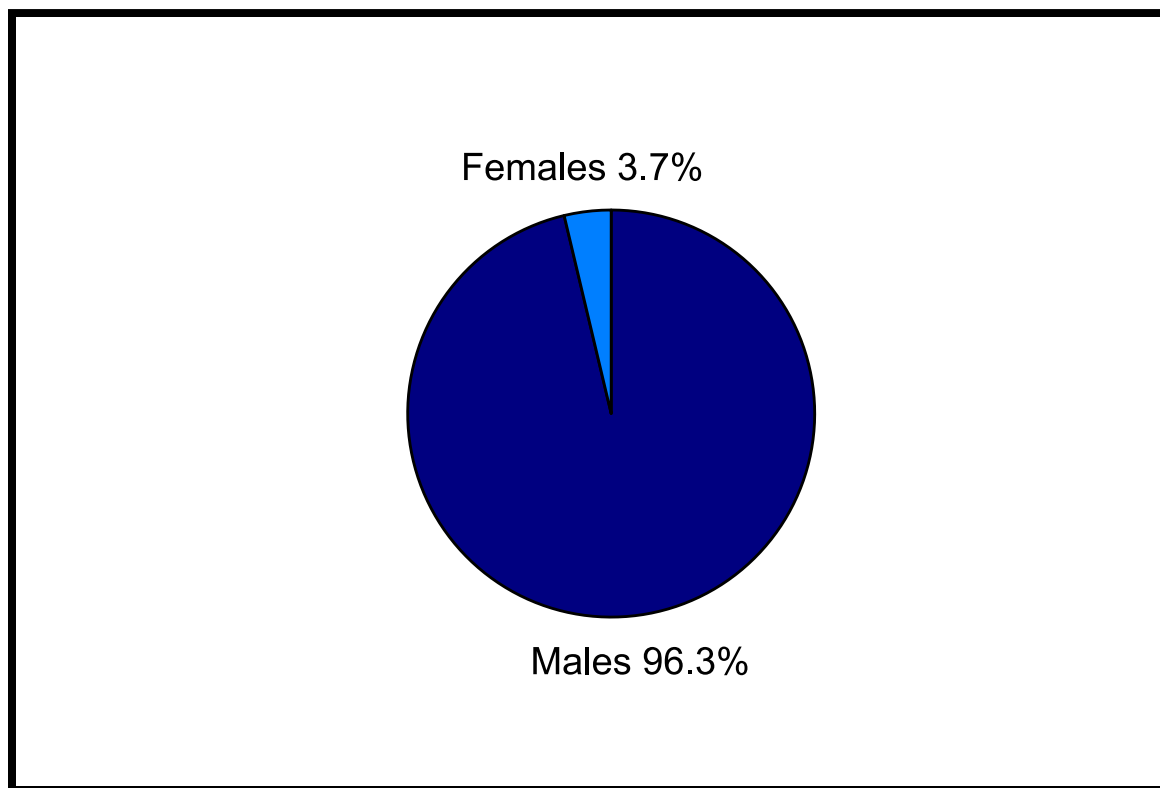
ASI Web Data

Total Number of Questionnaires All Sites AASI-1 through 3 Updated June 2016

Questionnaire Type	Count
Adult Males	113,586
Adult Females	4,382
Adolescent Males	24,526
Adolescent Females	1,145
Total	143,639

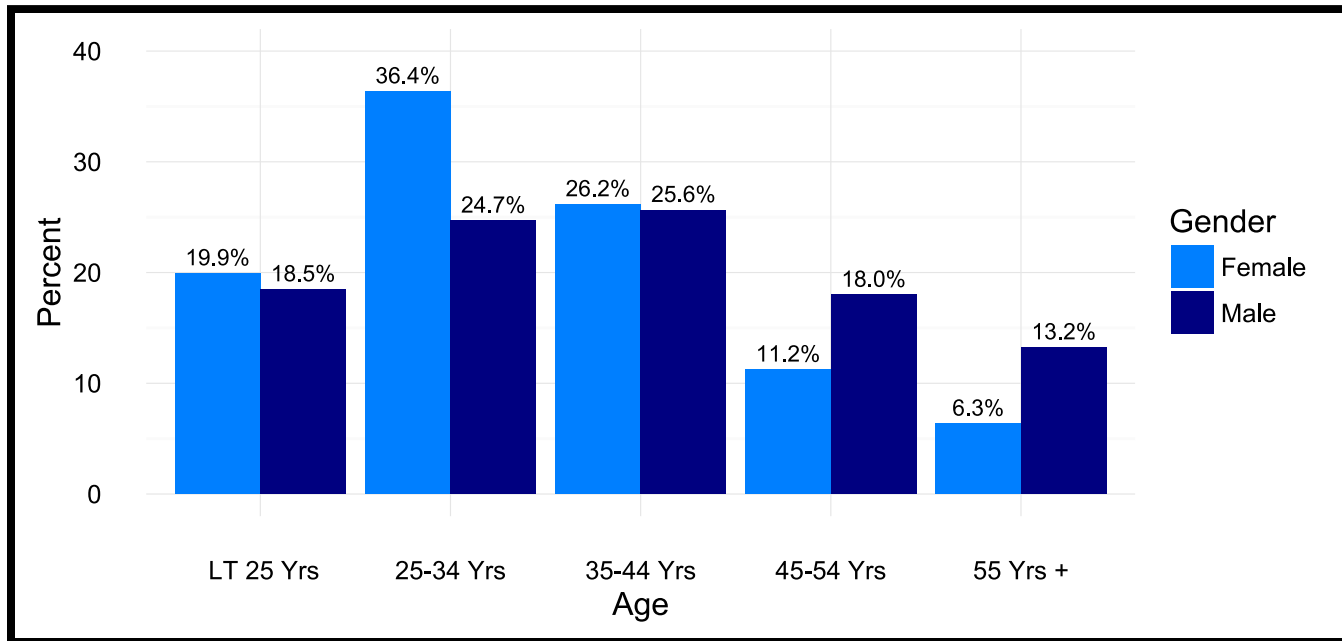
Adult - Gender

Male Counts	Male Percent	Female Counts	Female Percent
113,586	96.3%	4,382	3.7%



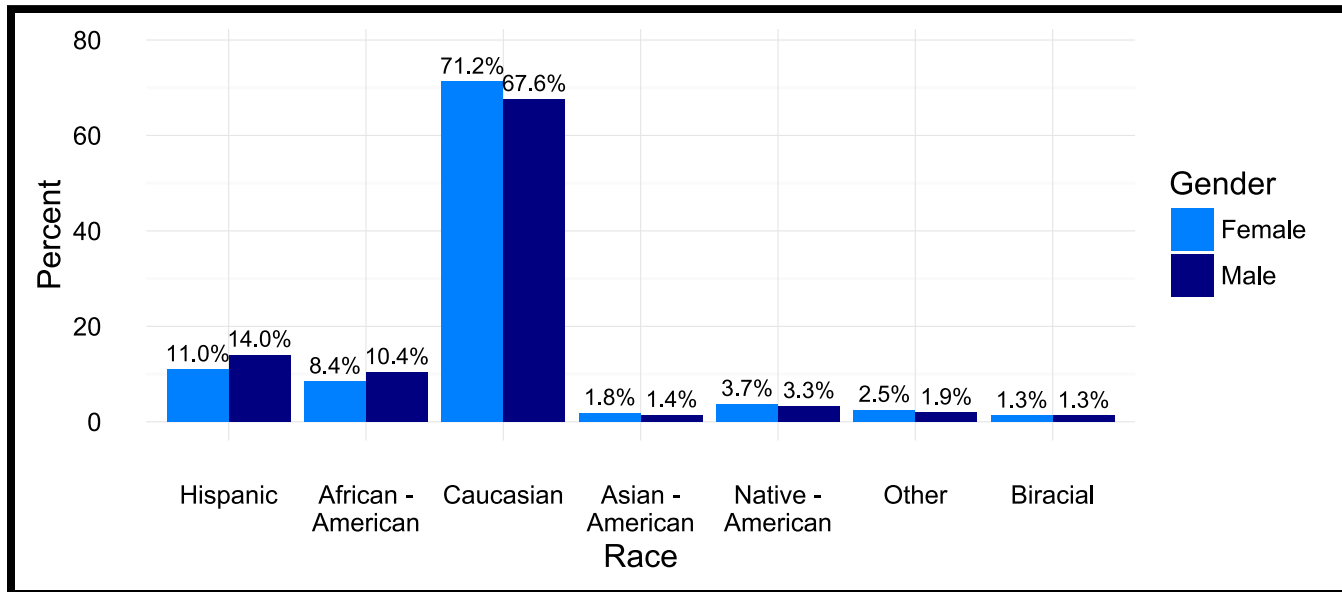
Adult - Age

Age	Male Counts	Male Percent	Female Counts	Female Percent
LT 25 Yrs	20,984	18.5%	873	19.9%
25-34 Yrs	28,030	24.7%	1,593	36.4%
35-44 Yrs	29,121	25.6%	1,146	26.2%
45-54 Yrs	20,421	18.0%	492	11.2%
55 Yrs +	15,030	13.2%	278	6.3%



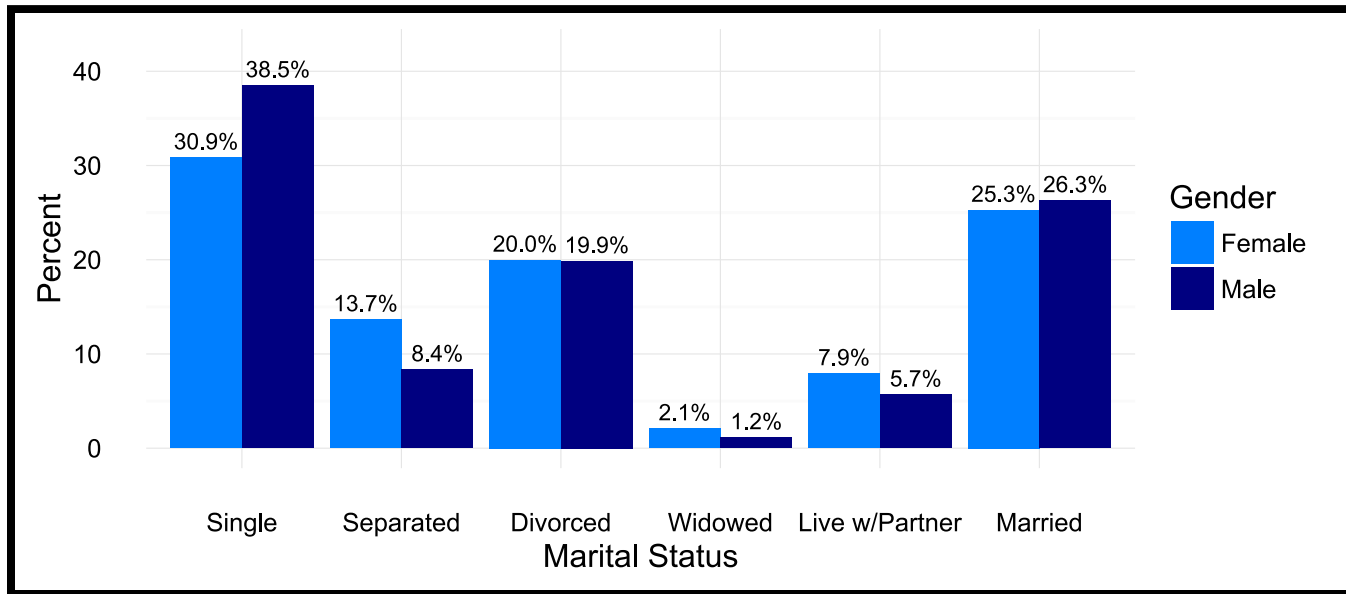
Adult - Race

Race	Male Counts	Male Percent	Female Counts	Female Percent
Hispanic	15,941	14.0%	481	11.0%
African - American	11,802	10.4%	370	8.4%
Caucasian	76,787	67.6%	3,122	71.2%
Asian - American	1,597	1.4%	80	1.8%
Native - American	3,724	3.3%	163	3.7%
Other	2,210	1.9%	109	2.5%
Biracial	1,440	1.3%	56	1.3%



Adult - Marital Status

Marital Status	Male Counts	Male Percent	Female Counts	Female Percent
Single	43,741	38.5%	1,352	30.9%
Separated	9,495	8.4%	599	13.7%
Divorced	22,563	19.9%	876	20.0%
Widowed	1,308	1.2%	92	2.1%
Live w/Partner	6,471	5.7%	348	7.9%
Married	29,879	26.3%	1,108	25.3%

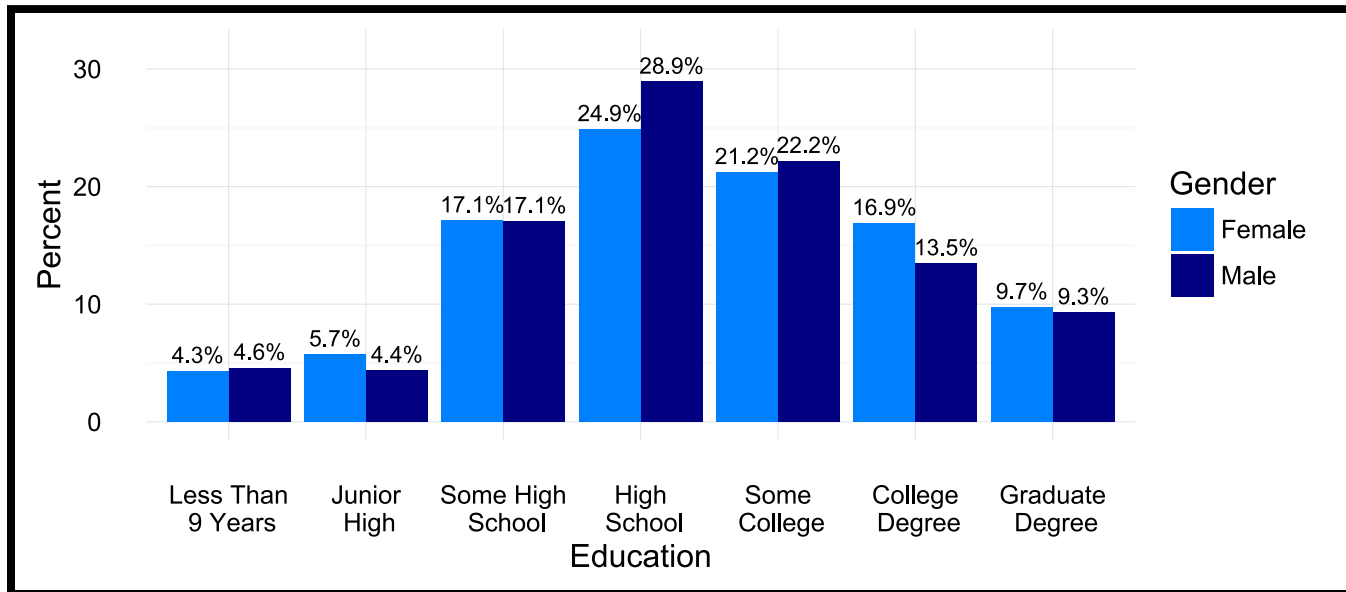


Adult - Religion

Religion	Male Counts	Male Percent	Female Counts	Female Percent
Roman Catholic	24,021	21.1%	750	17.1%
Jewish	1,837	1.6%	70	1.6%
Muslim	1,171	1.0%	37	0.8%
Pentecostal	6,534	5.8%	283	6.5%
Baptist	20,912	18.4%	834	19.0%
Episcopal	1,547	1.4%	81	1.8%
Methodist	4,851	4.3%	202	4.6%
Lutheran	4,049	3.6%	158	3.6%
Mormon	2,389	2.1%	118	2.7%
Eastern Orthodox	342	0.3%	33	0.8%
Presbyterian	1,612	1.4%	56	1.3%
Other	15,737	13.9%	652	14.9%
None	27,350	24.1%	1,087	24.8%
Atheist	1,097	1.0%	19	0.4%

Adult - Education

Education	Male Counts	Male Percent	Female Counts	Female Percent
Less Than 9 Years	5,212	4.6%	189	4.3%
Junior High	4,965	4.4%	251	5.7%
Some High School	19,374	17.1%	750	17.1%
High School	32,841	28.9%	1,090	24.9%
Some College	25,182	22.2%	930	21.2%
College Degree	15,300	13.5%	740	16.9%
Graduate Degree	10,576	9.3%	427	9.7%

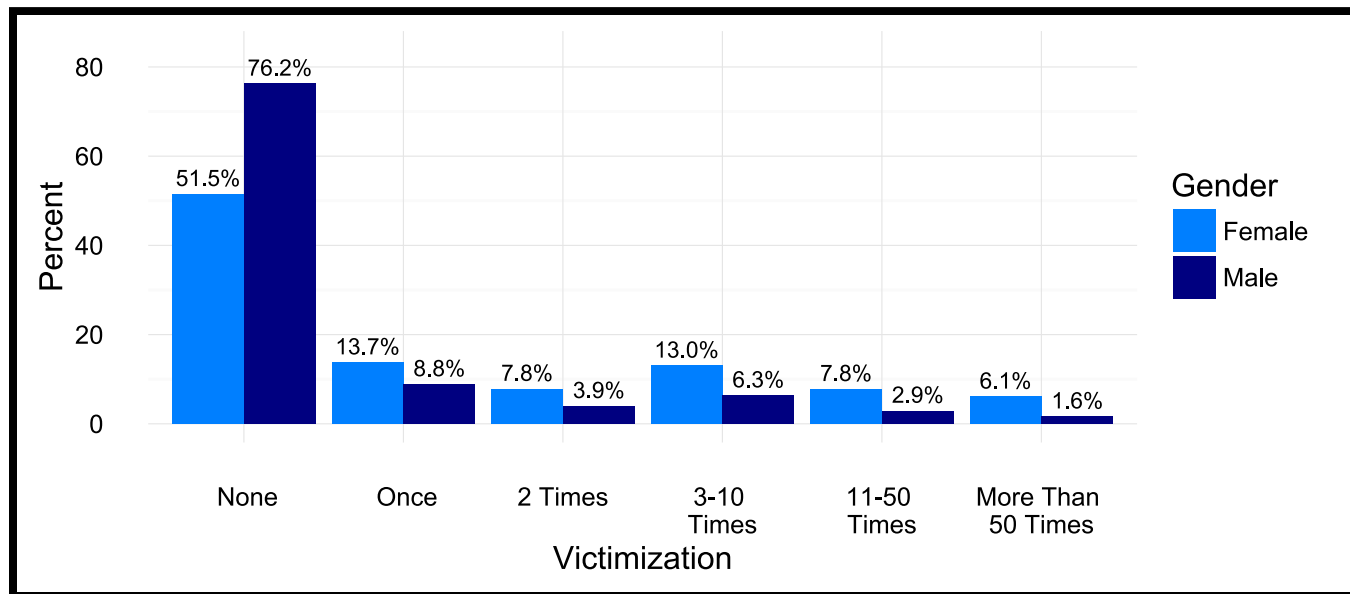


Adult - Income

Income	Male Counts	Male Percent	Female Counts	Female Percent
Under \$2K	15,556	13.7%	484	11.0%
\$2K to \$15K	11,879	10.5%	560	12.8%
\$15K to \$25K	20,699	18.2%	1,092	24.9%
\$25K to \$40K	17,018	15.0%	662	15.1%
\$40K to \$60K	16,185	14.2%	523	11.9%
\$60K to \$150K	12,949	11.4%	403	9.2%
\$150K to \$400K	15,387	13.5%	471	10.7%
\$400K +	3,020	2.7%	127	2.9%
None	574	0.5%	43	1.0%

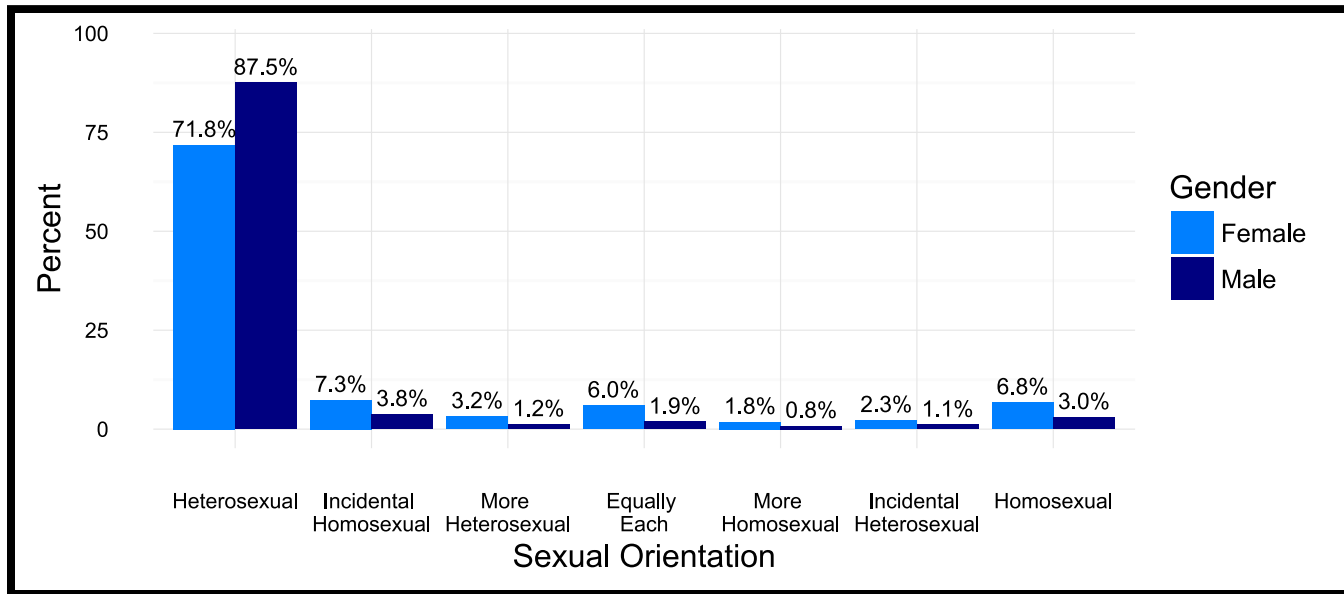
Adult - Victimization

Victimization	Male Counts	Male Percent	Female Counts	Female Percent
None	86,587	76.2%	2,256	51.5%
Once	10,049	8.8%	602	13.7%
2 Times	4,485	3.9%	342	7.8%
3-10 Times	7,201	6.3%	570	13.0%
11-50 Times	3,289	2.9%	340	7.8%
More Than 50 Times	1,838	1.6%	266	6.1%



Adult - Sexual Orientation - Kinsey Scale

Sexual Orientation	Male Counts	Male Percent	Female Counts	Female Percent
Heterosexual	99,411	87.5%	3,146	71.8%
Incidental Homosexual	4,270	3.8%	322	7.3%
More Heterosexual	1,385	1.2%	142	3.2%
Equally Each	2,113	1.9%	262	6.0%
More Homosexual	930	0.8%	80	1.8%
Incidental Heterosexual	1,257	1.1%	99	2.3%
Homosexual	3,430	3.0%	296	6.8%



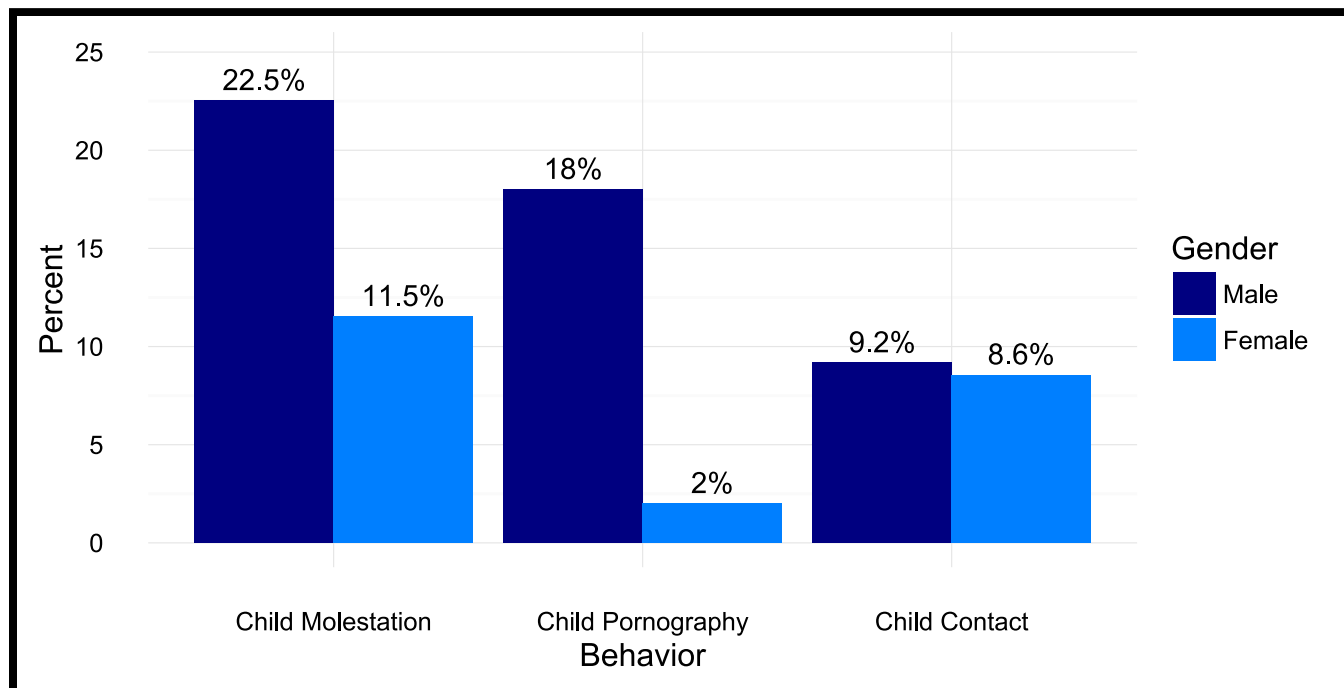
Adult - Problematic Sexual Behaviors Group 1

Behavior	Male Counts	Male Percent	Female Counts	Female Percent
Child Molestation	25,573	22.5%	505	11.5%
Child Pornography	4,702	18%	18	2%
Child Contact	2,395	9.2%	77	8.6%

NOTE 1: Child Pornography is the use of pornography of minors.

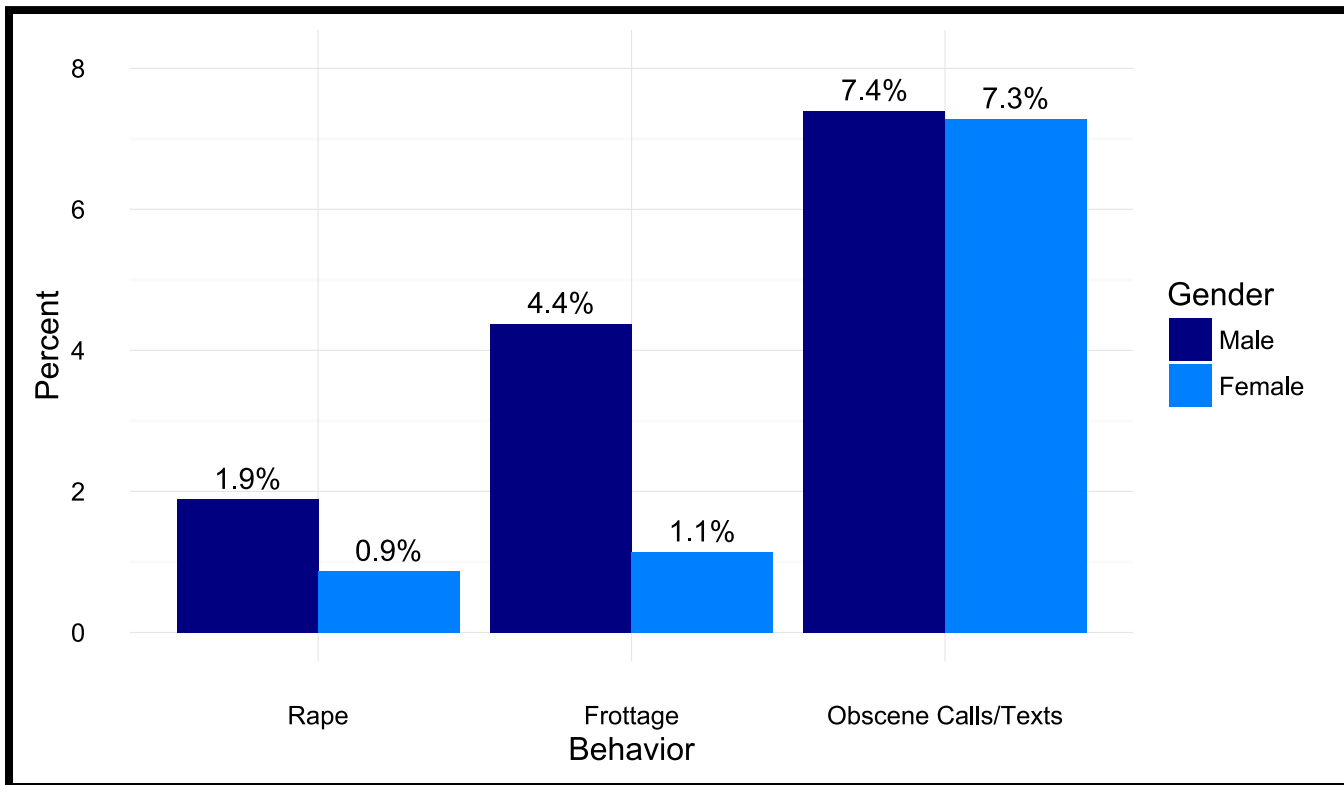
NOTE 2: Child Contact is the communicating with or meeting for sexual purposes.

NOTE 3: Child Contact and Child Pornography counts are smaller because these behaviors were introduced in the AASI-3.



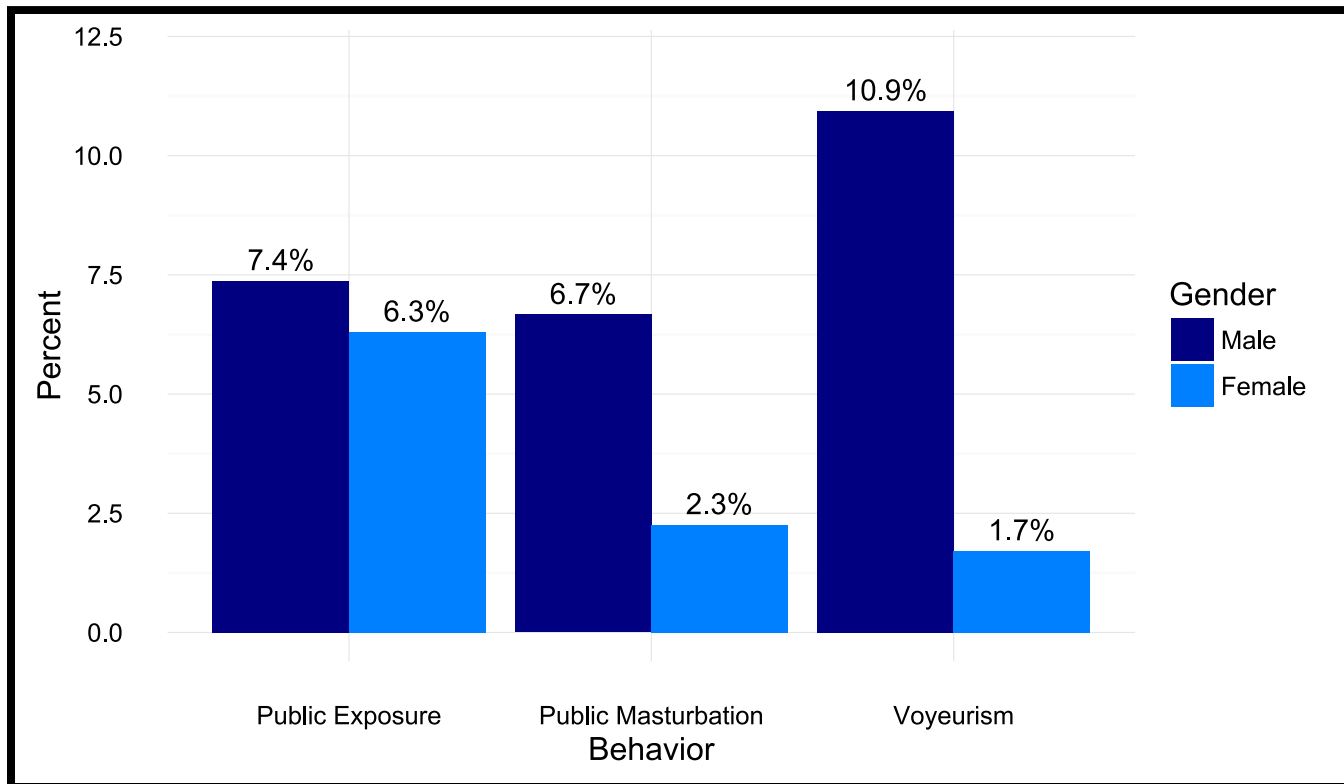
Adult - Problematic Sexual Behaviors Group 2

Behavior	Male Counts	Male Percent	Female Counts	Female Percent
Rape	2,142	1.9%	38	0.9%
Frottage	4,973	4.4%	50	1.1%
Obscene Calls/Texts	8,398	7.4%	319	7.3%



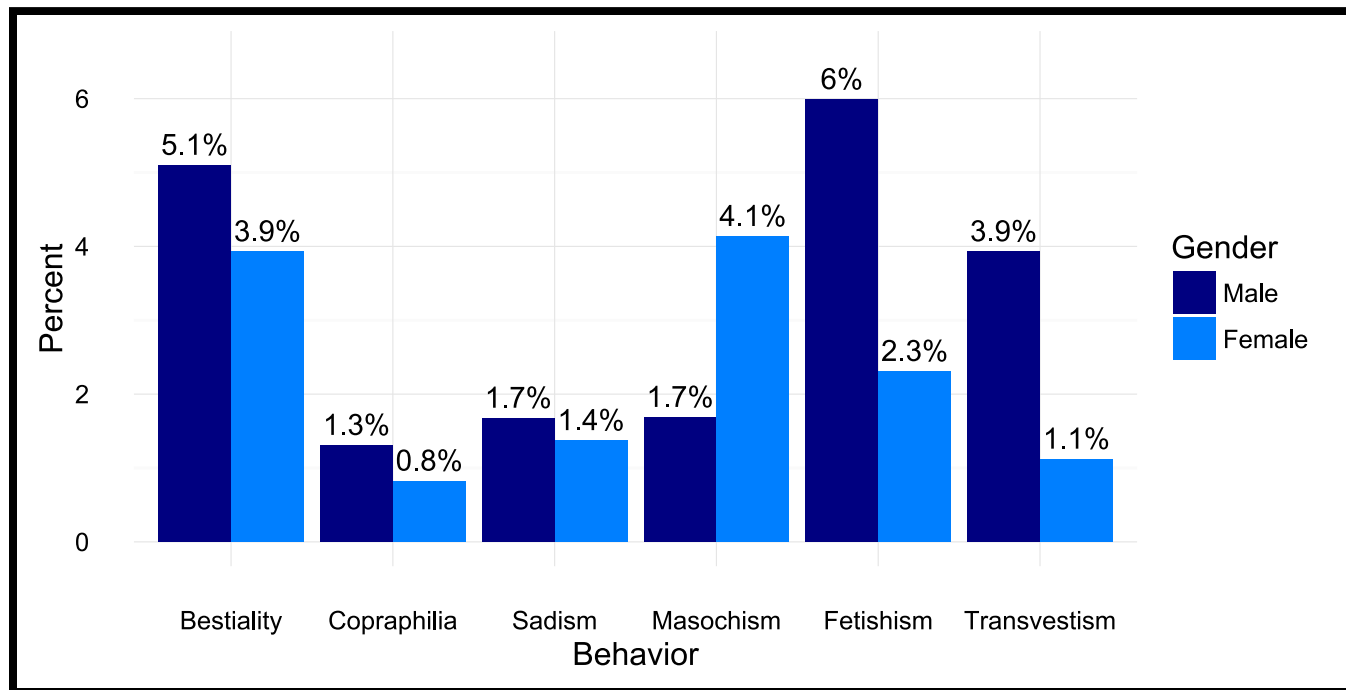
Adult - Problematic Sexual Behaviors Group 3

Behavior	Male Counts	Male Percent	Female Counts	Female Percent
Public Exposure	8,374	7.4%	276	6.3%
Public Masturbation	7,570	6.7%	99	2.3%
Voyeurism	12,421	10.9%	75	1.7%



Adult - Problematic Sexual Behaviors Group 4

Behavior	Male Counts	Male Percent	Female Counts	Female Percent
Bestiality	5,787	5.1%	172	3.9%
Copraphilia	1,482	1.3%	36	0.8%
Sadism	1,900	1.7%	60	1.4%
Masochism	1,912	1.7%	181	4.1%
Fetishism	6,797	6%	101	2.3%
Transvestism	4,459	3.9%	49	1.1%

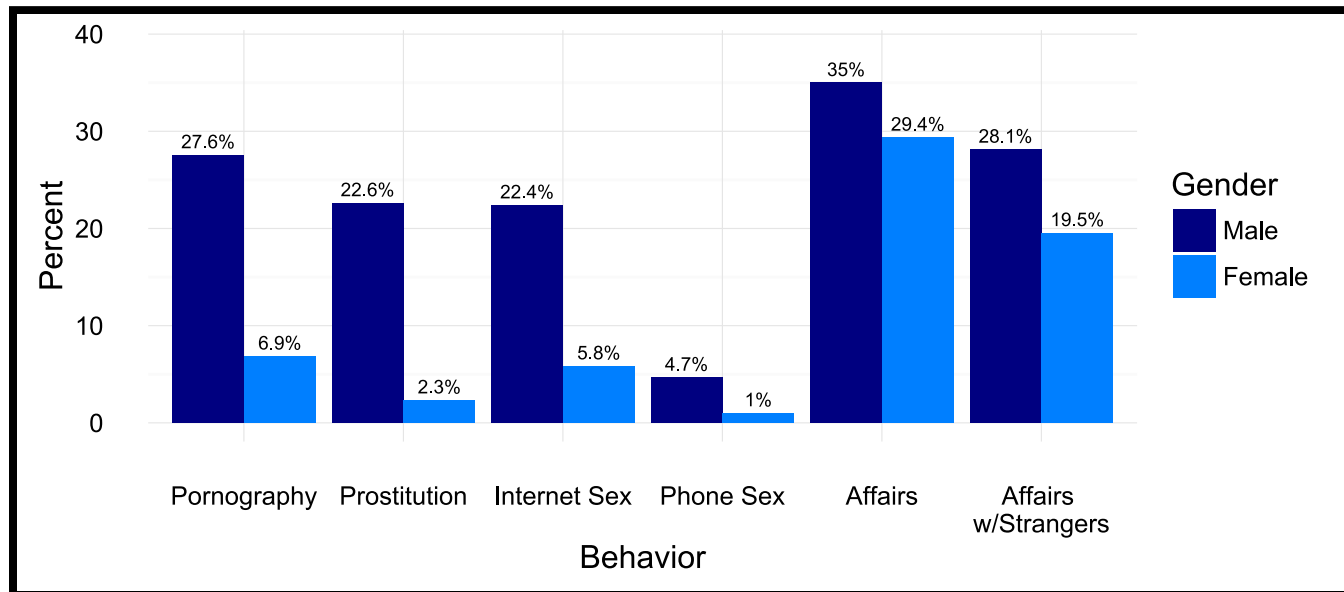


Adult - Problematic Sexual Behaviors Group 5

Behavior	Male Counts	Male Percent	Female Counts	Female Percent
Pornography	31,289	27.6%	300	6.9%
Prostitution	25,683	22.6%	102	2.3%
Internet Sex	14,521	22.4%	134	5.8%
Phone Sex	5,299	4.7%	44	1%
Affairs	39,719	35%	1,286	29.4%
Affairs w/Strangers	31,938	28.1%	856	19.5%

NOTE 1: Prostitution is the use of prostitutes.

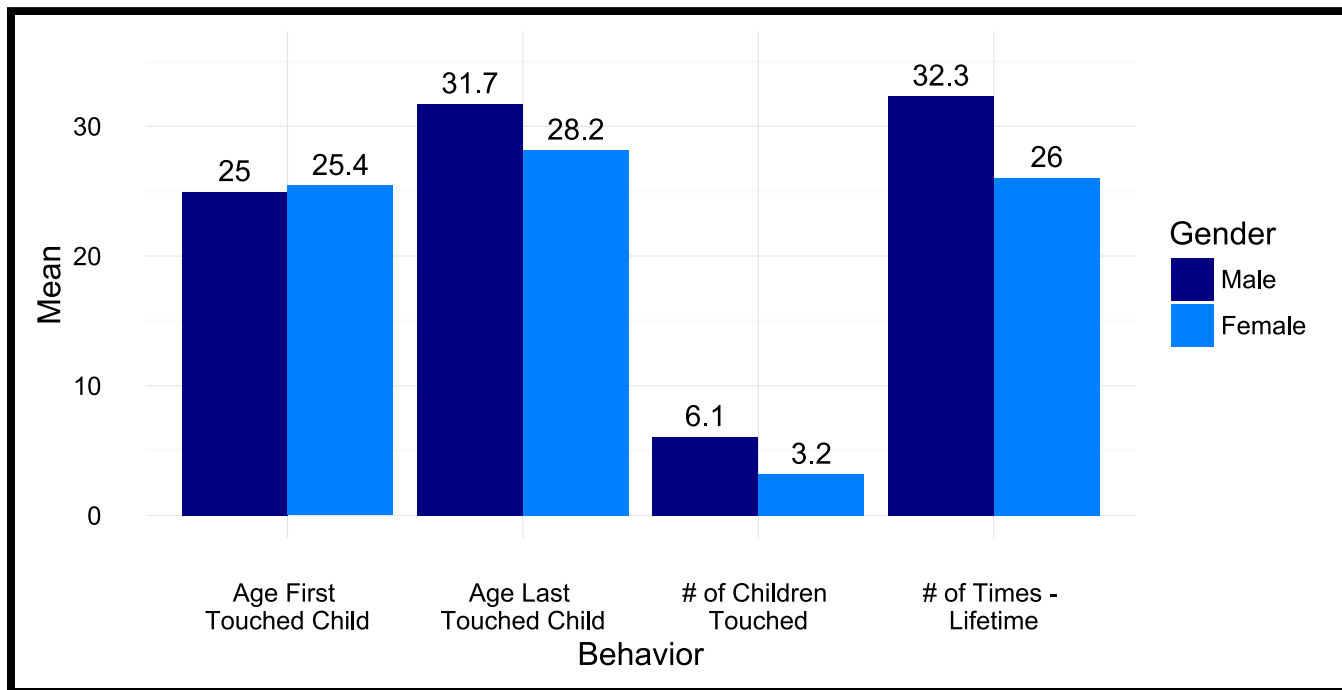
NOTE 2: Internet Sex is the use of the internet for sexual purpose.



Adult - Child Sexual Abusers

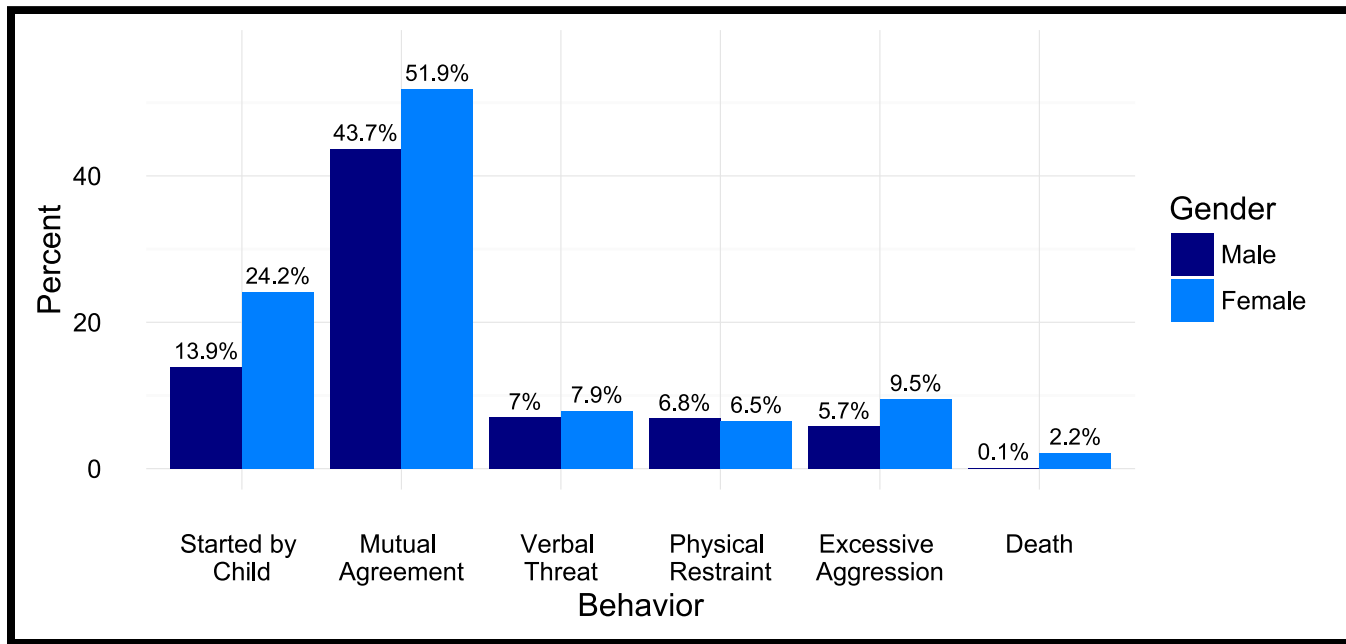
Onset, End, # of Children and # of Times

Variable	Male Mean	Male Median	Female Mean	Female Median
Age First Touched Child	25.0	22.0	25.4	24.0
Age Last Touched Child	31.7	31.0	28.2	27.0
# of Children Touched	6.1	2.0	3.2	1.0
# of Times - Lifetime	32.3	5.0	26.0	3.0



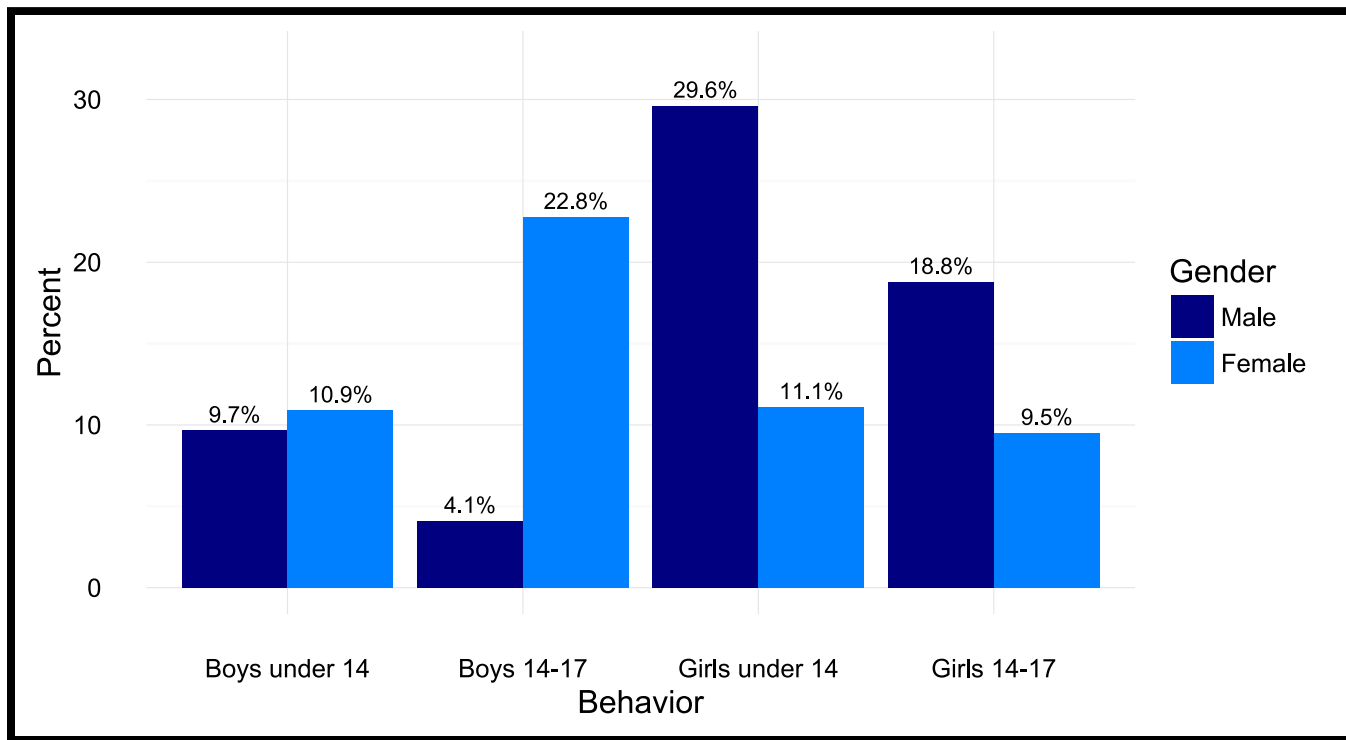
Adult - Child Sexual Abusers - Amount of Force Used

Behavior	Male Counts	Male Percent	Female Counts	Female Percent
Started by Child	3,553	13.9%	122	24.2%
Mutual Agreement	11,178	43.7%	262	51.9%
Verbal Threat	1,786	7%	40	7.9%
Physical Restraint	1,748	6.8%	33	6.5%
Excessive Aggression	1,468	5.7%	48	9.5%
Death	33	0.1%	11	2.2%



Adult - Child Sexual Abusers - Gender and Age of Victims

Behavior	Male Counts	Male Percent	Female Counts	Female Percent
Boys under 14	2,470	9.7%	55	10.9%
Boys 14-17	1,048	4.1%	115	22.8%
Girls under 14	7,573	29.6%	56	11.1%
Girls 14-17	4,803	18.8%	48	9.5%

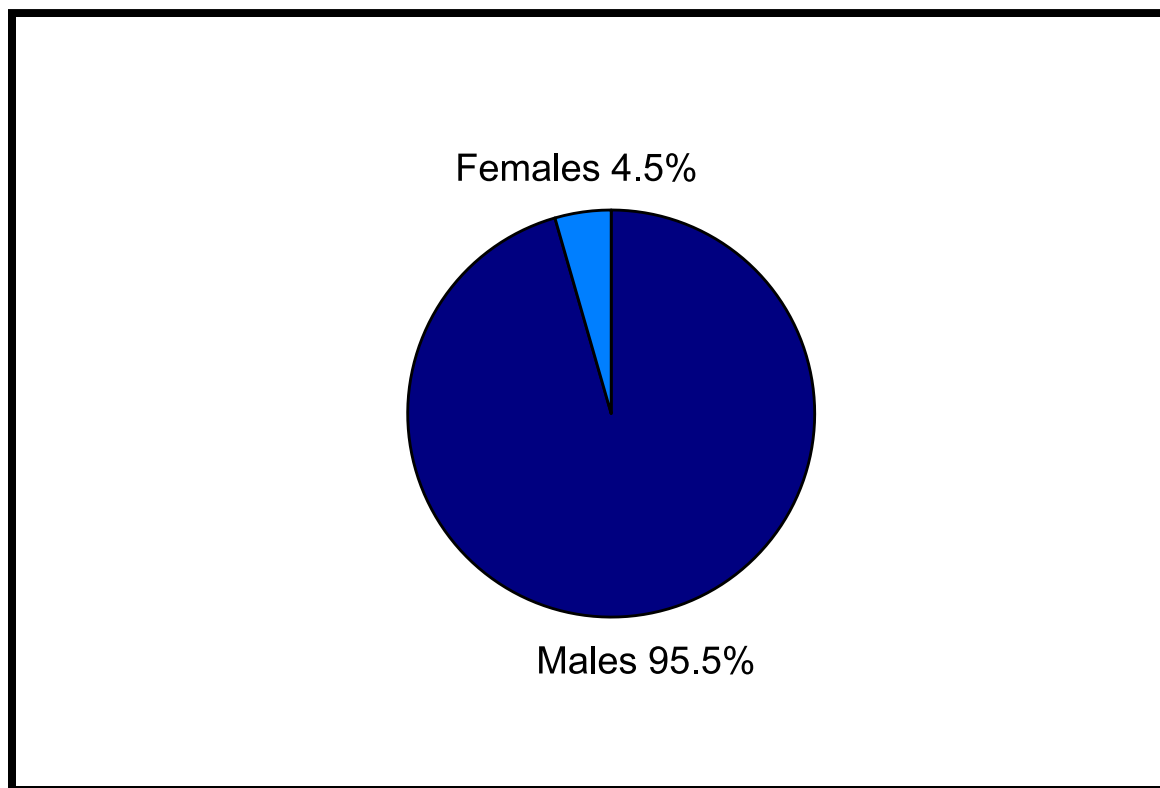


Adult - Child Sexual Abusers - Relationship to Victims

Behavior	Male Counts	Male Percent	Female Counts	Female Percent
Biological Children	3,206	12.5%	65	12.9%
Stepchildren or Children of Live-in Partner	5,150	20.1%	43	8.5%
Foster Children	228	0.9%	19	3.8%
Adopted Children	583	2.3%	11	2.2%
Grandchildren	1,044	4.1%	17	3.4%
Younger Brothers & Sisters	3,008	11.8%	52	10.3%
Nieces & Nephews	3,762	14.7%	93	18.4%
Children of Neighbors or Other Acquaintances	10,258	40.1%	195	38.6%
Children Left in My Care by Organization	1,074	4.2%	61	12.1%
Strangers	3,842	15%	44	8.7%
Children Who I Teach	112	1.9%	15	11.7%
Children Who I coach or Train	88	1.5%	4	3.1%
Children Who Are Patients or Clients	23	0.4%	1	0.8%
Children Who I Connect with in a Religious Context	117	2%	1	0.8%

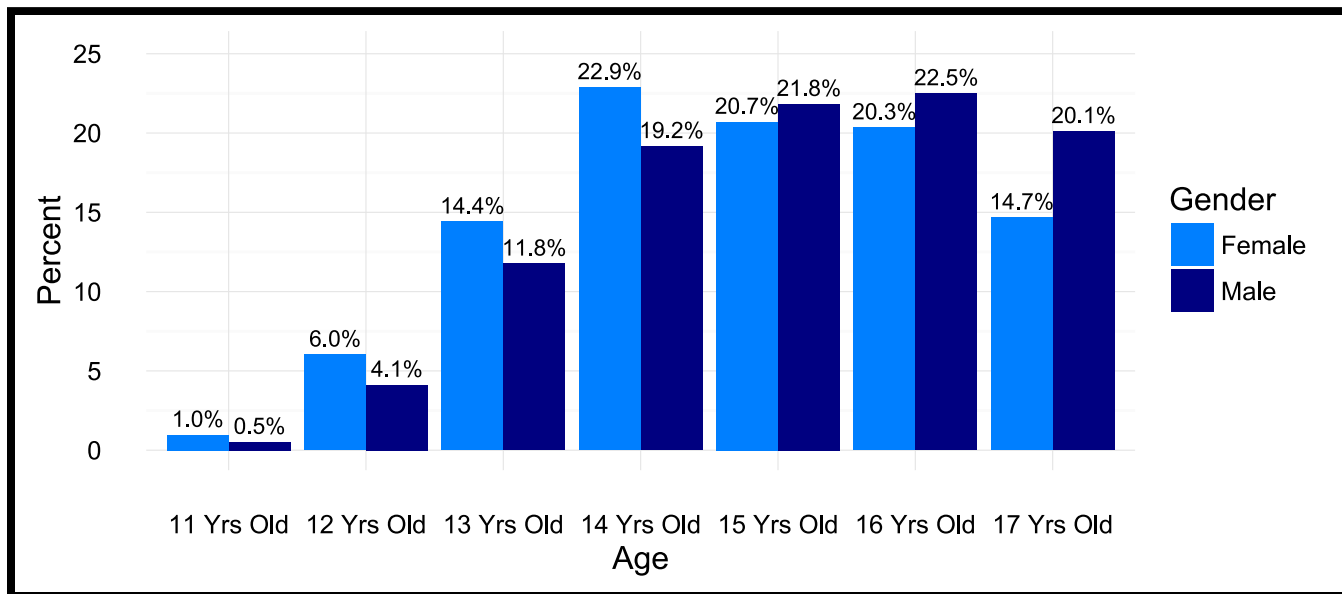
Adolescent - Gender

Male Counts	Male Percent	Female Counts	Female Percent
24,526	95.5%	1,145	4.5%



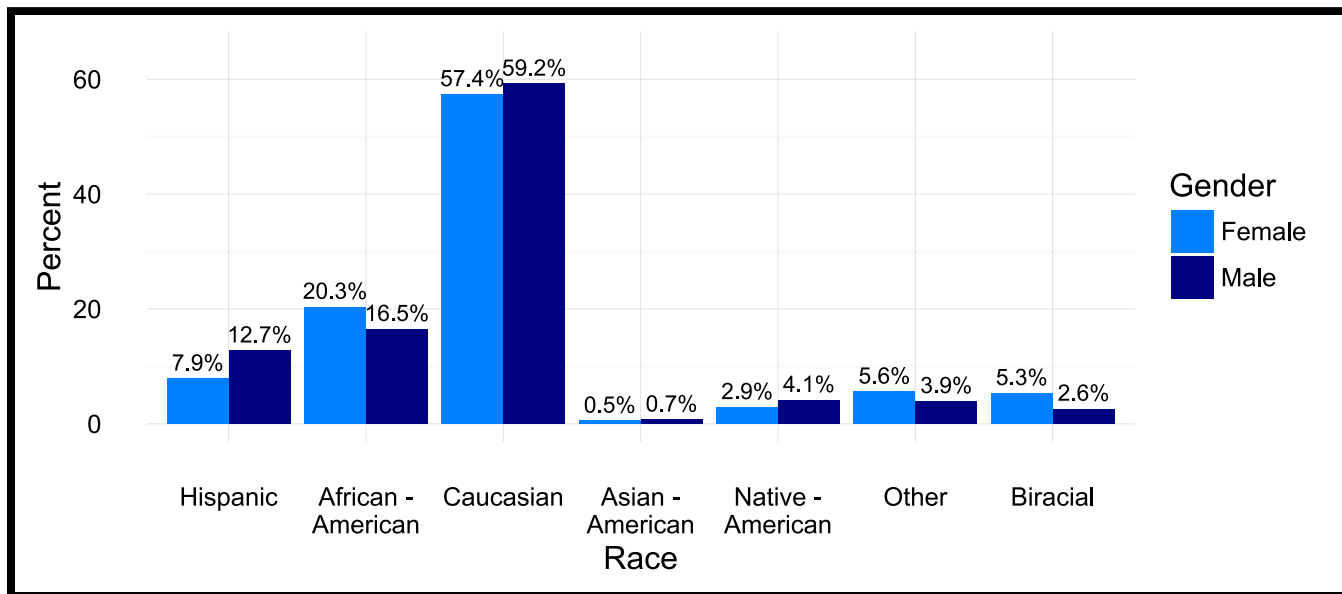
Adolescent - Age

Age	Male Counts	Male Percent	Female Counts	Female Percent
11 Yrs Old	127	0.5%	11	1.0%
12 Yrs Old	1,010	4.1%	69	6.0%
13 Yrs Old	2,884	11.8%	165	14.4%
14 Yrs Old	4,701	19.2%	262	22.9%
15 Yrs Old	5,353	21.8%	237	20.7%
16 Yrs Old	5,518	22.5%	233	20.3%
17 Yrs Old	4,933	20.1%	168	14.7%



Adolescent - Race

Race	Male Counts	Male Percent	Female Counts	Female Percent
Hispanic	3,126	12.7%	90	7.9%
African - American	4,045	16.5%	233	20.3%
Caucasian	14,523	59.2%	657	57.4%
Asian - American	178	0.7%	6	0.5%
Native - American	1,013	4.1%	33	2.9%
Other	963	3.9%	64	5.6%
Biracial	639	2.6%	61	5.3%

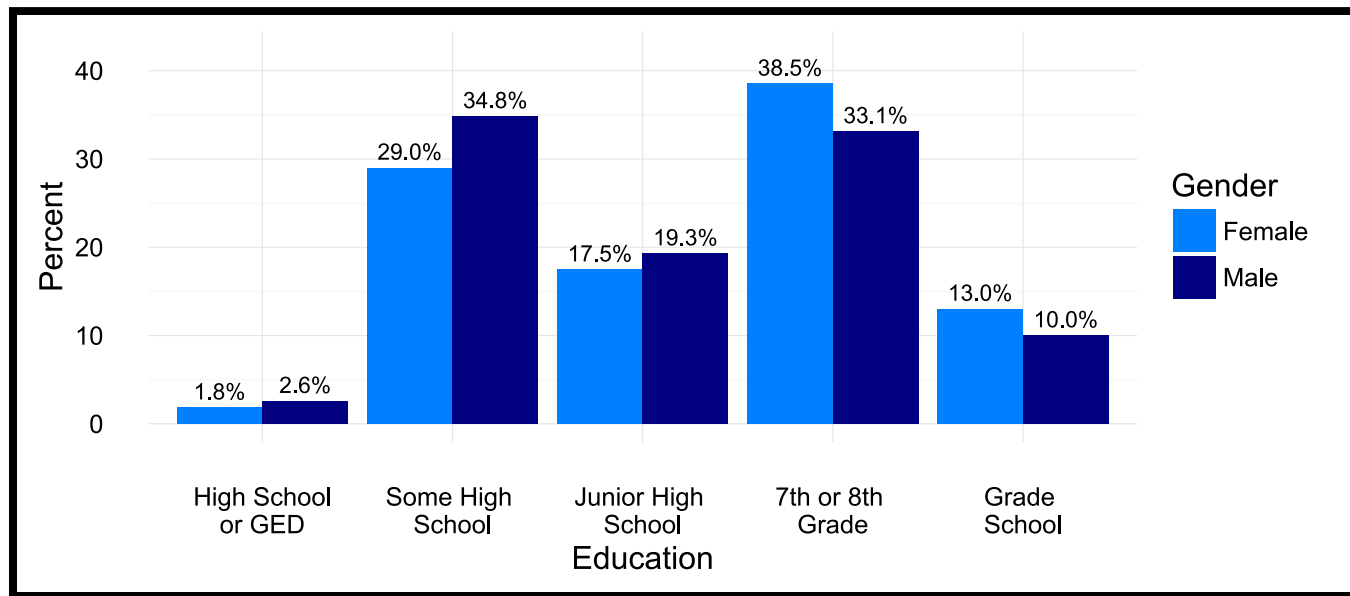


Adolescent - Religion

Religion	Male Counts	Male Percent	Female Counts	Female Percent
Roman Catholic	3,699	15.1%	114	10.0%
Jewish	269	1.1%	7	0.6%
Muslim	206	0.8%	7	0.6%
Pentecostal	692	2.8%	39	3.4%
Baptist	5,032	20.5%	295	25.8%
Episcopal	158	0.6%	5	0.4%
Methodist	814	3.3%	46	4.0%
Lutheran	679	2.8%	47	4.1%
Mormon	601	2.5%	22	1.9%
Eastern Orthodox	39	0.2%	0	0.0%
Presbyterian	2,391	9.7%	95	8.3%
Other	6,592	26.9%	304	26.6%
None	2,958	12.1%	151	13.2%
Atheist	328	1.3%	11	1.0%

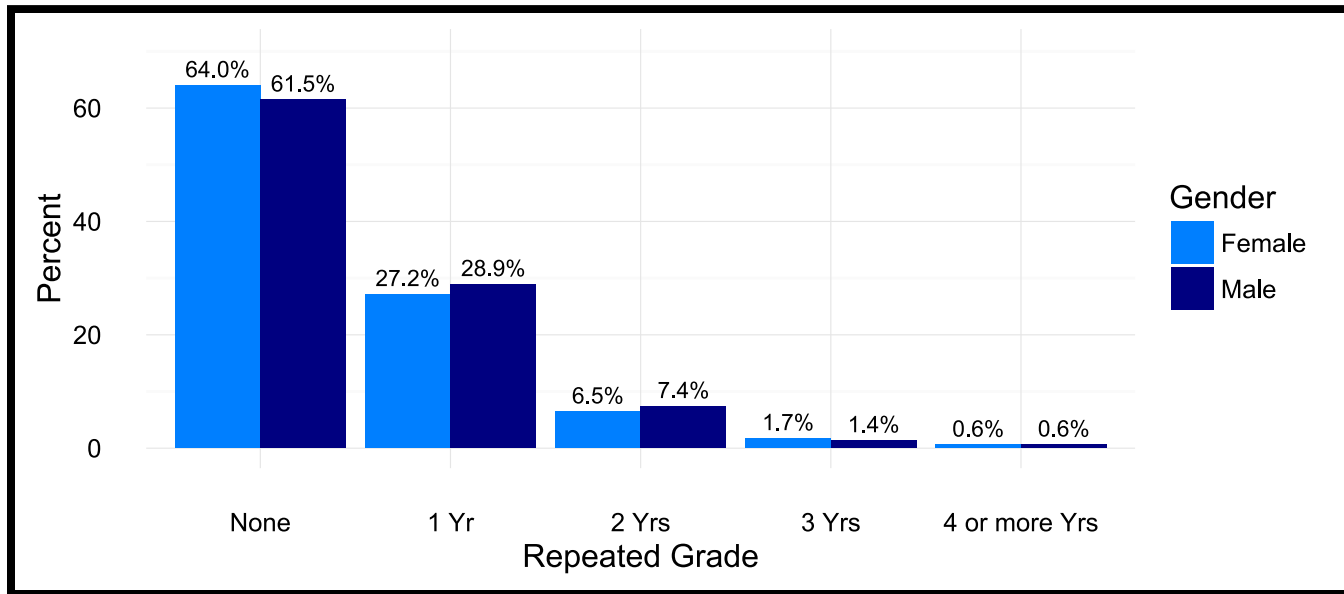
Adolescent - Education Level

Education	Male Counts	Male Percent	Female Counts	Female Percent
High School or GED	630	2.6%	21	1.8%
Some High School	8,543	34.8%	332	29.0%
Junior High School	4,731	19.3%	200	17.5%
7th or 8th Grade	8,125	33.1%	441	38.5%
Grade School	2,454	10.0%	149	13.0%



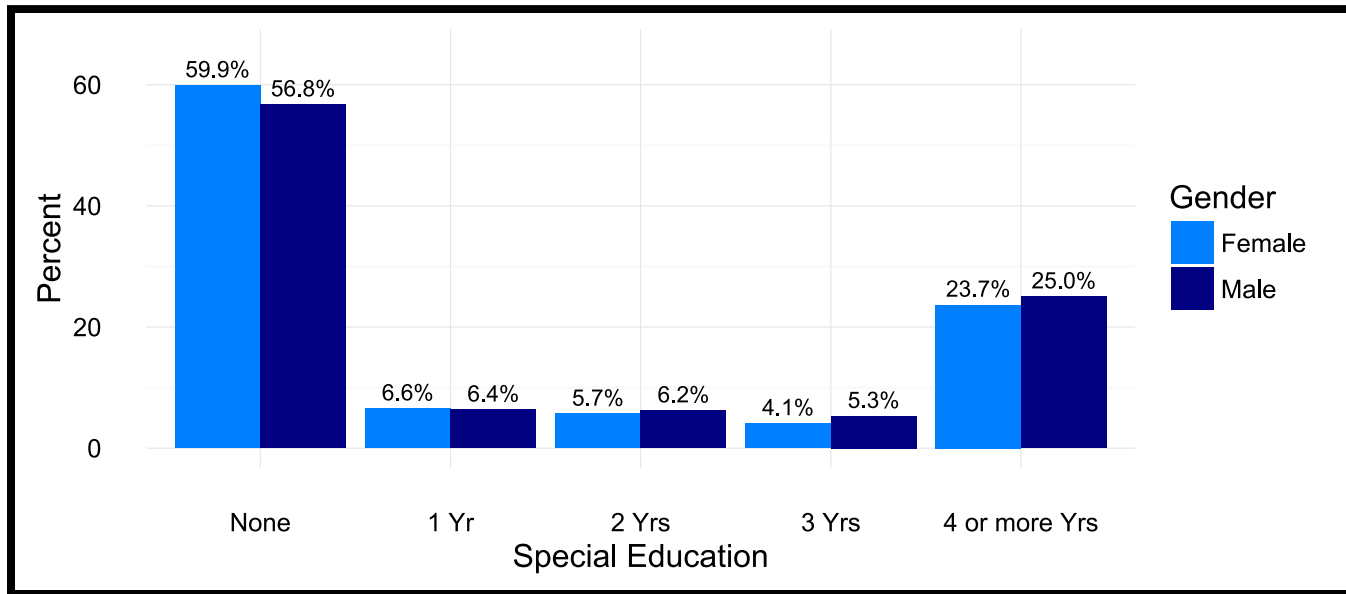
Adolescent - Repeated Grade

Repeated Grade	Male Counts	Male Percent	Female Counts	Female Percent
None	15,082	61.5%	733	64.0%
1 Yr	7,094	28.9%	311	27.2%
2 Yrs	1,816	7.4%	74	6.5%
3 Yrs	338	1.4%	20	1.7%
4 or more Yrs	155	0.6%	7	0.6%



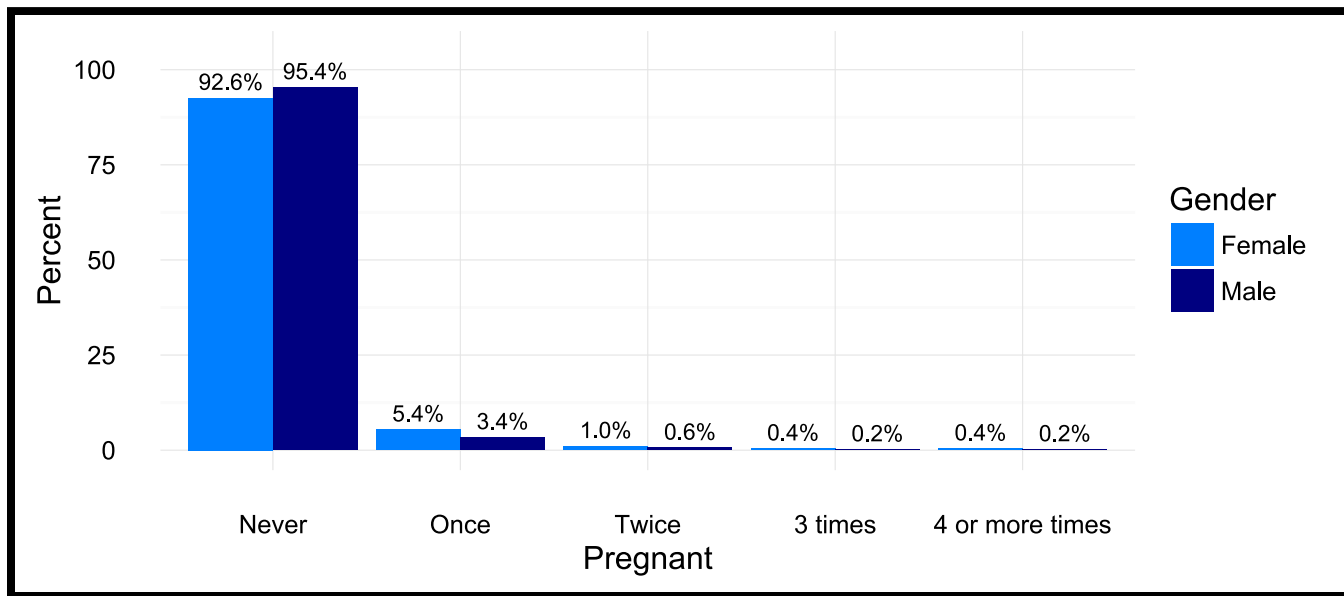
Adolescent - Special Education

Special Education	Male Counts	Male Percent	Female Counts	Female Percent
None	13,919	56.8%	686	59.9%
1 Yr	1,562	6.4%	75	6.6%
2 Yrs	1,525	6.2%	65	5.7%
3 Yrs	1,300	5.3%	47	4.1%
4 or more Yrs	6,141	25.0%	271	23.7%



Adolescent - Impregnated Girl/Times Pregnant

Pregnant	Male Counts	Male Percent	Female Counts	Female Percent
Never	23,391	95.4%	1,060	92.6%
Once	829	3.4%	62	5.4%
Twice	155	0.6%	12	1.0%
3 times	47	0.2%	5	0.4%
4 or more times	51	0.2%	5	0.4%

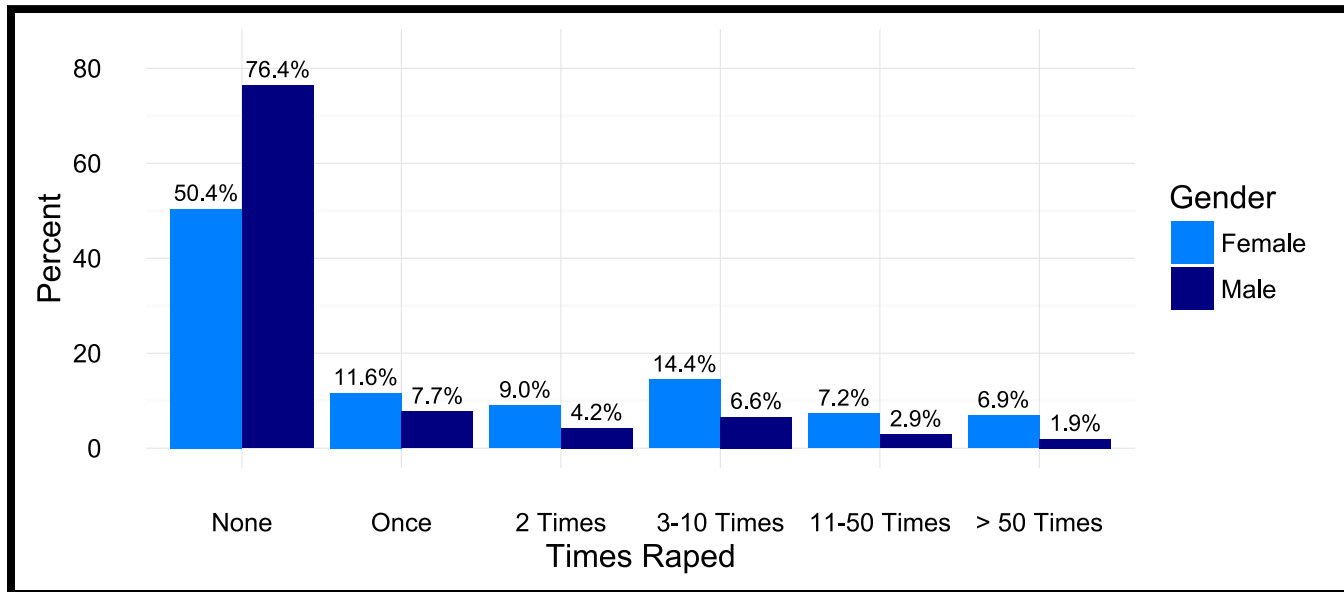


Adolescent - Number of Families Lived With

Families	Male Counts	Male Percent	Female Counts	Female Percent
None	2,121	8.6%	147	12.8%
One	10,446	42.6%	274	23.9%
Two	5,394	22.0%	188	16.4%
Three	2,593	10.6%	167	14.6%
Four	1,355	5.5%	101	8.8%
Five	829	3.4%	75	6.6%
Six	480	2.0%	46	4.0%
Seven	1,261	5.1%	147	12.8%

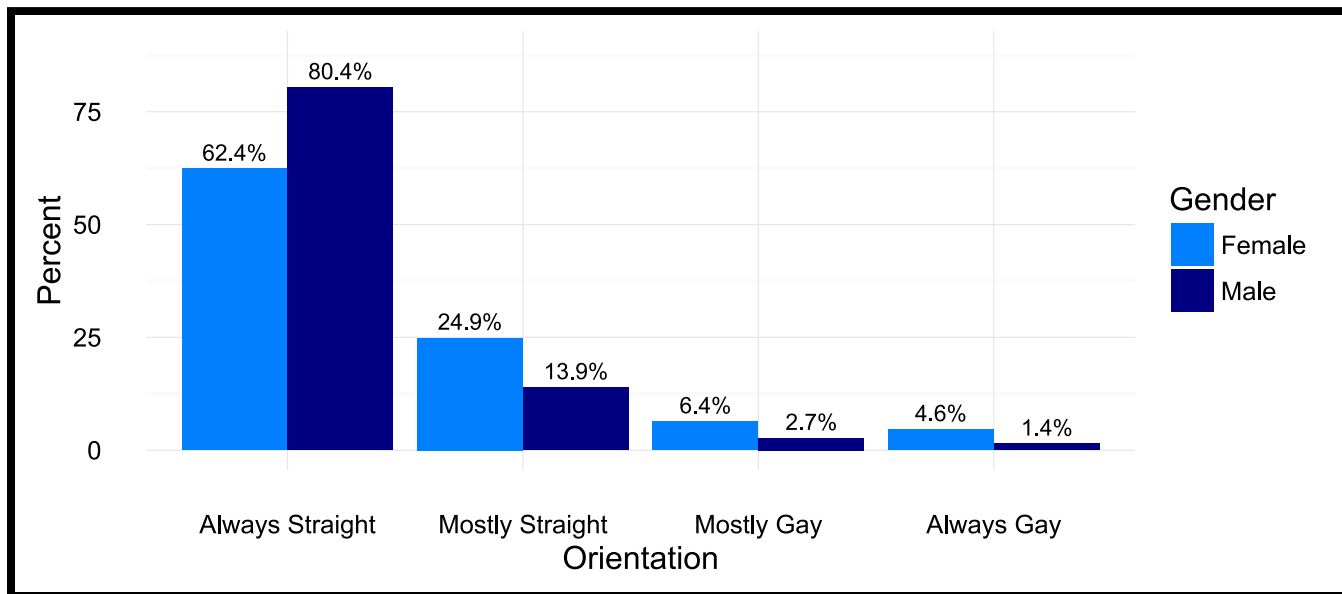
Adolescent - Times Raped

Times Raped	Male Counts	Male Percent	Female Counts	Female Percent
None	18,742	76.4%	577	50.4%
Once	1,886	7.7%	133	11.6%
2 Times	1,033	4.2%	103	9.0%
3-10 Times	1,616	6.6%	165	14.4%
11-50 Times	706	2.9%	83	7.2%
> 50 Times	473	1.9%	79	6.9%



Adolescent - Sexual Orientation

Orientation	Male Counts	Male Percent	Female Counts	Female Percent
Always Straight	19,722	80.4%	714	62.4%
Mostly Straight	3,416	13.9%	285	24.9%
Mostly Gay	659	2.7%	73	6.4%
Always Gay	353	1.4%	53	4.6%

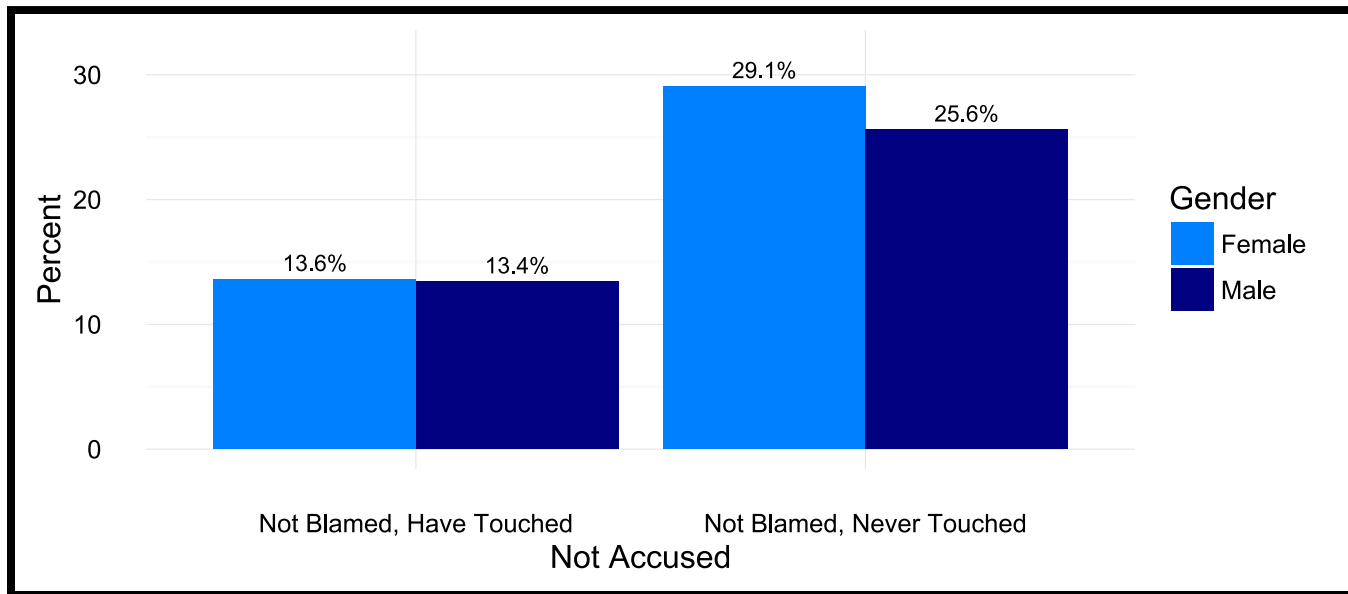


Adolescent - Accused

Behavior	Male Counts	Male Percent	Female Counts	Female Percent
Never Blamed	3,841	15.7%	162	14.1%
Never Near the Kid	735	3%	30	2.6%
Was Near the Kid	1,529	6.2%	94	8.2%
The Kid Wanted Me To	1,039	4.2%	61	5.3%
Just Like They Said	3,139	12.8%	103	9%
Not As Much as They Said	1,451	5.9%	52	4.5%
A Lot More Than They Know	493	2%	18	1.6%

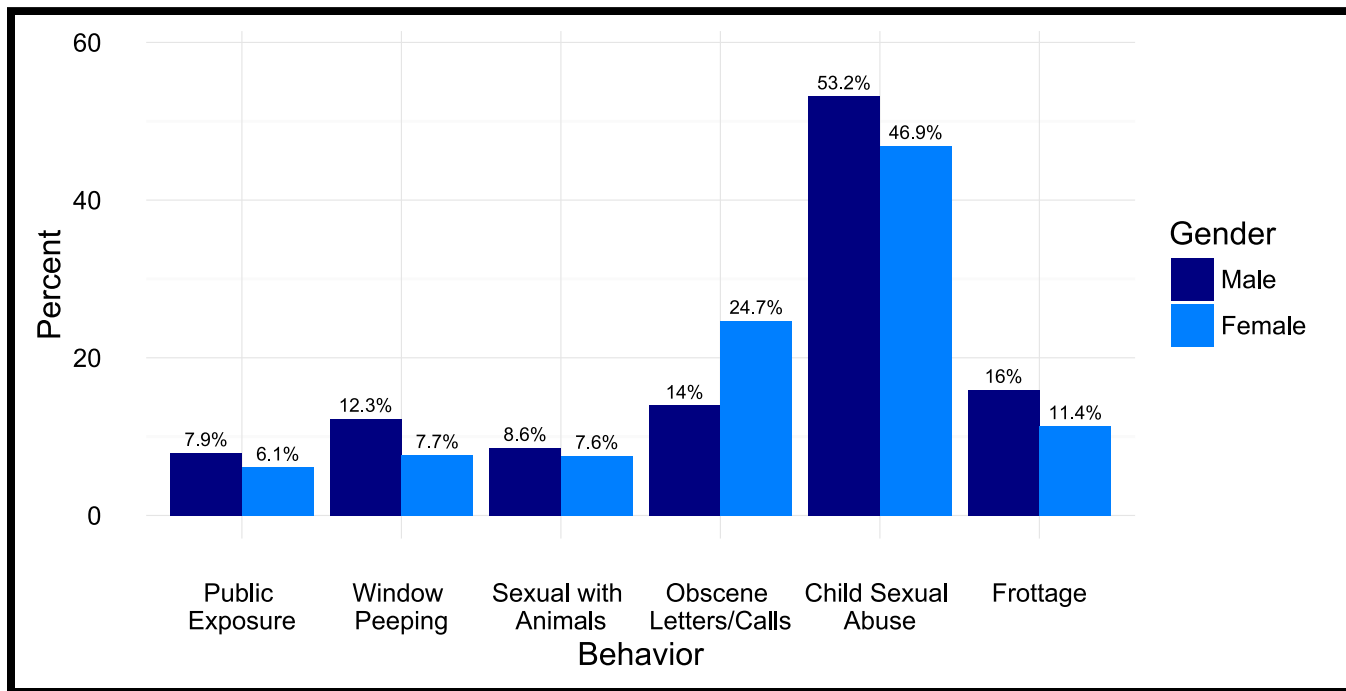
Adolescent - Not Accused

Not Accused	Male Counts	Male Percent	Female Counts	Female Percent
Not Blamed, Have Touched	3,295	13.4%	156	13.6%
Not Blamed, Never Touched	6,280	25.6%	333	29.1%



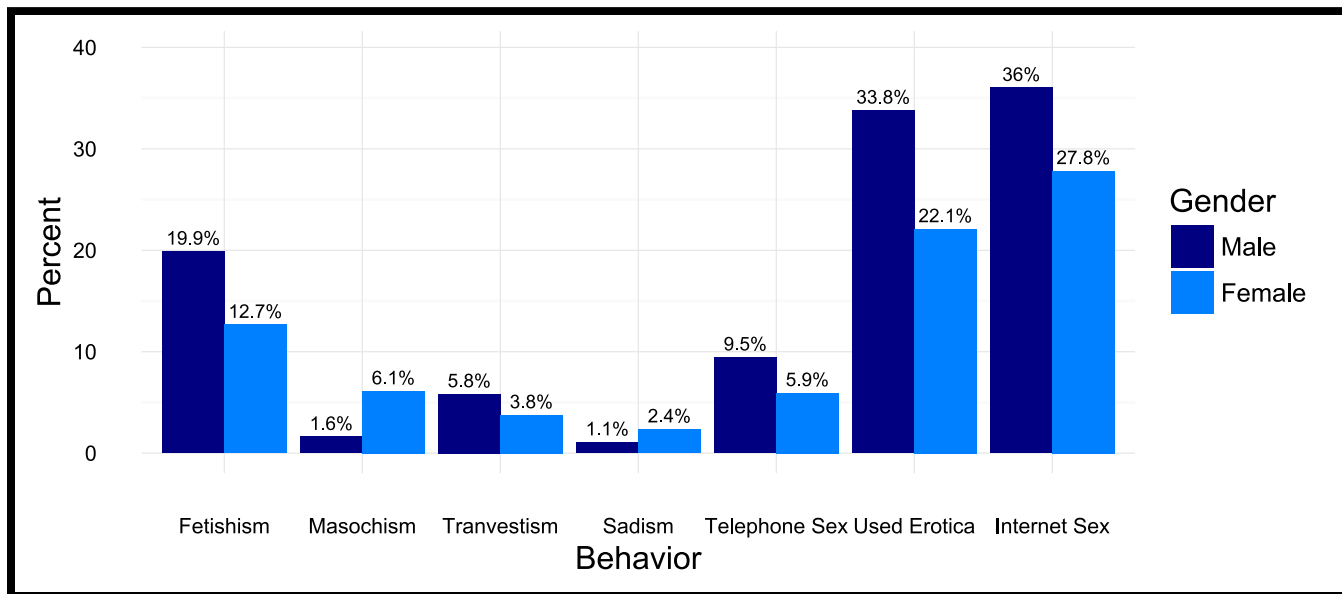
Adolescent - Sexual Behaviors Group 1

Behavior	Male Counts	Male Percent	Female Counts	Female Percent
Public Exposure	1,948	7.9%	70	6.1%
Window Peeping	3,012	12.3%	88	7.7%
Sexual with Animals	2,108	8.6%	87	7.6%
Obscene Letters/Calls	3,420	14%	283	24.7%
Child Sexual Abuse	13,036	53.2%	537	46.9%
Frottage	3,912	16%	130	11.4%



Adolescent - Sexual Behaviors Group 2

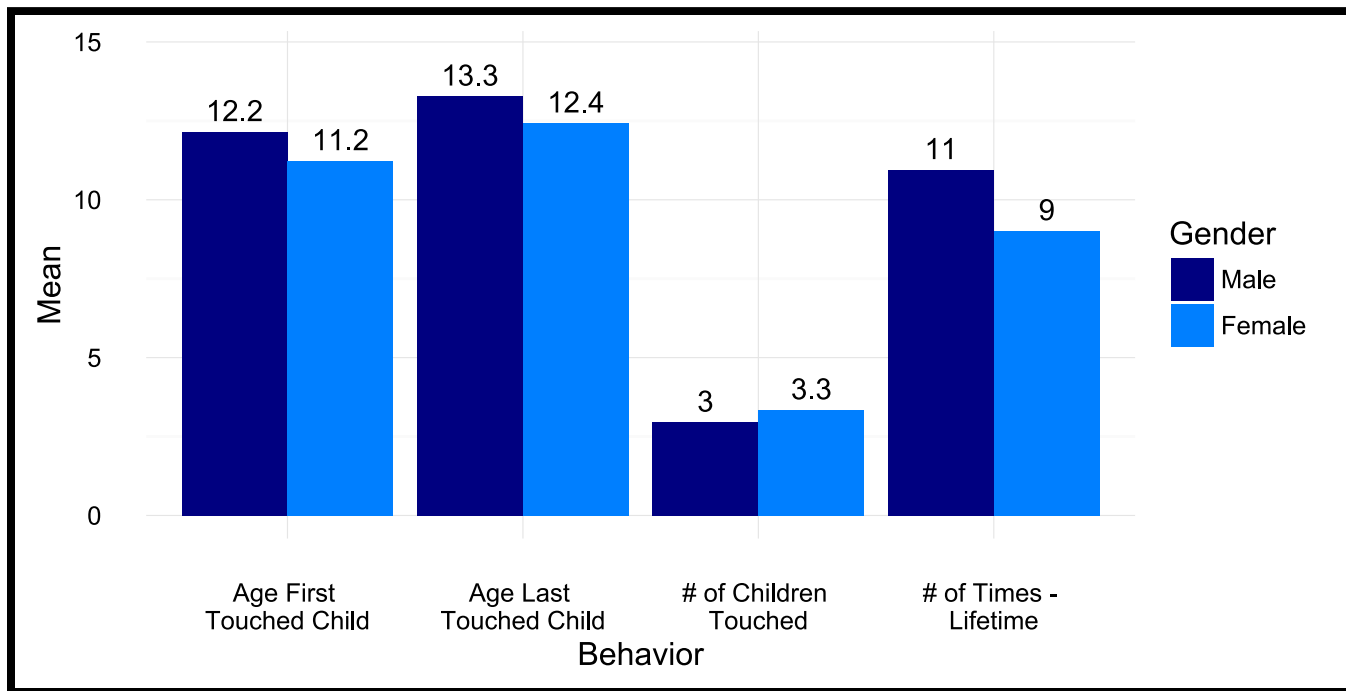
Behavior	Male Counts	Male Percent	Female Counts	Female Percent
Fetishism	4,873	19.9%	145	12.7%
Masochism	396	1.6%	70	6.1%
Tranvestism	1,428	5.8%	43	3.8%
Sadism	265	1.1%	27	2.4%
Telephone Sex	2,317	9.5%	68	5.9%
Used Erotica	8,282	33.8%	253	22.1%
Internet Sex	4,769	36%	187	27.8%



Adolescent - Child Sexual Abusers

Onset, End, # of Children and # of Times

Variable	Male Mean	Male Median	Female Mean	Female Median
Age First Touched Child	12.2	13.0	11.2	12.0
Age Last Touched Child	13.3	13.0	12.4	13.0
# of Children Touched	3.0	1.0	3.3	2.0
# of Times - Lifetime	11.0	3.0	9.0	3.0

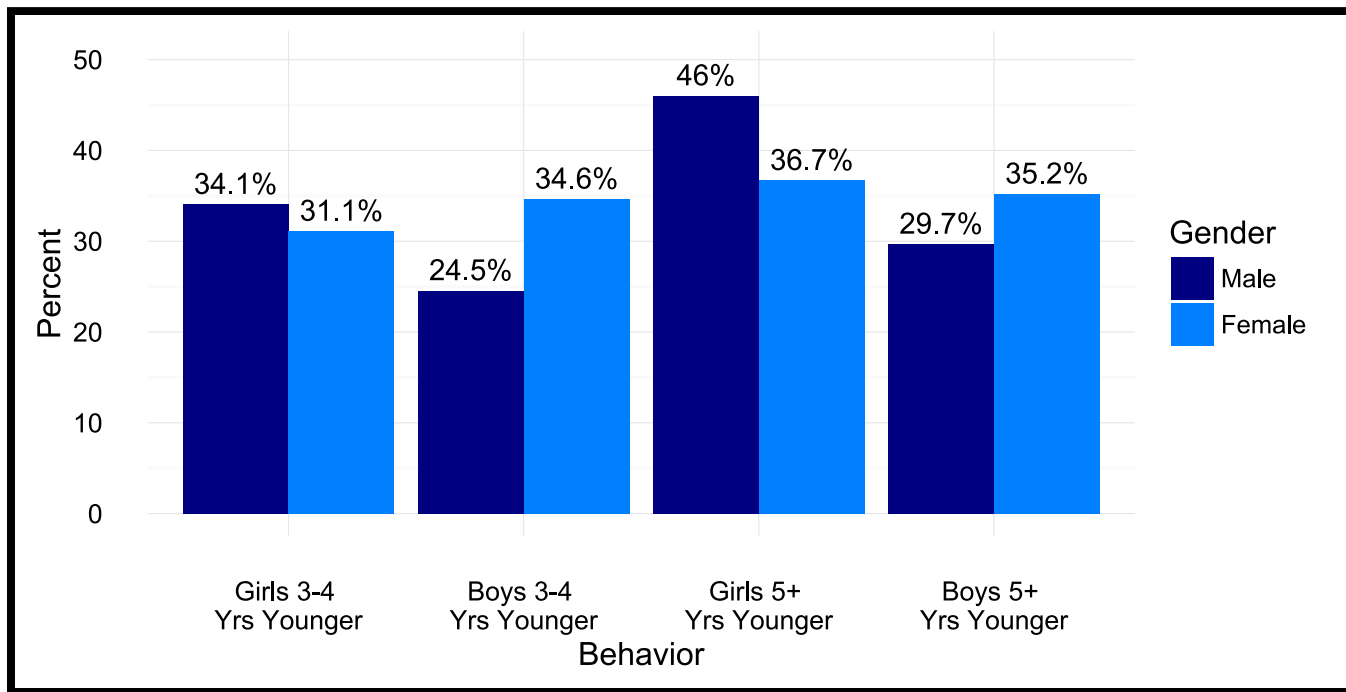


Adolescent - Child Sexual Abusers - Amount of Force Used

Behavior	Male Counts	Male Percent	Female Counts	Female Percent
Initiated by Child	1,589	12.2%	80	14.9%
Mutual Consent	3,345	25.7%	157	29.2%
Promised Toy	3,342	25.6%	95	17.7%
Tricked Kid	3,690	28.3%	114	21.2%
Verbal Threat	933	7.2%	39	7.3%
Physical Restraint	417	3.2%	25	4.7%
Physical Aggression	126	1%	11	2%
Death of Child	15	0.1%	1	0.2%

Adolescent - Child Sexual Abusers - Age & Gender

Behavior	Male Counts	Male Percent	Female Counts	Female Percent
Girls 3-4 Yrs Younger	4,439	34.1%	167	31.1%
Boys 3-4 Yrs Younger	3,200	24.5%	186	34.6%
Girls 5+ Yrs Younger	5,998	46%	197	36.7%
Boys 5+ Yrs Younger	3,868	29.7%	189	35.2%



Adolescent - Child Sexual Abusers - Relationship to Victims

Behavior	Male Counts	Male Percent	Female Counts	Female Percent
Younger Sibling	5,995	46%	261	48.6%
Foster Sibling	732	5.6%	61	11.4%
Other Family	4,033	30.9%	161	30%
Non-Family	4,488	34.4%	175	32.6%

