

Shark Tank Analysis

Total Money Invested(lakhs)

20K

Total Pitches

506

Deal success Rate(%)

56

Average Deal Amount(lakhs)

39.3

Season Number

1

2

3

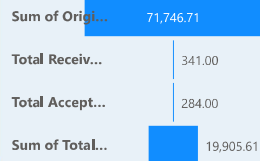
4

Industry

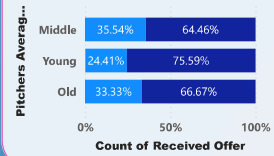
☐ Agriculture

☐ Animal/Pets

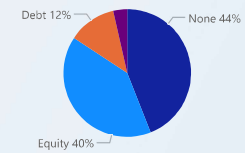
Chart for different Stages



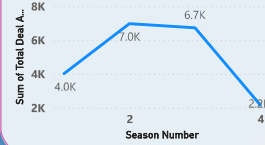
Count of Received Offer by Pitchers Average Age and Received Offer



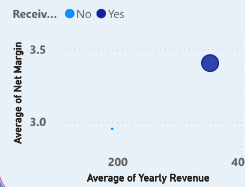
Proportion of each Deal Type



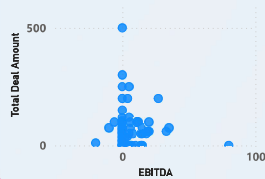
Sum of Total Deal Amount by Season Number



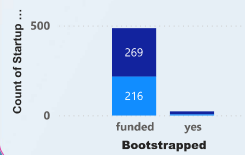
Impact of yearly revenue and net margin on getting funding



EBITDA and Total Deal Amount



Count of Startup Name by Bootstrapped and Accepted Offer



Sum of Total Deal Amount by Pitchers State

