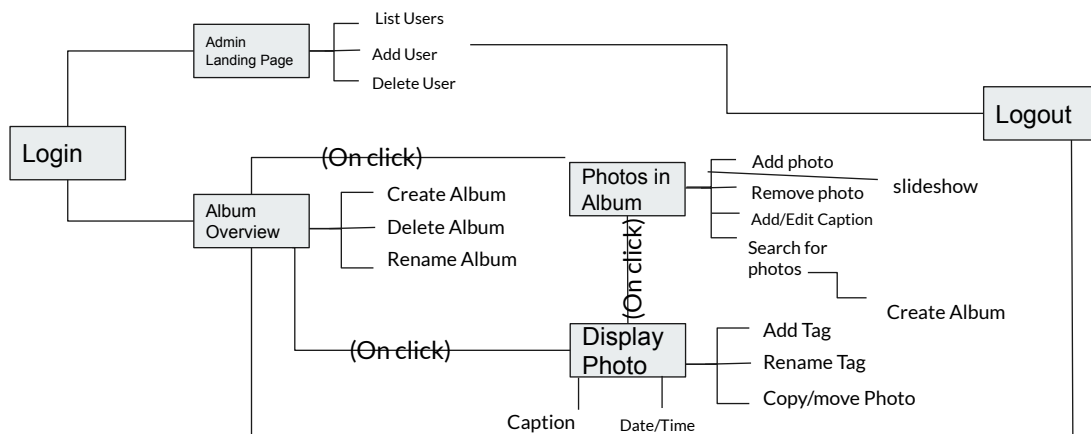


# GUI Storyboard

Anshika Khare & Alay Shah

## Structure Overview



# Login



Hello!

Enter Username

Login

## Admin Side



List/info  
goes here



- Admin can press list users and on the right side all the users will be listed
- Add user lets admin make a user
- Delete user lets admin delete user information
- Logout takes you back to the login page

List Users

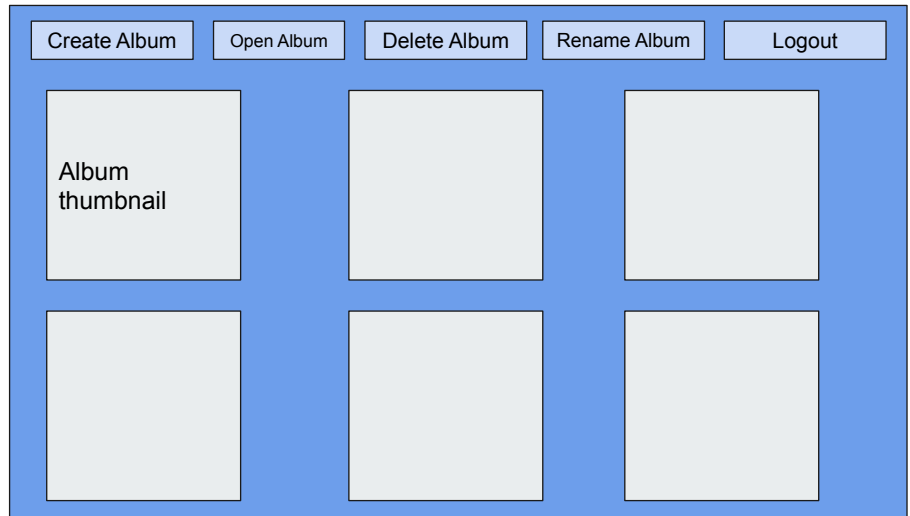
Add User

Delete Users

Logout

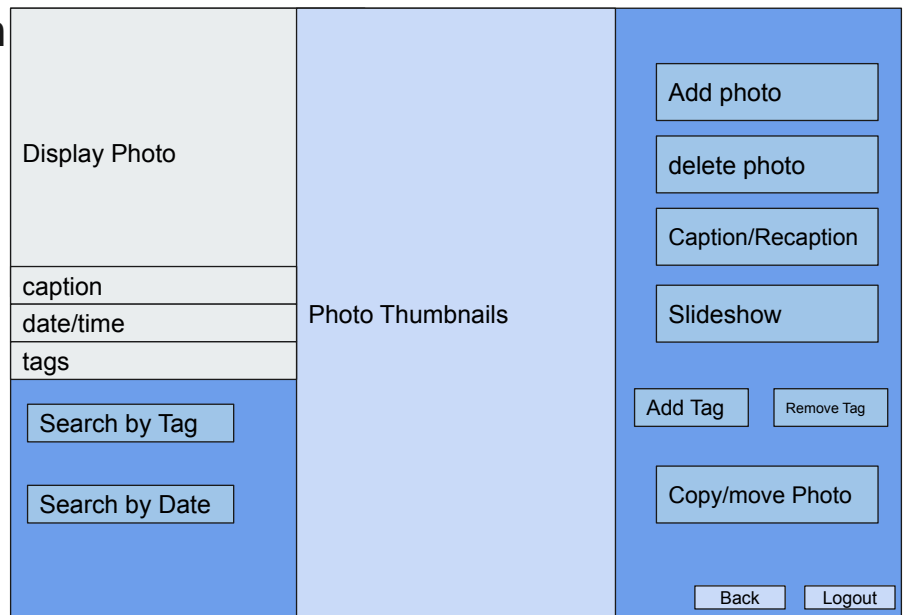
## User Side

- All album thumbnails in grid view
- Create album lets you make a new album of pictures
- Rename album lets you change the name
- Delete album lets users delete their album
- To open an album click the album thumbnail and then press open album



## Photos In Album

- Displays selected photo in corner (Caption, Date/Time, & Tags listed underneath)
- Search by Tag allows you to find all pictures with that tag
- Search by date allows you to find all photos on that date
- Photo Thumbnails for all album photos displayed
- Add photo allows user to add photos to album
- Delete photo lets users delete photo from album
- Caption/recaption lets user add/edit caption
- Slideshow puts the photos in a slideshow that user can manually use
- Add tag lets user add tag to photo
- Remove tag lets user remove tag
- copy/move photo lets user copy/move selected photo to other albums
- Back takes you back to all album overview
- Logout takes you back to login screen



# Logout



[Back to  
Login Page](#)

Hello!

Enter Username

Login