

Nama : Albet Novendo

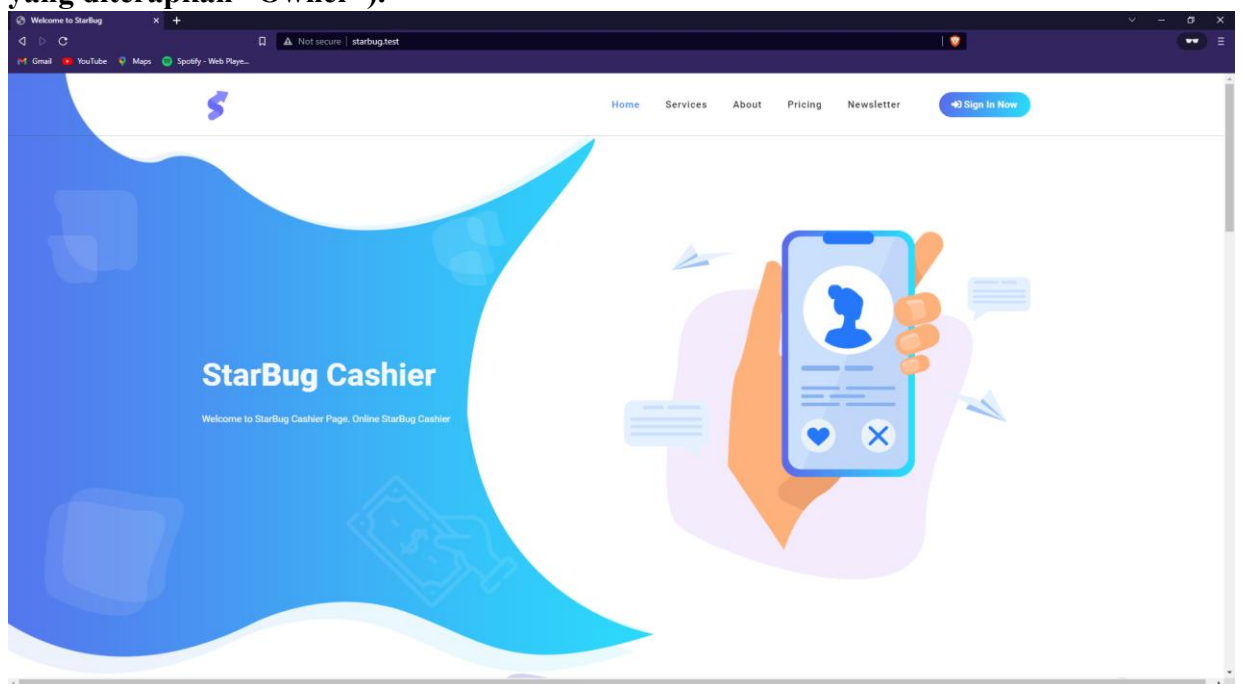
Kelas : XII RPL 1

Modul Aplikasi StarBug

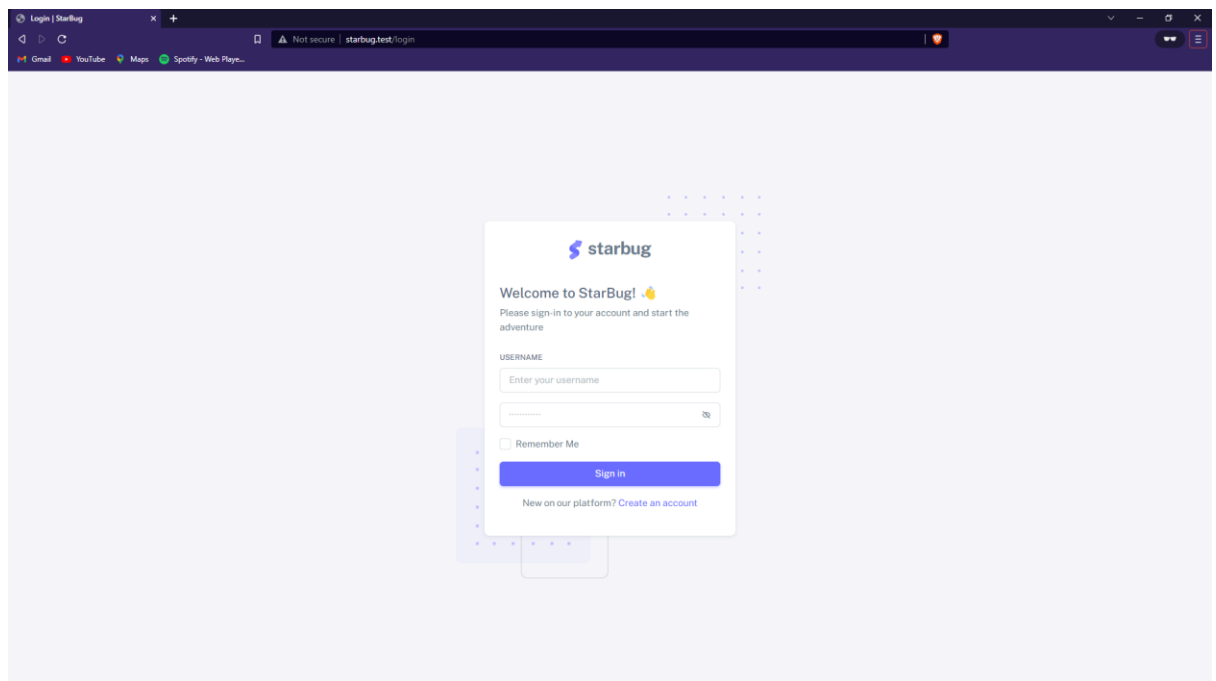


StarBug adalah aplikasi website kasir yang digunakan untuk mengelola data penjualan dan transaksi yang ada di suatu cafe. Aplikasi ini dibuat dengan teknologi berupa: [PHP](#), [MySQL](#), [Laravel](#), [Bootstrap](#), [Livewire](#), [Tailwind CSS](#), [Laravel Telescope](#). Terdapat 2 hak akses pada aplikasi ini. Antara lain: Owner, Kasir, Disabled. StarBug nantinya akan tersedia sebagai aplikasi Open Source di: <https://github.com/albetnov/starbug>

1. Tampilan Awal Aplikasi StarBug (tampilan awal dapat berbeda tergantung opsi yang diterapkan “Owner”).



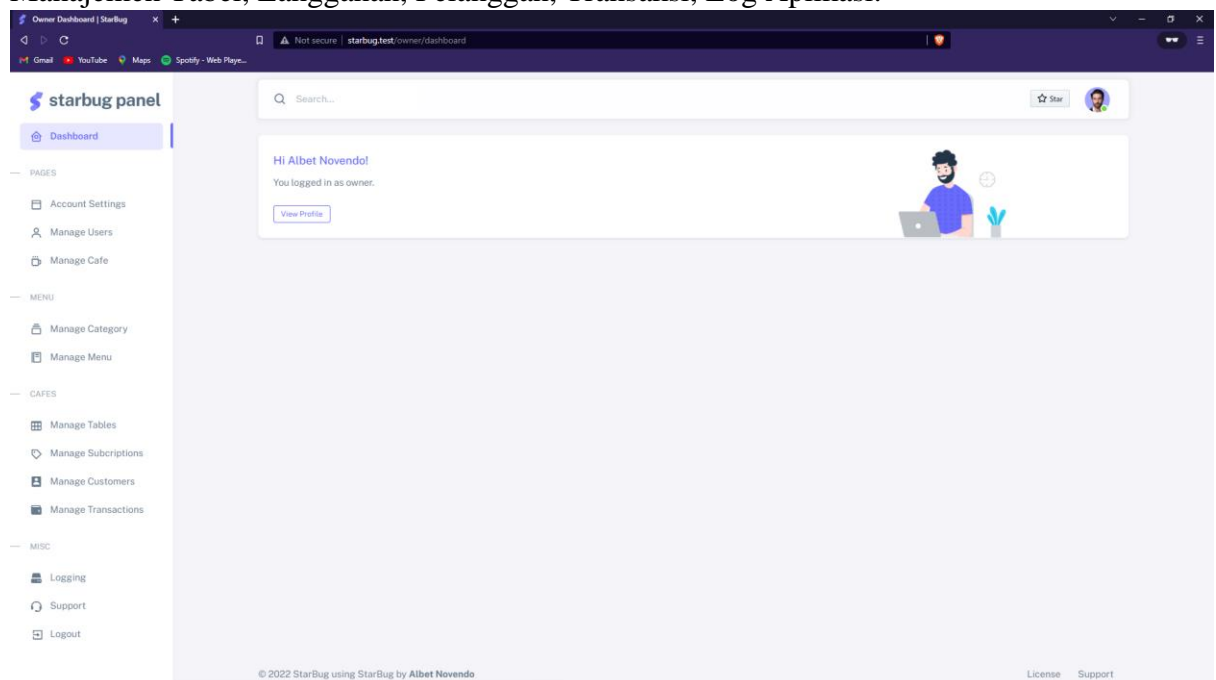
Tampilan Awal jika opsi “Landing Page” dimatikan



2. Tampilan User setelah Login

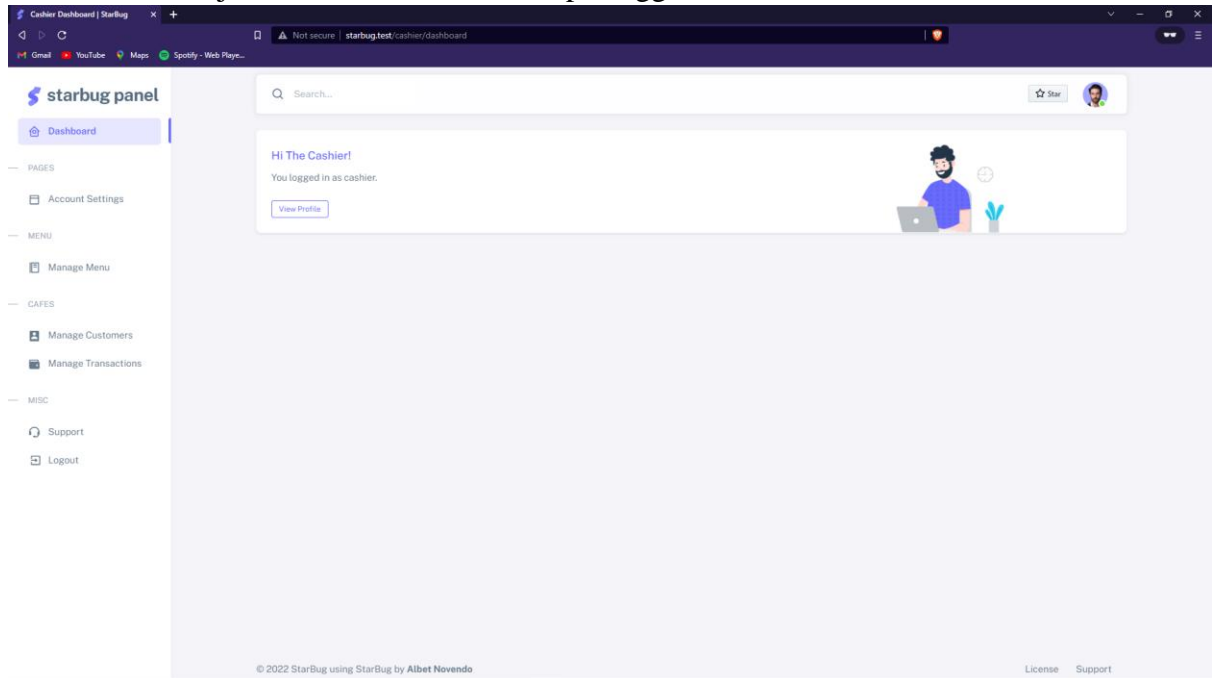
1) Owner

Sebagai Owner, StarBug memberikan anda wewenang penuh terhadap aplikasi. Wewenang tersebut antara lain adalah: Manajemen Akun yang sedang di login, Manajemen User, Manajemen Kafe, Manajemen Kategori, Manajemen Menu, Manajemen Tabel, Langganan, Pelanggan, Transaksi, Log Aplikasi.



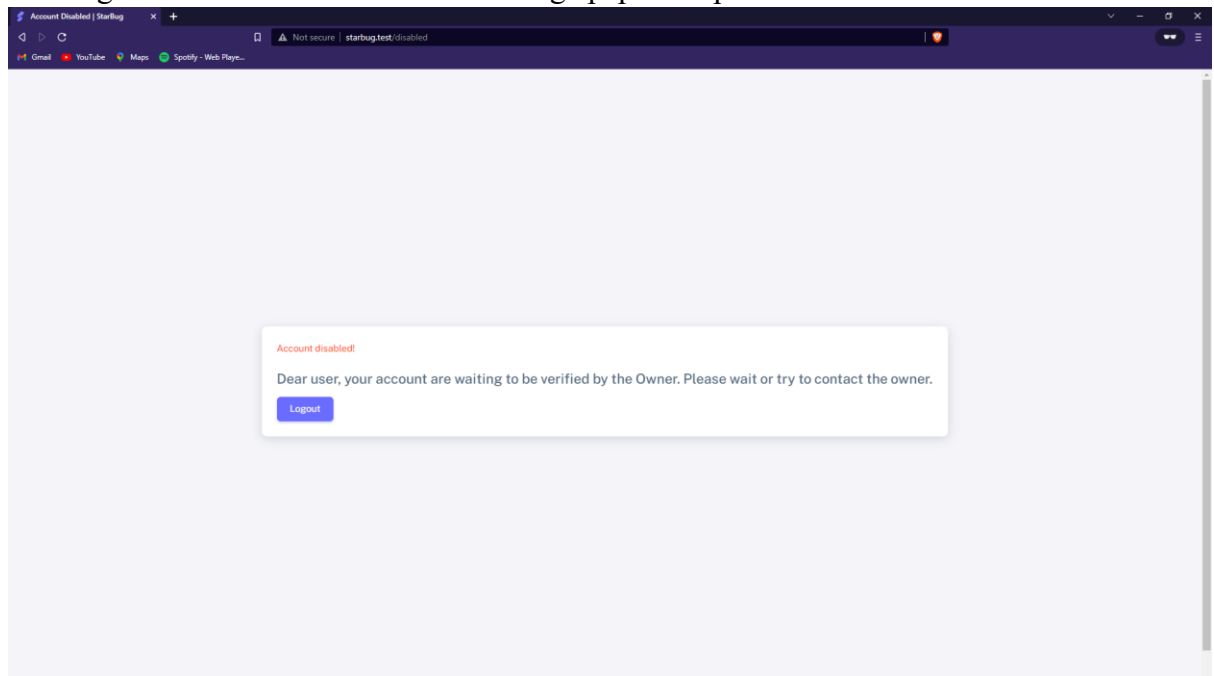
2) Kasir

Untuk kasir, StarBug memberikan anda wewenang secukupnya. Hal tersebut antara lain manajemen akun sendiri, menu, pelanggan, dan transaksi.



3) Disabled

StarBug memperbolehkan user secara mandiri meregistrasi dirinya. Akan tetapi StarBug tidak akan memberikan wewenang apapun tanpa izin “owner”.

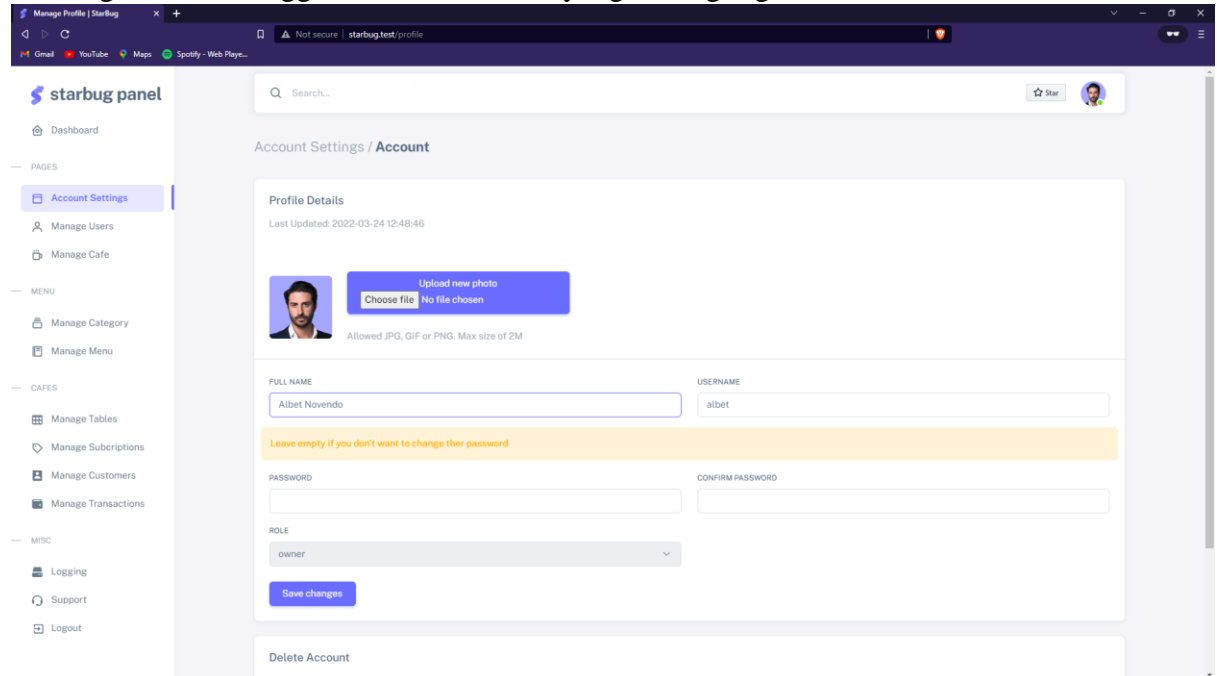


3. Tampilan dan fungsi dari setiap Modul

1) Module Profile

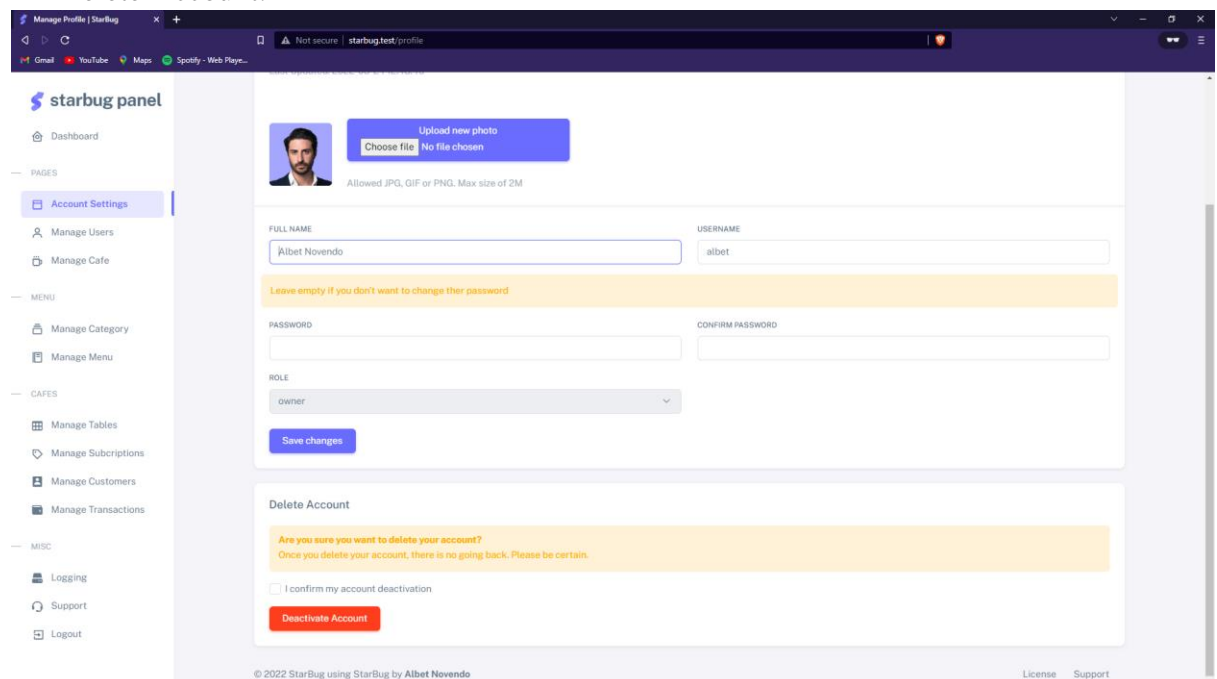
Yang memiliki akses: Owner, Kasir.

Berfungsi untuk mengganti identitas user yang sedang login saat ini.



The screenshot shows the 'starbug panel' interface. On the left is a sidebar menu with categories: PAGES (Dashboard, Account Settings, Manage Users, Manage Cafe), MENU (Manage Category, Manage Menu), CAFES (Manage Tables, Manage Subscriptions, Manage Customers, Manage Transactions), and MISC (Logging, Support, Logout). The 'Account Settings / Account' page is active. It features a 'Profile Details' section with a profile picture upload area (labeled 'Upload new photo' and 'Choose file'), a 'FULL NAME' field (filled with 'Albet Novendo'), a 'USERNAME' field (filled with 'albet'), a 'PASSWORD' field, a 'CONFIRM PASSWORD' field, and a 'ROLE' dropdown menu (set to 'owner'). A 'Save changes' button is at the bottom. Below this is a 'Delete Account' section with a warning message: 'Are you sure you want to delete your account? Once you delete your account, there is no going back. Please be certain.' and a checkbox for 'I confirm my account deactivation'.

- Anda juga bisa menghapus akun yang sedang digunakan dengan mengklik Delete Account.

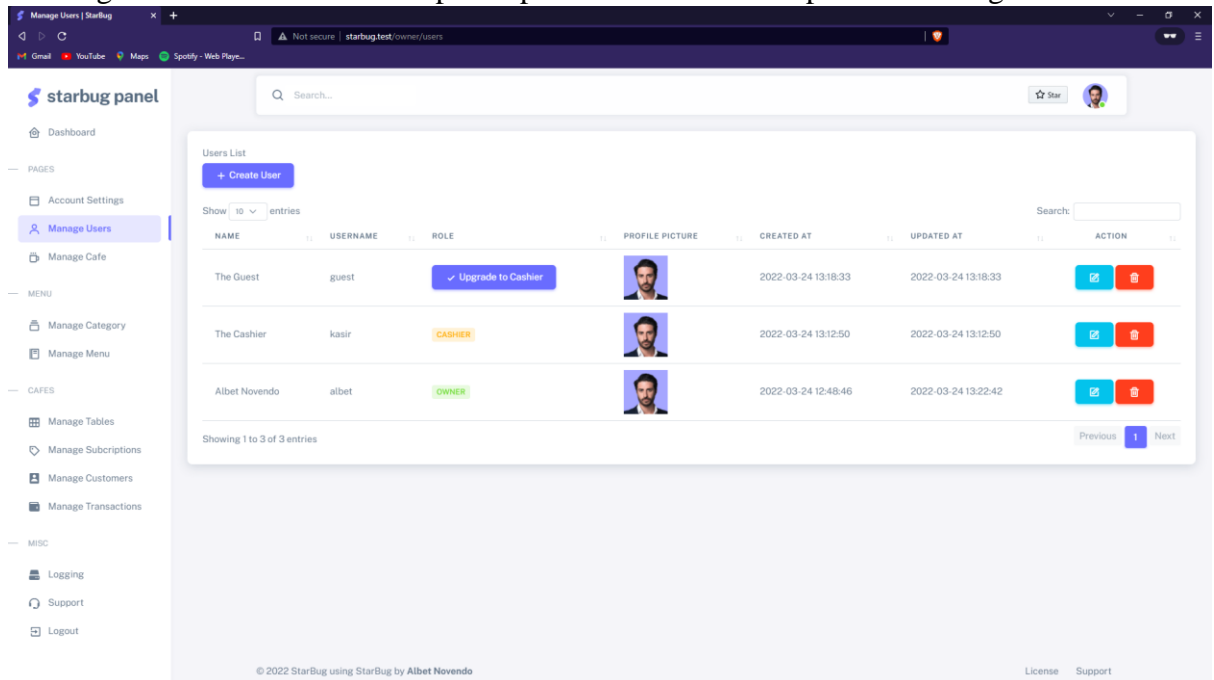


This screenshot shows the same 'starbug panel' interface as the previous one, but with the 'Delete Account' section expanded. It displays a confirmation message: 'Are you sure you want to delete your account? Once you delete your account, there is no going back. Please be certain.' Below this message is a checkbox labeled 'I confirm my account deactivation' and a red 'Deactivate Account' button. The footer of the page shows '© 2022 StarBug using StarBug by Albet Novendo' and links for 'License' and 'Support'.

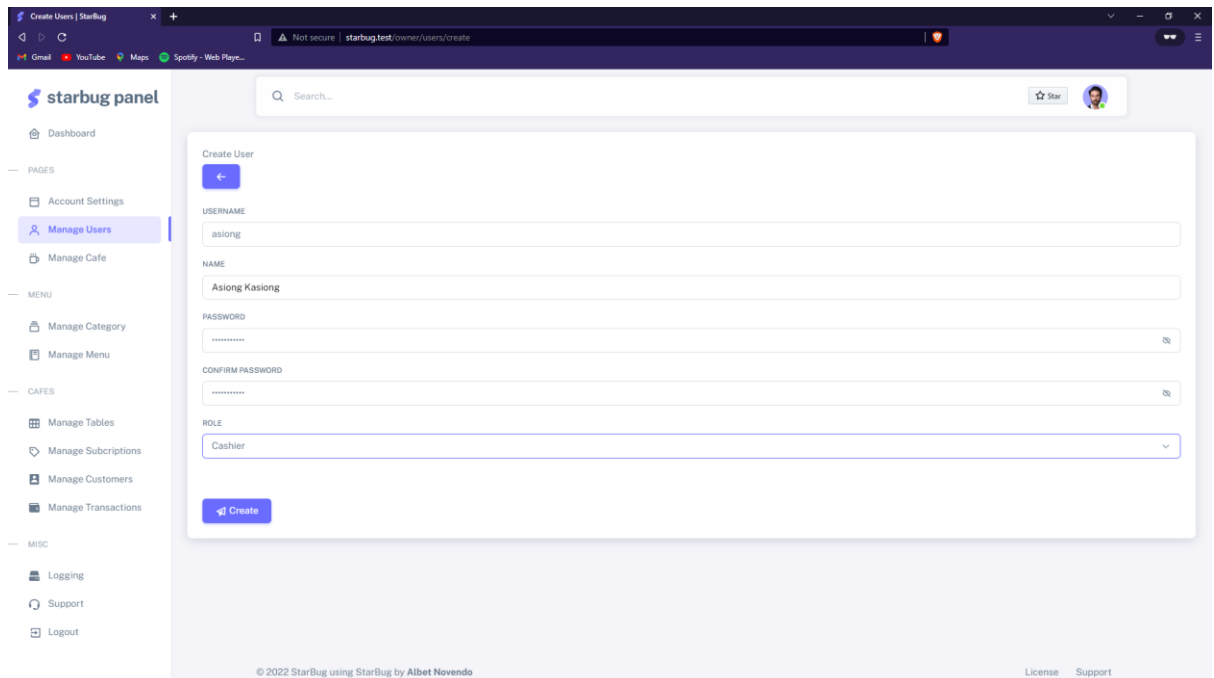
2) Module Users

Yang memiliki akses: Owner.

Berfungsi untuk melakukan manipulasi pada seluruh User di aplikasi StarBug.



- Pembuatan User



- Pengeditan User

The screenshot shows the 'Edit User' form in the Starbug Panel. The form is located at the URL `starbug.test/owner/users/edit/5`. It features a sidebar with navigation options: Dashboard, Account Settings, Manage Users (selected), Manage Cafe, Manage Category, Manage Menu, Manage Tables, Manage Subscriptions, Manage Customers, and Manage Transactions. The main form area contains fields for USERNAME (aslong), NAME (Aslong Kaslong), PASSWORD, CONFIRM PASSWORD, and ROLE (Cashier). A yellow warning box states: 'Leave empty if you don't want to change the password.' The form is titled 'Edit User' and has a back button. The footer includes the copyright notice '© 2022 StarBug using StarBug by Albet Novendo' and links for License and Support.

starbug panel

Search...

Edit User

←

USERNAME

aslong

NAME

Aslong Kaslong

Leave empty if you don't want to change the password.

PASSWORD

CONFIRM PASSWORD

ROLE

Cashier

Edit

© 2022 StarBug using StarBug by Albet Novendo

License Support

- Penghapusan User

The screenshot shows the 'Users List' table in the Starbug Panel. The table is located at the URL `starbug.test/owner/users`. It features a sidebar with navigation options: Dashboard, Account Settings, Manage Users (selected), Manage Cafe, Manage Category, Manage Menu, Manage Tables, Manage Subscriptions, Manage Customers, and Manage Transactions. The main table area displays a list of users with columns: NAME, USERNAME, ROLE, PROFILE PICTURE, CREATED AT, UPDATED AT, and ACTION. The table is titled 'Users List' and has a '+ Create User' button. The table shows 3 entries. The footer includes the copyright notice '© 2022 StarBug using StarBug by Albet Novendo' and links for License and Support.

starbug panel

Search...

Users List

+ Create User

Show 10 entries

NAME	USERNAME	ROLE	PROFILE PICTURE	CREATED AT	UPDATED AT	ACTION
The Guest	guest	✓ Upgrade to Cashier		2022-03-24 13:18:33	2022-03-24 13:18:33	
The Cashier	kasir	CASHIER		2022-03-24 13:12:50	2022-03-24 13:12:50	
Albet Novendo	albet	OWNER		2022-03-24 12:48:46	2022-03-24 13:22:42	

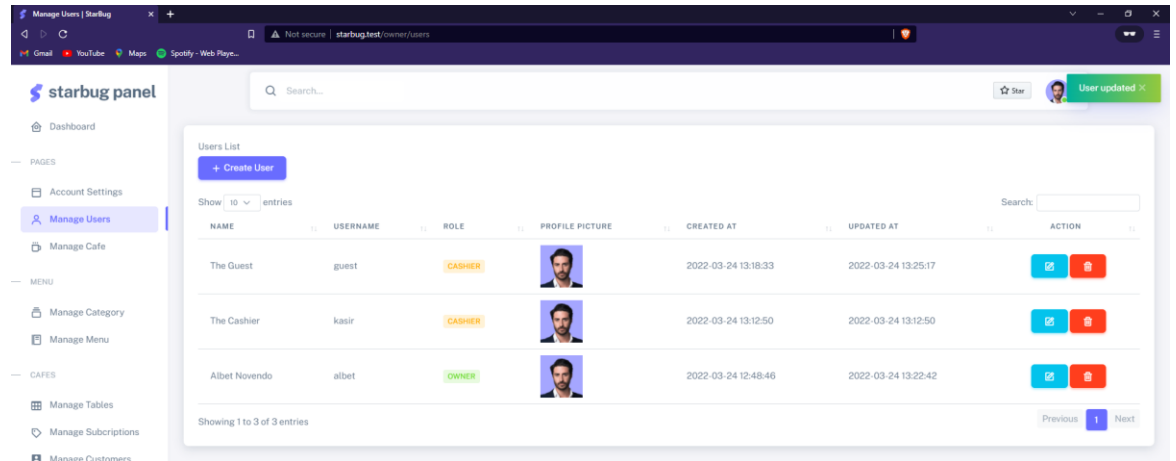
Showing 1 to 3 of 3 entries

Previous 1 Next

© 2022 StarBug using StarBug by Albet Novendo

License Support

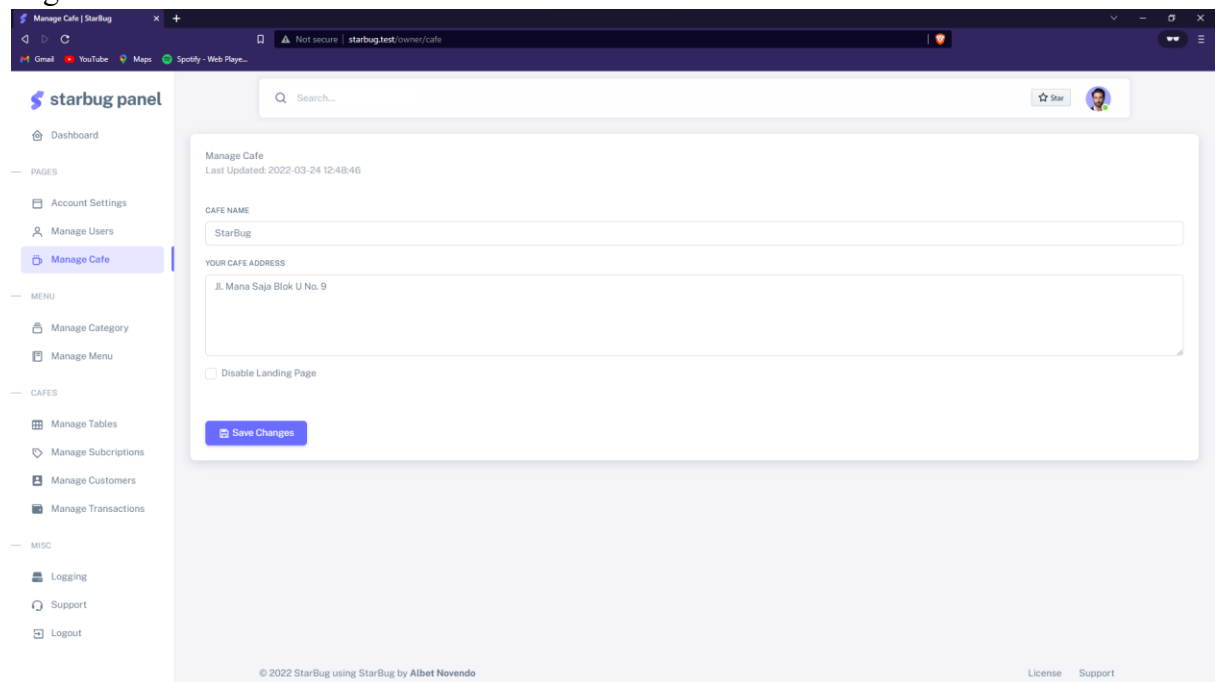
- Menaikkan Role User



3) Module Café

Yang memiliki akses: Owner.

Berguna untuk memanipulasi informasi tentang café anda. Anda juga dapat mematikan halaman landing page dengan mencentang menu “Disable Landing Page”



- Contoh perubahan

Manage Cafe | Cafe Ria

Manage Cafe
Last Updated: 2022-03-24 13:27:12

CAFE NAME
Cafe Ria

YOUR CAFE ADDRESS
Jl. Mana Saja Blok U No. 9

☐ Disable Landing Page

Save Changes

© 2022 Cafe Ria using StarBug by Albet Novendo

License Support

4) Module Category

Yang memiliki akses: Owner.

Berfungsi untuk melakukan manipulasi pada kategori dari setiap menu untuk Café anda.

starbug panel

Categories List

+ Create Category

Show 10 entries

NAME	DESCRIPTION	CREATED AT	UPDATED AT	ACTION
dignissimos	Vel est fuga similique modi. Reiciendis consequatur consequuntur inventore. Consequatur ad repellendus quisquam et quisquam beatae neque aspernatur.	2022-03-24 12:48:46	2022-03-24 12:48:46	
et	Delectus ea molestiae suscipit eveniet eum deserunt quos. Expedita accusantium magnam aut eaque. Sint molestiae eius quisquam ut repellat sint.	2022-03-24 12:48:46	2022-03-24 12:48:46	
ad	Voluptate nobis et sed quia quia minus numquam. Nulla quia ut modi ut hic. Voluptatem voluptatem eos quisquam dolorum. Est nisi dolores quidem reprehenderit ea in et. Delectus nemo ab soluta iure.	2022-03-24 12:48:46	2022-03-24 12:48:46	
enim	Sapiente non ullam optio eveniet. Earum numquam vero dicta praesentium inventore eaque. Est voluptatem omnis quaeat et et est sed non. Est perspicatis assumenda consetetur aliquid reiciendis harum.	2022-03-24 12:48:46	2022-03-24 12:48:46	
odio	Necessitatibus minima non necessitatibus expedita commodi. Quasi esse et et magni. Voluptates quibusdam aspernatur et sint est laborum. Saepe similique consequatur magni in.	2022-03-24 12:48:46	2022-03-24 12:48:46	
cumque	Non cum illo voluptas. Animi suscipit aspernatur excepturi ut. Qui ut aut vero aliquam ut. Eligendi doloremque reprehenderit ea adipisci optio.	2022-03-24 12:48:46	2022-03-24 12:48:46	
aut	Rem aperiam sunt ratione sunt dolores consequuntur. Aut ut velit dolor. Necessitatibus molestiae accusantium commodi odit consequatur. Non quas eveniet quod provident sunt et sapiente officia.	2022-03-24 12:48:46	2022-03-24 12:48:46	

- Menambah Category

The screenshot shows the 'Create Category' form in the StarBug panel. The left sidebar contains a navigation menu with 'Manage Category' highlighted. The main form has a 'NAME' field with the value 'Minuman Kopi' and a 'DESCRIPTION' field with the text 'Kategori ini dikhususkan untuk menyimpan minuman kopi.' A 'Create' button is at the bottom of the form. The footer shows '© 2022 StarBug using StarBug by Albet Novendo' and links for 'License' and 'Support'.

starbug panel

Search...

Create Category

NAME

Minuman Kopi

DESCRIPTION

Kategori ini dikhususkan untuk menyimpan minuman kopi.

Create

© 2022 StarBug using StarBug by Albet Novendo

License Support

- Mengedit Category

The screenshot shows the 'Edit Category' form in the StarBug panel. The left sidebar contains a navigation menu with 'Manage Category' highlighted. The main form has a 'NAME' field with the value 'Minuman Jus' and a 'DESCRIPTION' field with the text 'Kategori ini dikhususkan untuk menyimpan minuman Jus.' An 'Edit' button is at the bottom of the form. The footer shows '© 2022 StarBug using StarBug by Albet Novendo' and links for 'License' and 'Support'.

starbug panel

Search...

Edit Category

NAME

Minuman Jus

DESCRIPTION

Kategori ini dikhususkan untuk menyimpan minuman Jus.

Edit

© 2022 StarBug using StarBug by Albet Novendo

License Support

- Menghapus Category

The screenshot shows the 'Categories List' table in the StarBug panel. The left sidebar contains a navigation menu with 'Manage Categories' highlighted. The table has columns for NAME, DESCRIPTION, CREATED AT, UPDATED AT, and ACTION. A 'Create Category' button is at the top left of the table. A 'Category deleted' message is shown at the top right. The footer shows '© 2022 StarBug using StarBug by Albet Novendo' and links for 'License' and 'Support'.

starbug panel

Search...

Categories List

+ Create Category

Show 10 entries

Search:

NAME	DESCRIPTION	CREATED AT	UPDATED AT	ACTION
dignissimos	Vel est fuga similique modi. Reiciendis consequat consequuntur inventore. Consequatur ad repellendus quisquam et quisquam beatae neque aspernatur.	2022-03-24 12:48:46	2022-03-24 12:48:46	Edit Delete

Category deleted

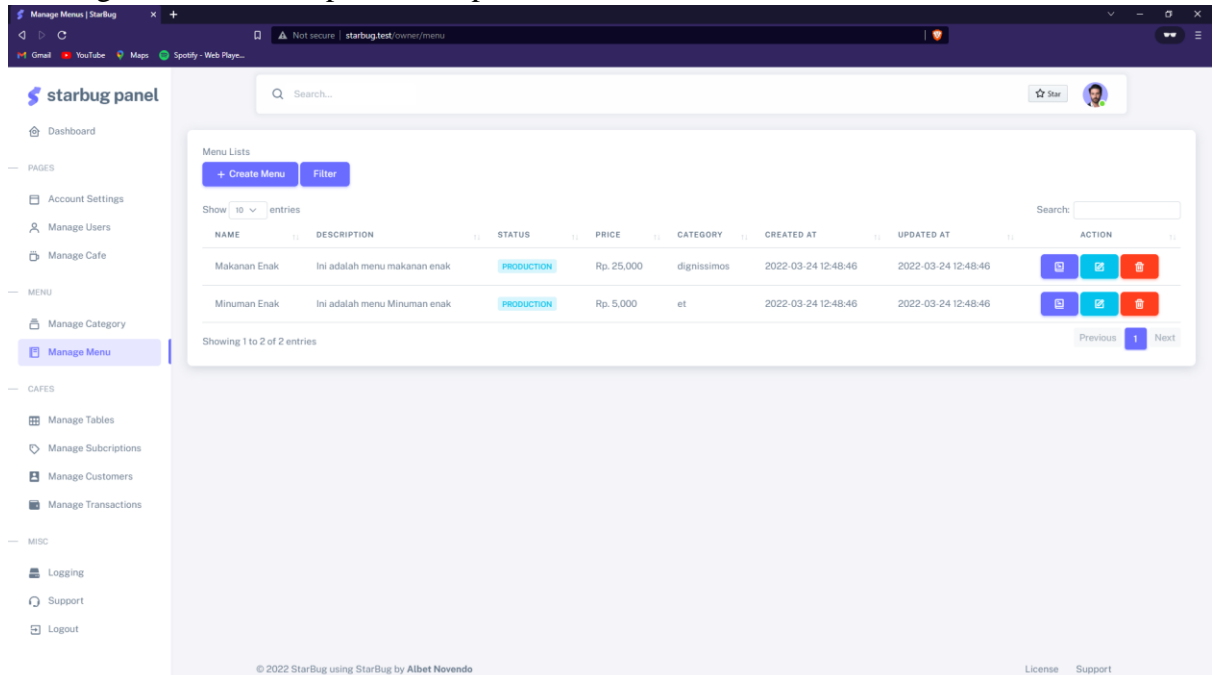
© 2022 StarBug using StarBug by Albet Novendo

License Support

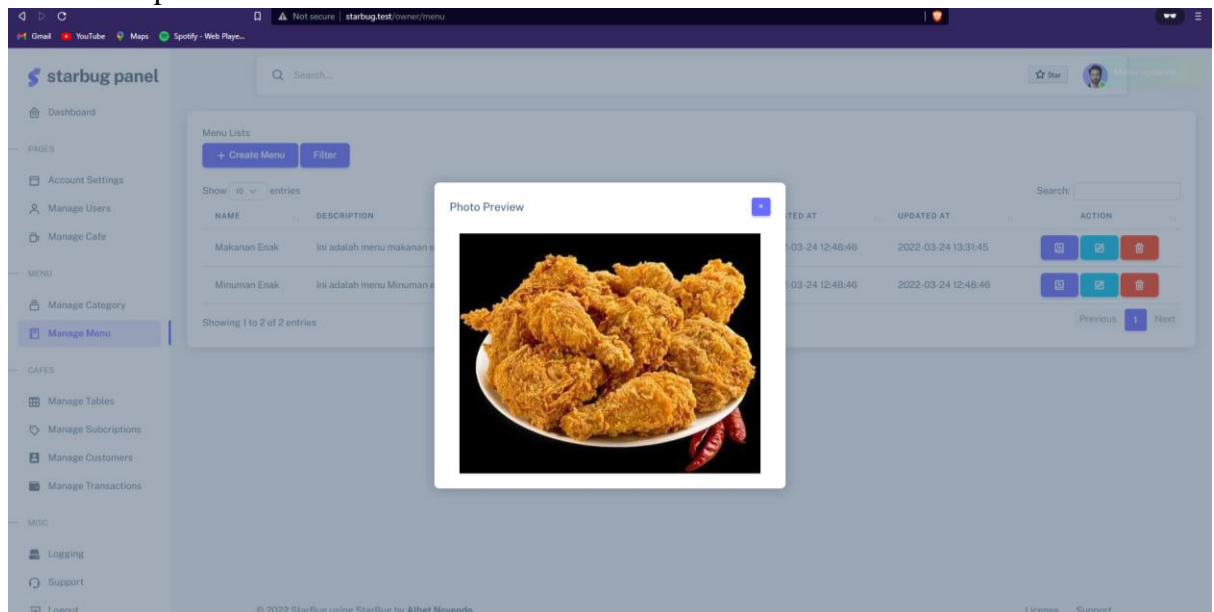
5) Module Menu

Yang memiliki akses: Kasir, Owner.

Berfungsi untuk memanipulasi data pada menu



- Menampilkan foto menu



- Menambah menu

The screenshot shows the 'Create Menu' form in the StarBug panel. The form includes fields for NAME, DESCRIPTION, CATEGORY, PRICE, STATUS, and PHOTO. The 'NAME' field contains 'Ayam Goreng', 'DESCRIPTION' contains 'Ayam ini digoreng tepung', 'CATEGORY' is set to 'in', 'PRICE' is '30000', and 'STATUS' is 'Production'. The 'PHOTO' field shows a file named 'resep-ayam-goreng-tepung.jpg'. A 'Create' button is at the bottom.

starbug panel

Create Menu

NAME

Ayam Goreng

DESCRIPTION

Ayam ini digoreng tepung

CATEGORY

in

PRICE

30000

STATUS

Production

PHOTO

Choose file resep-ayam-goreng-tepung.jpg

Create

© 2022 StarBug using StarBug by Albet Novendo

License Support

- Mengedit Menu

The screenshot shows the 'Edit Menu' form in the StarBug panel. The form includes fields for NAME, DESCRIPTION, CATEGORY, PRICE, STATUS, and PHOTO. The 'NAME' field contains 'Ayam Goreng', 'DESCRIPTION' contains 'Ayam ini digoreng tepung', 'CATEGORY' is set to 'in', 'PRICE' is '30000', and 'STATUS' is 'Production'. The 'PHOTO' field shows a file named 'resep-ayam-goreng-tepung.jpg'. A 'Choose file' button is at the bottom.

starbug panel

Edit Menu

NAME

Ayam Goreng

DESCRIPTION

Ayam ini digoreng tepung

CATEGORY

in

PRICE

30000

STATUS

Production

PHOTO

Current:

Choose file No file chosen

- Menghapus Menu

The screenshot shows the 'Manage Menu' table in the StarBug panel. The table has columns for NAME, DESCRIPTION, STATUS, PRICE, CATEGORY, CREATED AT, UPDATED AT, and ACTION. The first row shows a menu item named 'Makanan Enak' with a status of 'PRODUCTION'.



starbug panel

Manage Menu

Menu Lists

+ Create Menu Filter

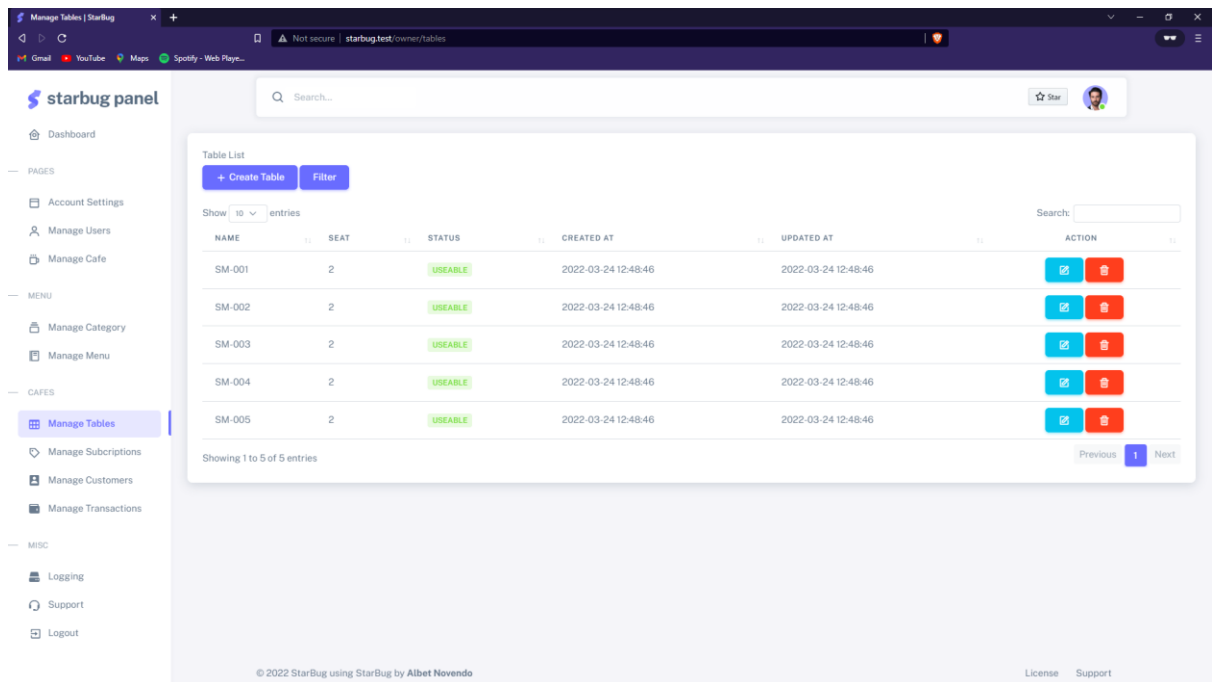
Show 10 entries

NAME	DESCRIPTION	STATUS	PRICE	CATEGORY	CREATED AT	UPDATED AT	ACTION
Makanan Enak	Ini adalah menu makanan enak	PRODUCTION	Rp. 25,000	diginnissimos	2022-03-24 12:48:46	2022-03-24 13:31:45	 

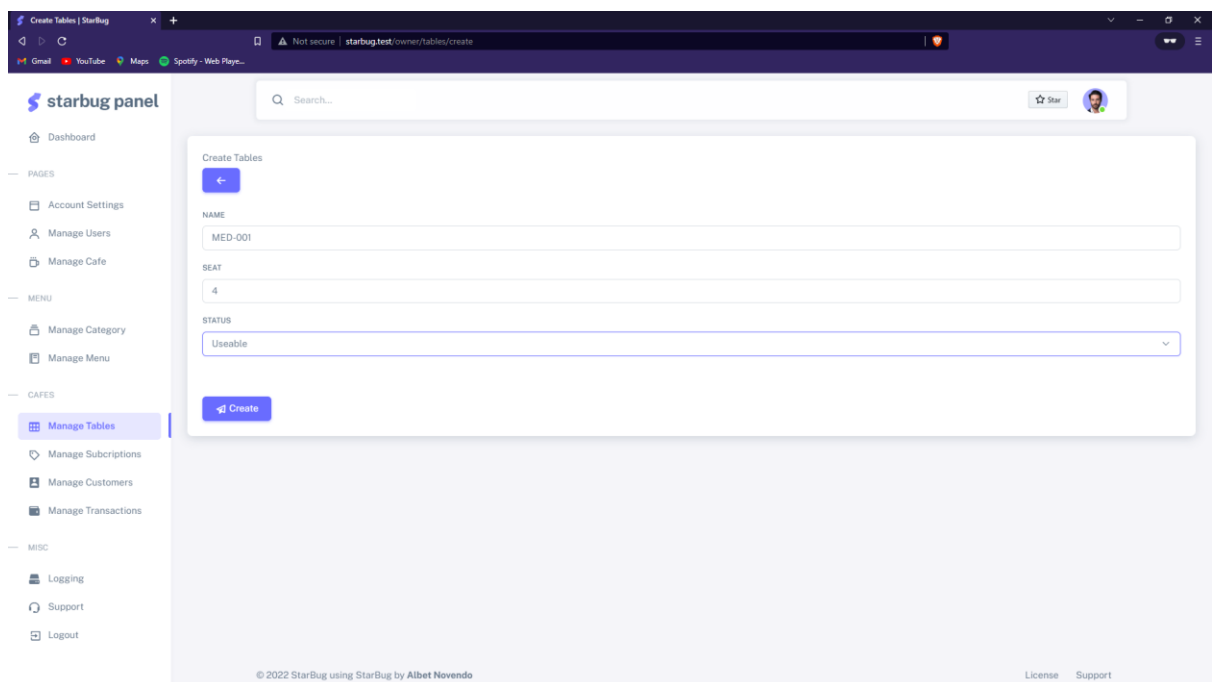
6) Module Meja

Yang dapat akses: Owner

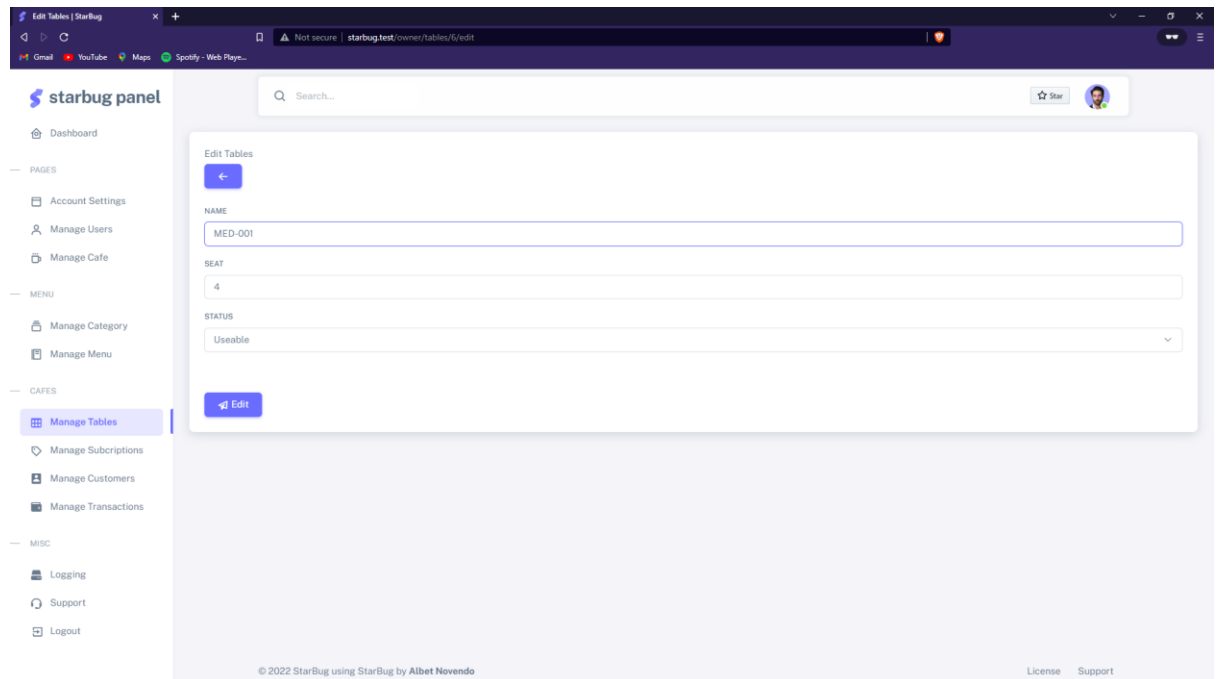
Berfungsi untuk mendata dan memanipulasi data tentang meja yang ada di Café anda.



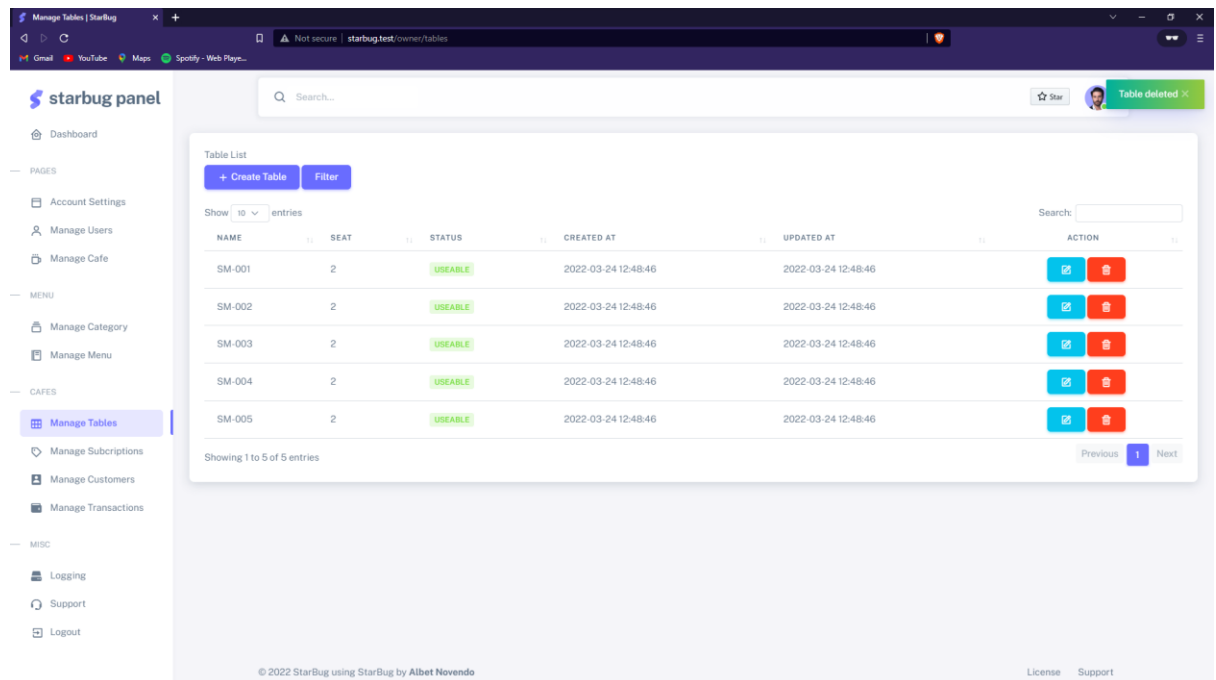
- Menambah meja



- Mengedit Meja



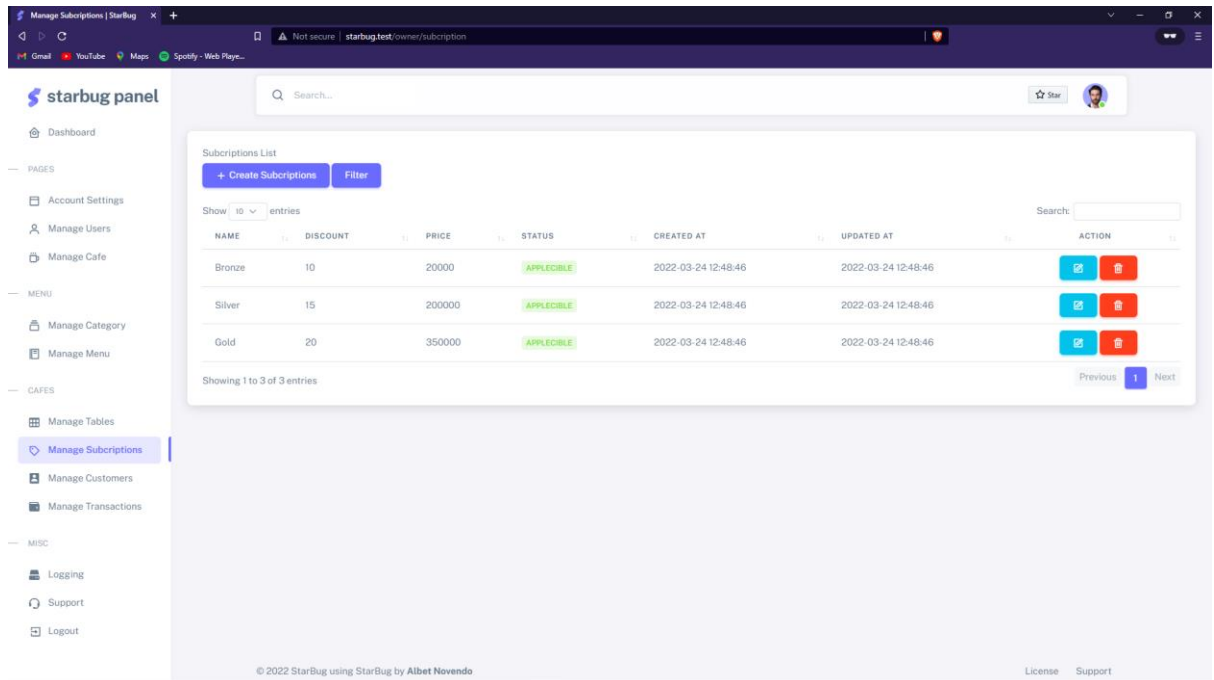
- Menghapus Meja



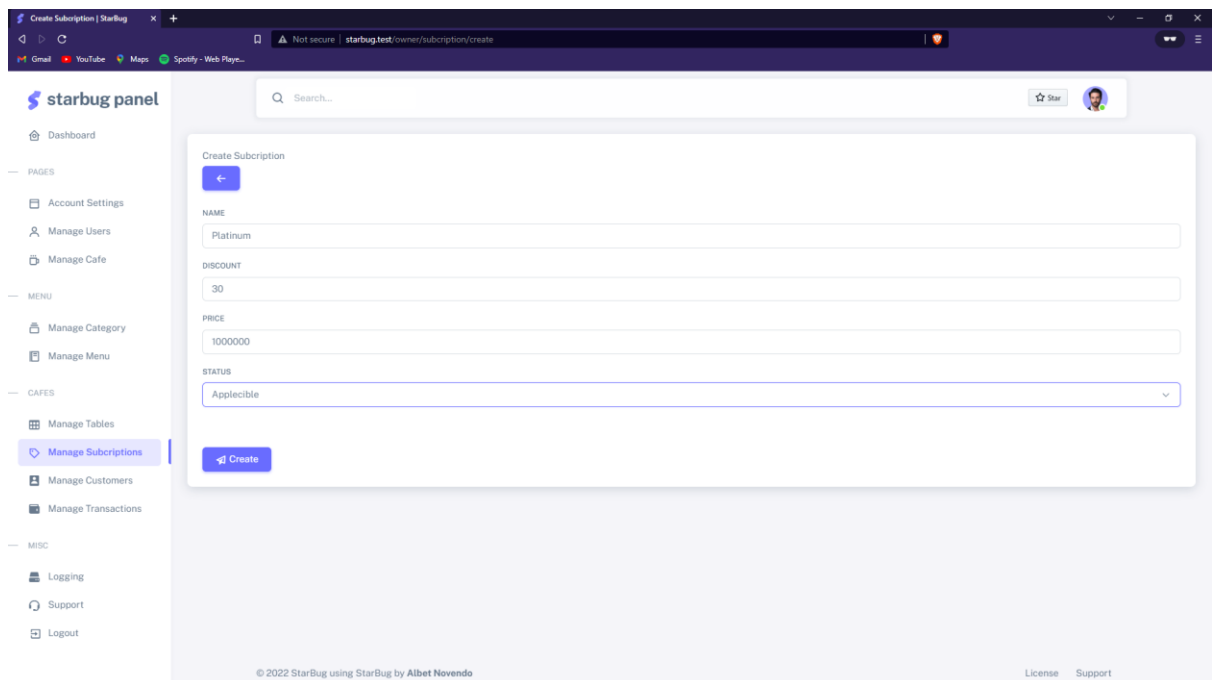
7) Module Langganan / Subscriptions

Yang memiliki akses: Owner.

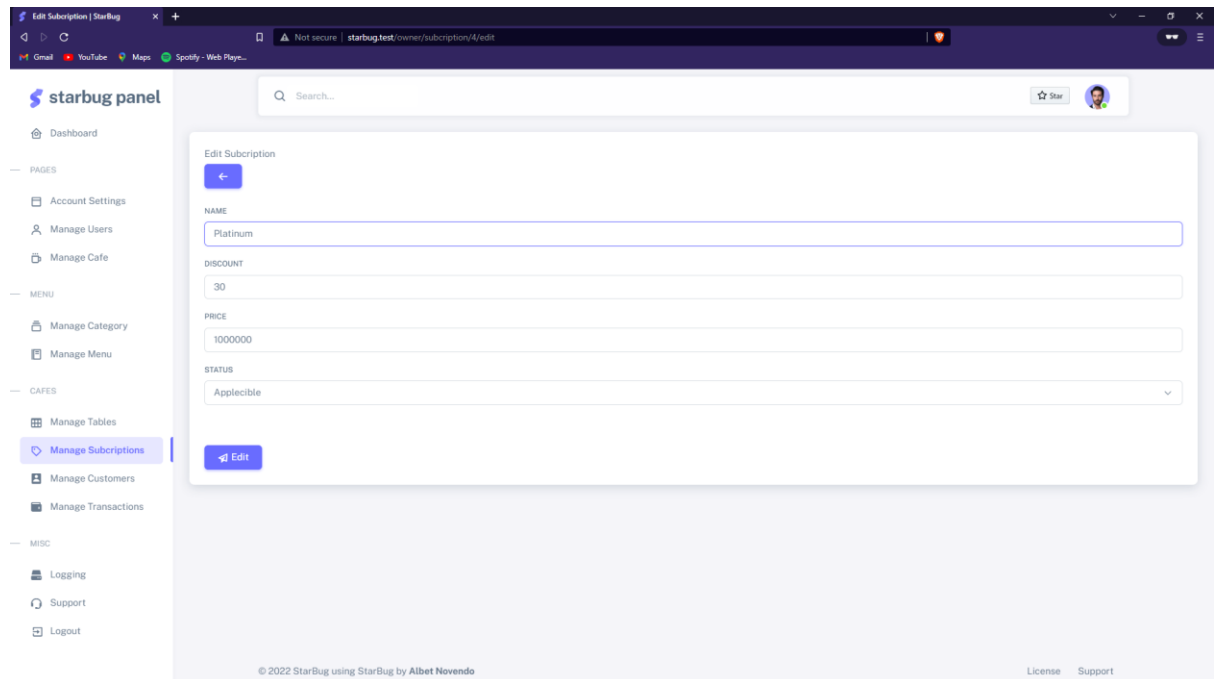
Berfungsi untuk melakukan manipulasi data pada jenis langganan yang tersedia di café anda.



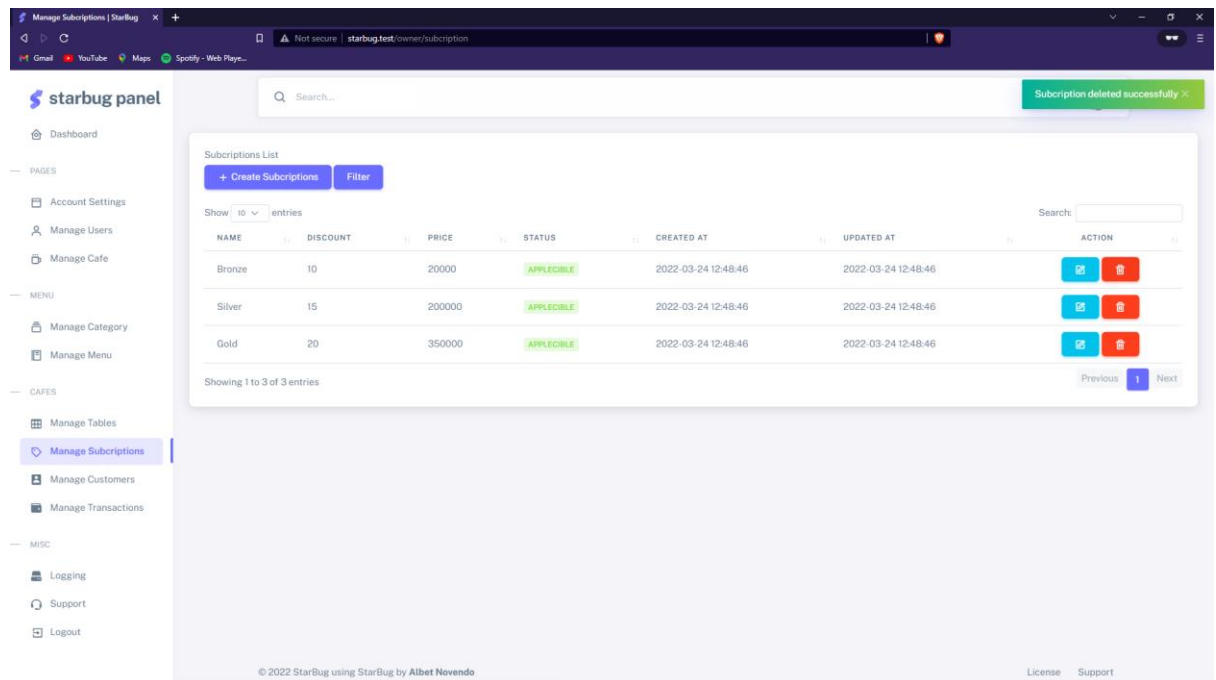
- Menambah langganan



- Mengedit Langganan



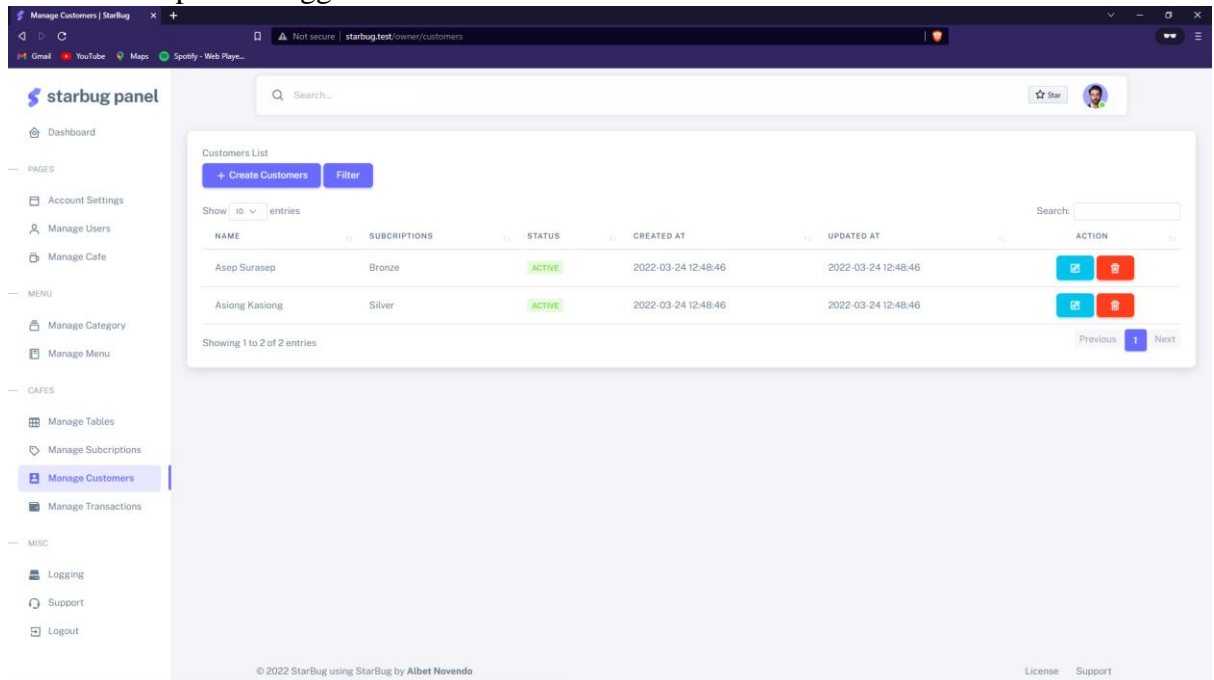
- Menghapus langganan



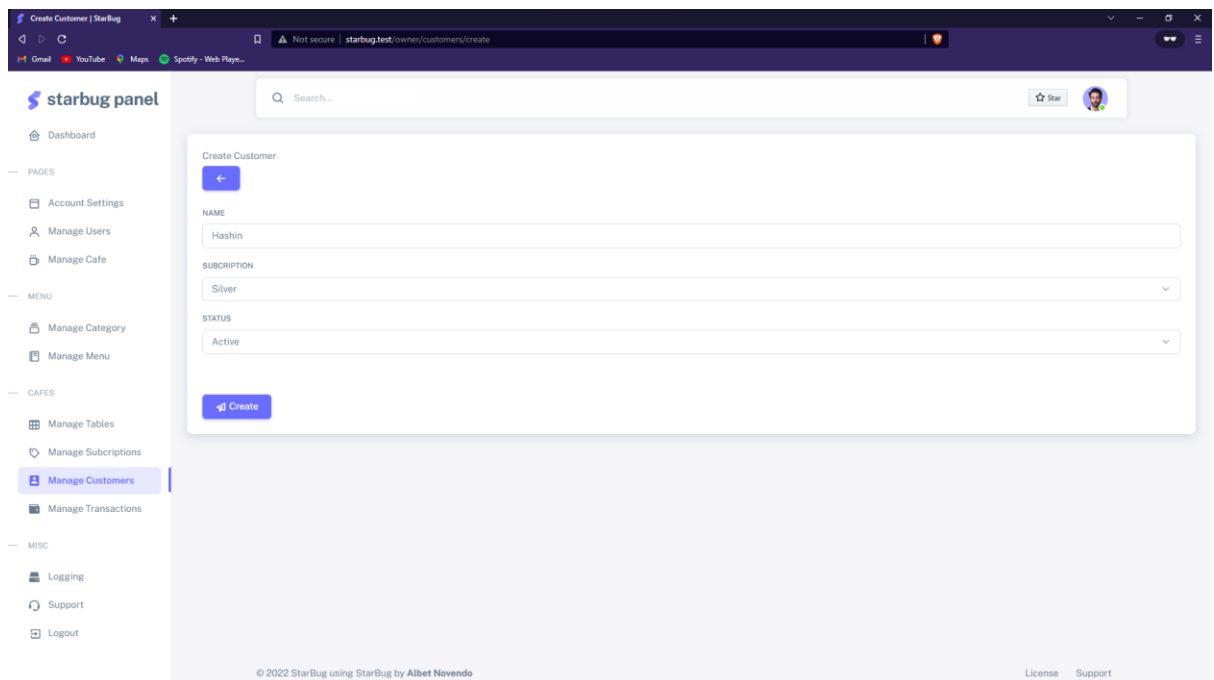
8) Module Pelanggan

Yang memiliki akses: Owner, Kasir.

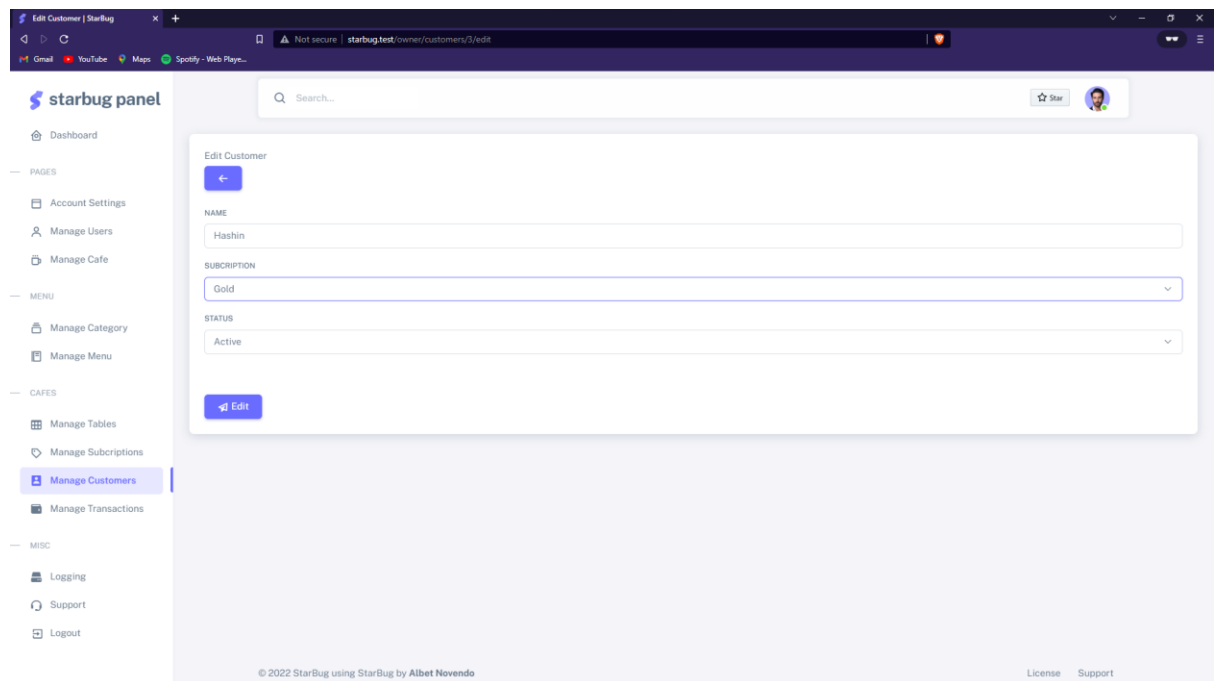
Berfungsi untuk mendata dan melakukan manipulasi data pada pelanggan yang berstatus tetap atau langganan.



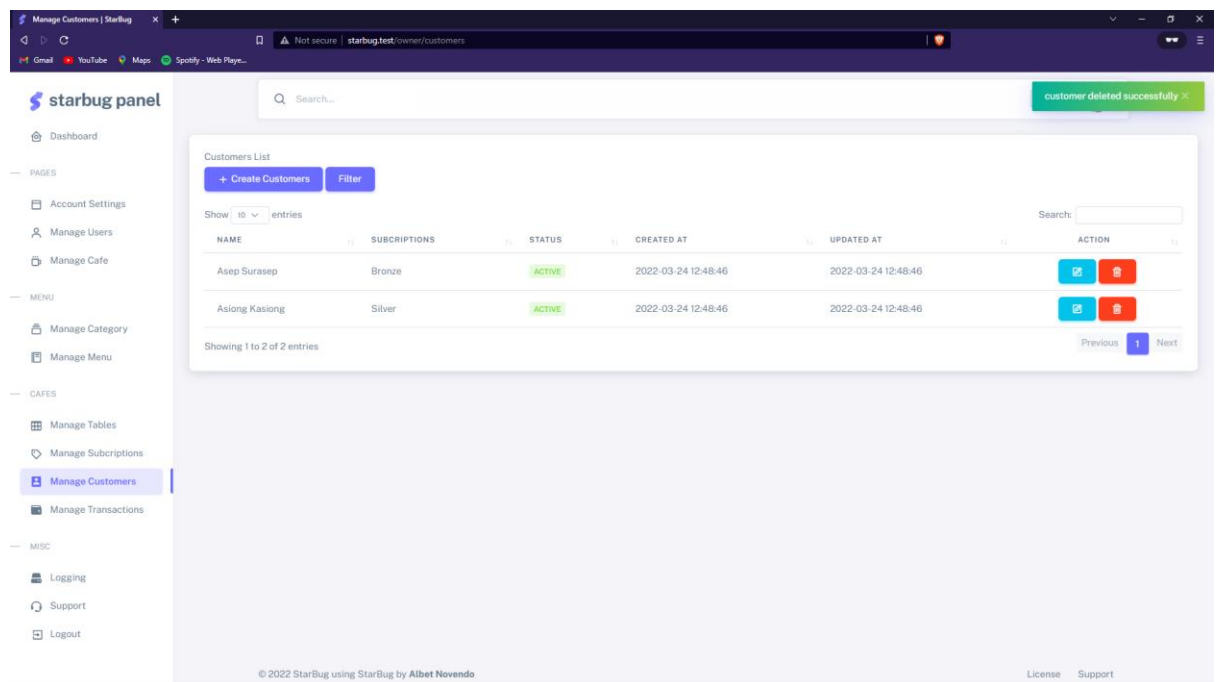
- Menambah Pelanggan



- Mengedit Pelanggan



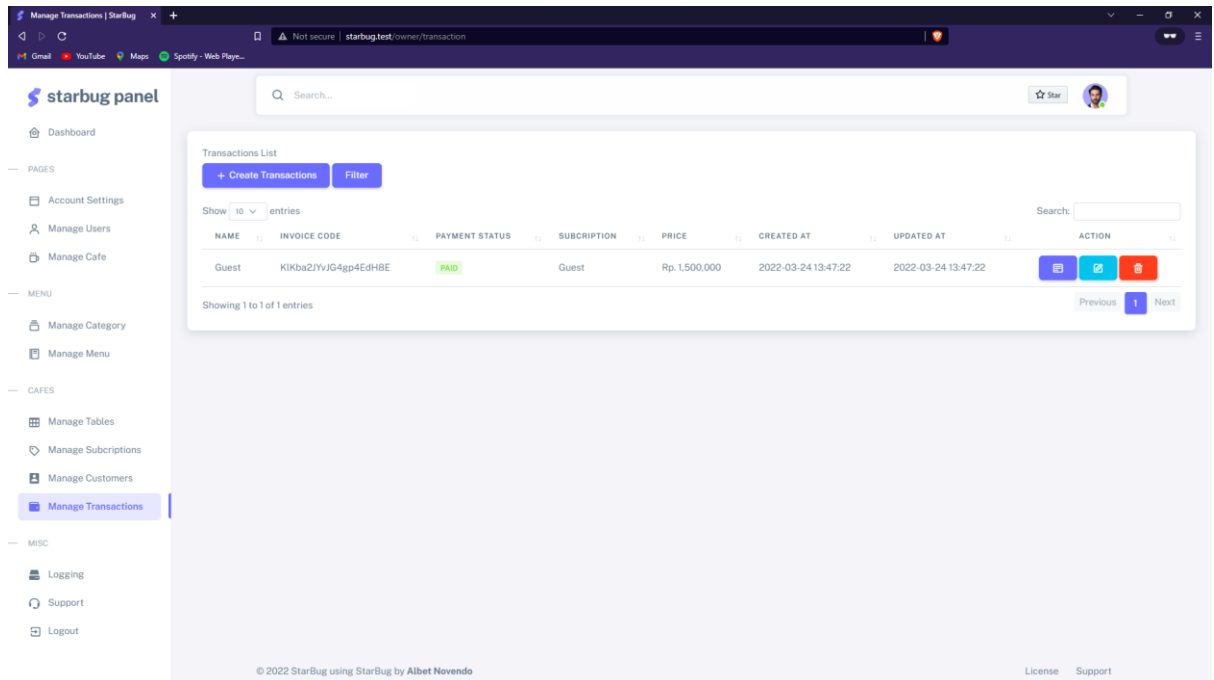
- Menghapus pelanggan



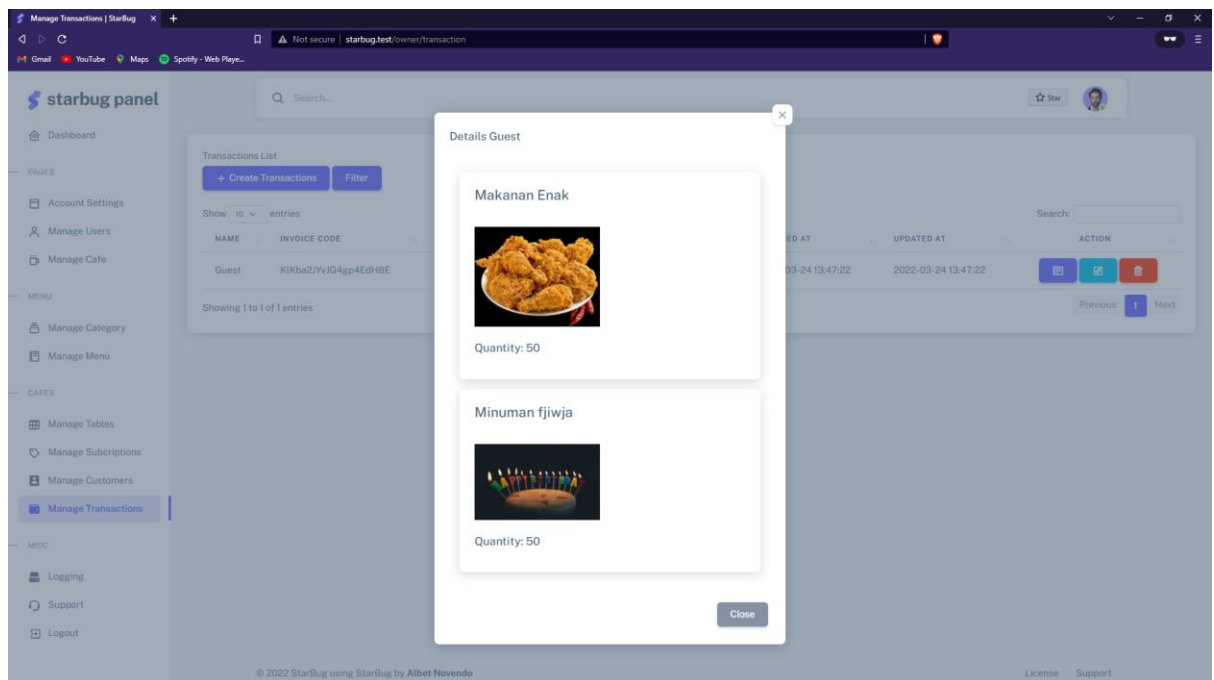
9) Module Transaksi

Yang memiliki akses: Kasir, Owner.

Berfungsi untuk mencatat dan mendata transaksi antar pelanggan tetap/tidak di café anda.




- Melihat pesanan pelanggan




- Menambah Transaksi Tombol Open Menu

Menu List



100



100

Done

Price akan tercetak dengan menyesuaikan jenis langganan pelanggan jika anda mengklik tombol done pada modal diatas.

Create Transaction | StarBug

Not secure | starbug.test/owner/transaction/create

starbug panel

Dashboard

PAGES

Account Settings

Manage Users

Manage Cafe

MENU

Manage Category

Manage Menu

CAFES

Manage Tables

Manage Subscriptions

Manage Customers

Manage Transactions

MISC

Logging

Support

Logout

Create Transaction

←

CUSTOMER NAME:

Mark as Guest

Asep Surasep

Bronze

Discount: 10

INVOICE

AUTO GENERATE

BEVUH8LGWP4hDjVwh

PAYMENT STATUS

Paid

Open Menu

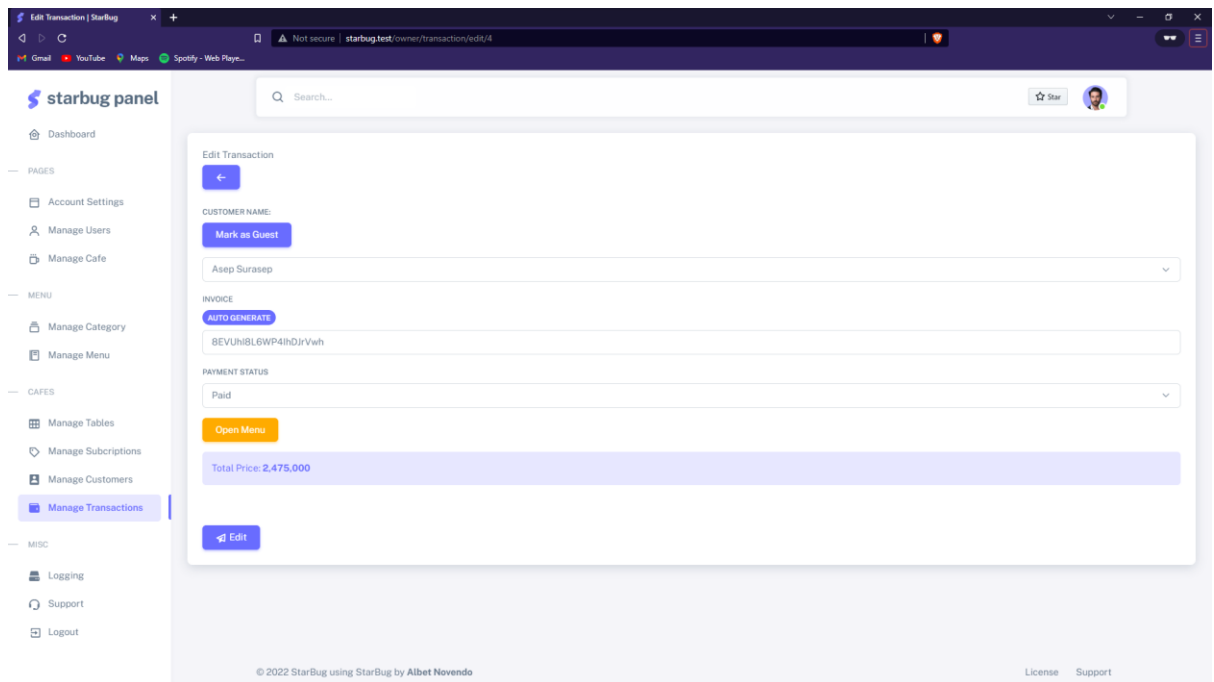
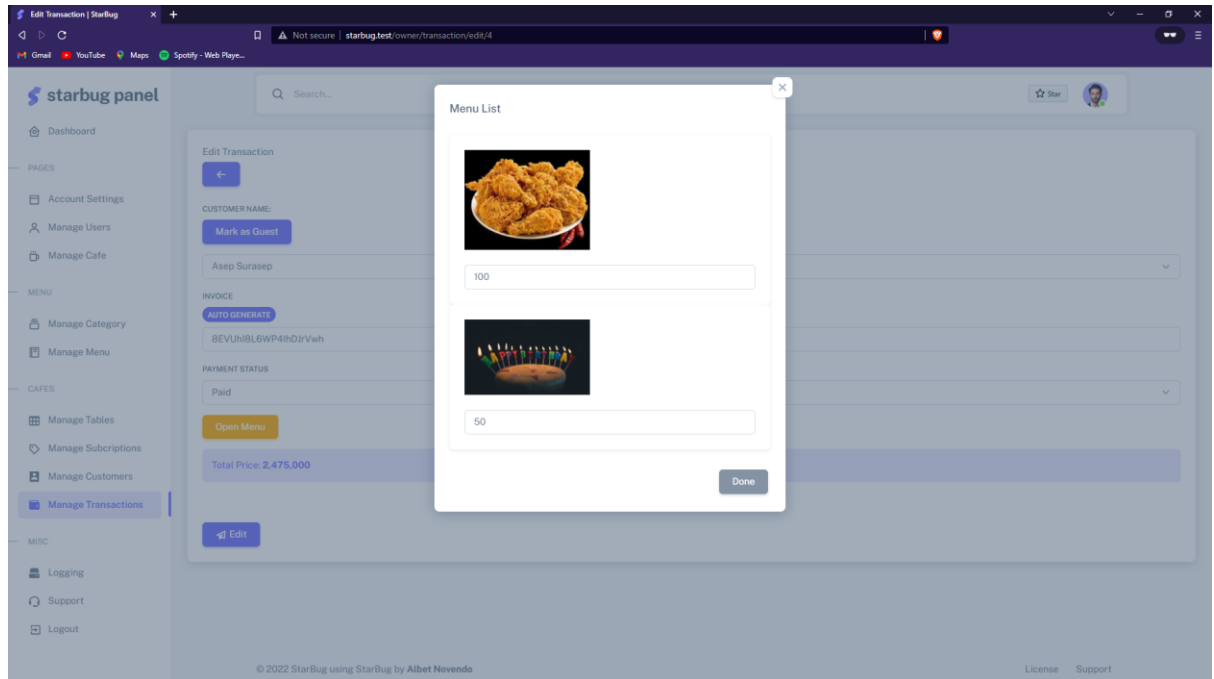
Total Price: 1,350,000

Create

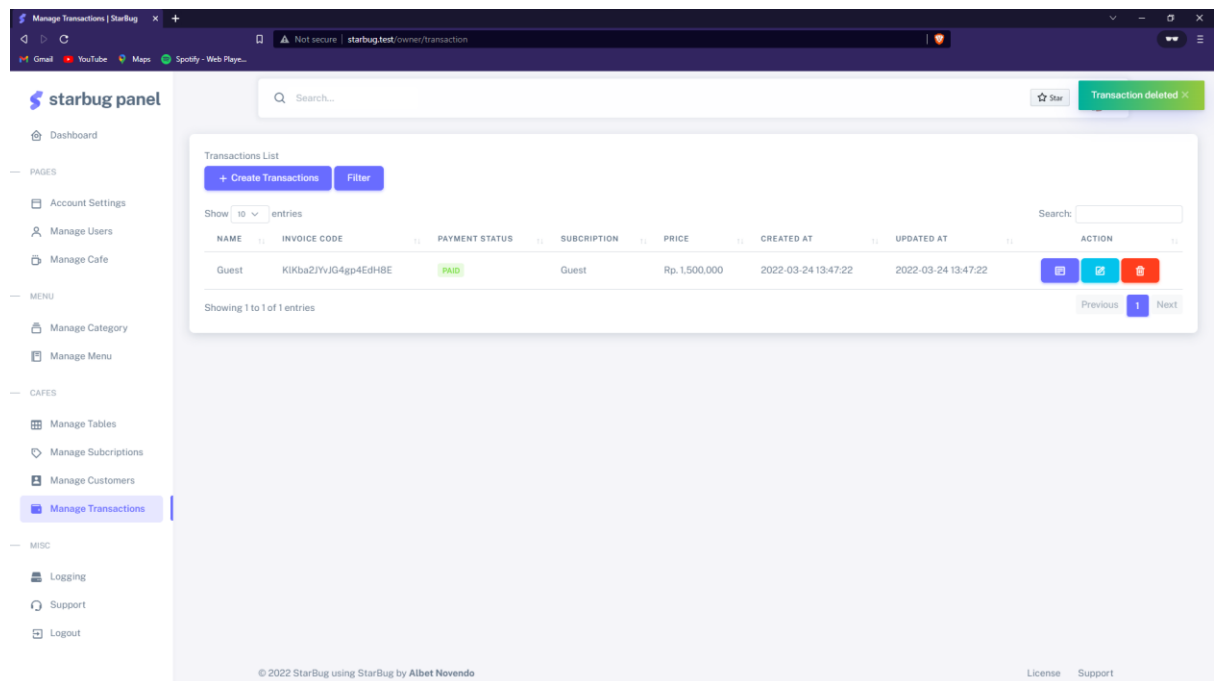
© 2022 StarBug using StarBug by Albet Novendo

License Support

- Mengedit Transaksi



- Menghapus Transaksi



10) Module Logging

Yang memiliki akses: Owner.

Berguna untuk melihat data dari setiap user yang masuk ke aplikasi StarBug.

Pengumpulan data dimulai dari URL yang diakses, header browser, IP, nama user yang login, bahkan sampai ke internal aplikasi.

