



Diversity And Inclusion Analysis

Department

All

Region

All

Age Group

All

KPI-1 Hiring History

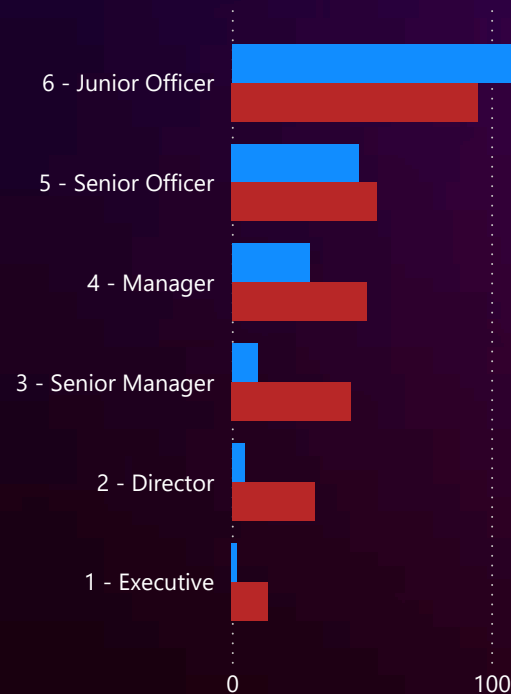
59%

of hire men

41%

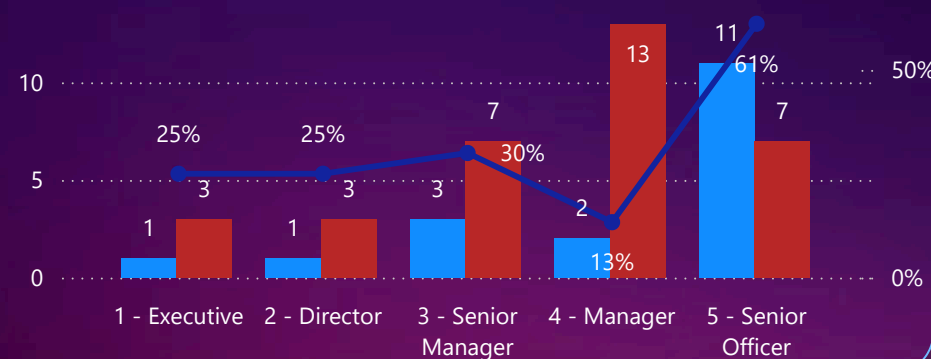
of hire women

Gender ● Female ● Male



KPI -2 Promotion FY21

Gender ● Female ● Male ● %women employees promoted



Time Spent in Job (in Years)

Gender ● Female ● Male



KPI-3 Performance Rating

FY20 leaver? ● No ● Yes



Diversity And Inclusion Analysis

Department

All

Region

All

Age Group

All

KPI-4 FY20 Performance

2.41

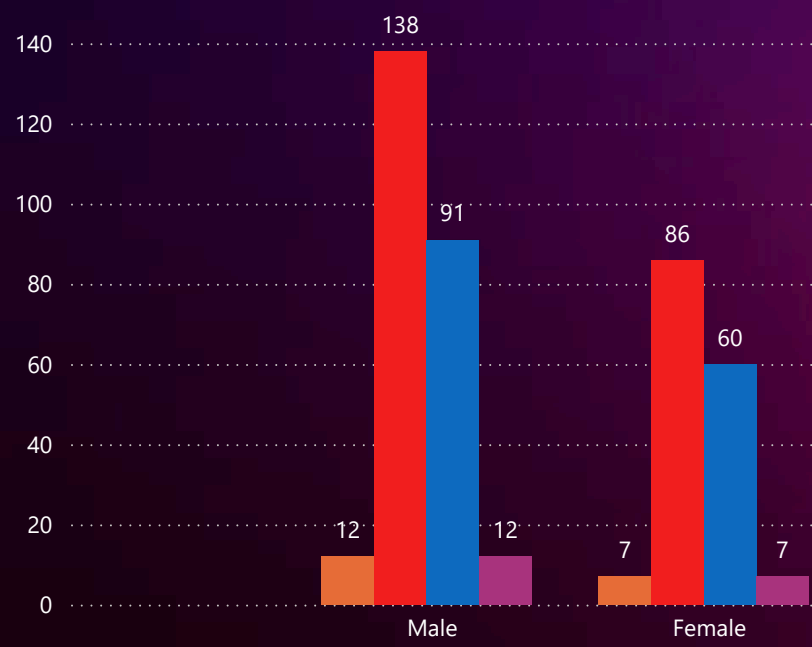
Avg Rating Men

2.42

Avg Rating Women

FY20 Performance Rating

1 2 3 4



KPI-5 Age Group

223

Employee from 20 to 29 Age Group

Age group

16 to 19
20 to 29
30 to 39
40 to 49
50 to 59
60 to 69

