

Watch Movie

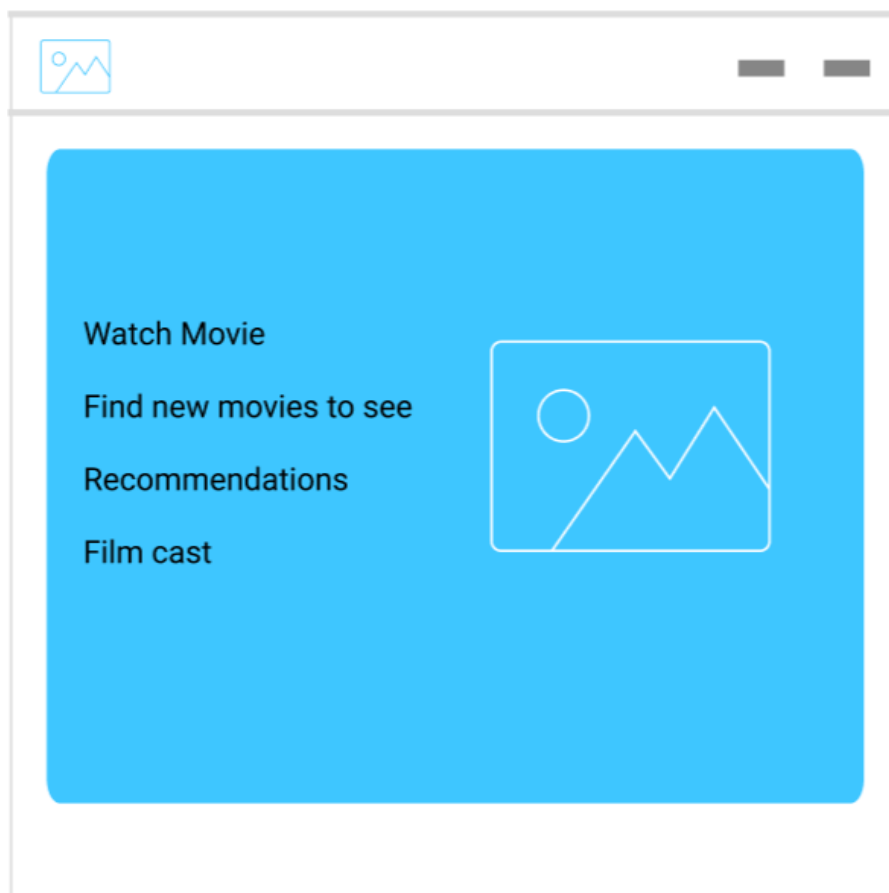
Vision

“Watch Movie” is a web-application which allows users to find new films that are based on their search.

Application should provide:

- Storing users, film ids
- Film search
- Random film choice
- Display movie details(overview, votes, genres, popularity)
- Display cast
- Display comments
- Display recommended films
- Updating watchlist(adding, removing)

1. Authorization



main page

Register scenario:

- User enter the site
- User clicks the “Register” button
- Application display new page that contain the form with next fields: username, mail, password
- If any data is entered incorrectly, incorrect data messages are displayed
- If entered data is valid, then record is adding to database
- If error occurs, then error message is displaying

Cancel operation scenario, first case:

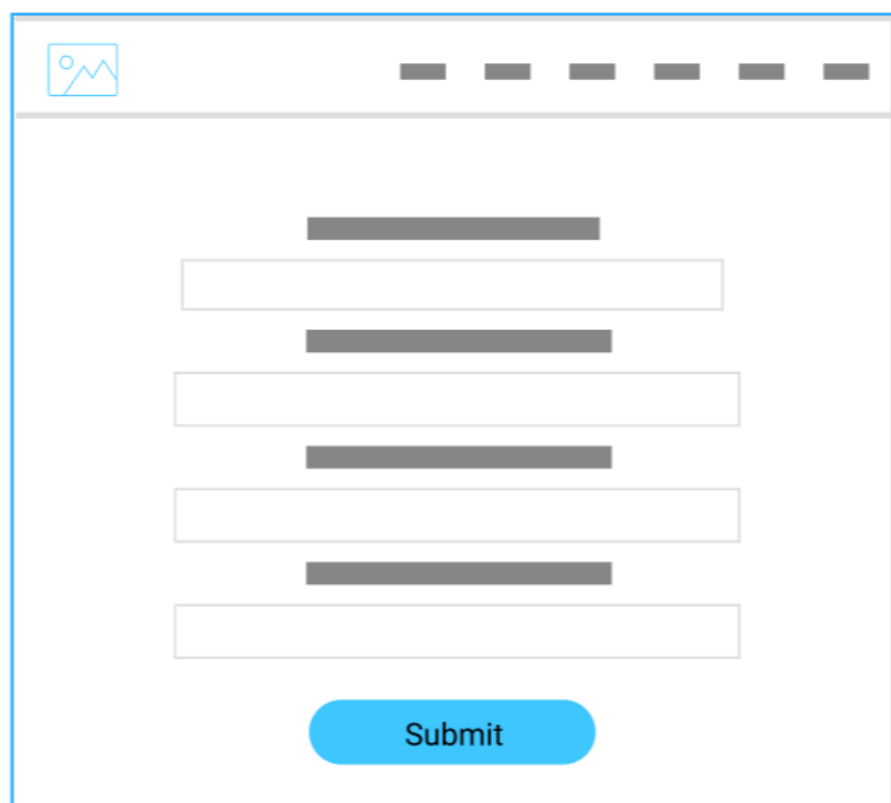
- User clicks the logo or browser “left arrow” button and returns to the main page

Cancel operation scenario, second case:

- User clicks login button in the top right corner and enter the login page

Cancel operation scenario, third case:

- User clicks login button in the glassy form under the tag “Already have an account?” and enter the login page



register page

Login scenario:

- User enter the site
- User clicks the "Login" button
- Application display new page that contain the form with next fields: username, password
- If any data is entered incorrectly, incorrect data messages are displayed
- If entered data is valid, user enters the search page
- If error occurs, then error message is displaying

Cancel operation scenario, first case:

- User clicks the logo or browser "left arrow" button and returns to the main page

Cancel operation scenario, second case:

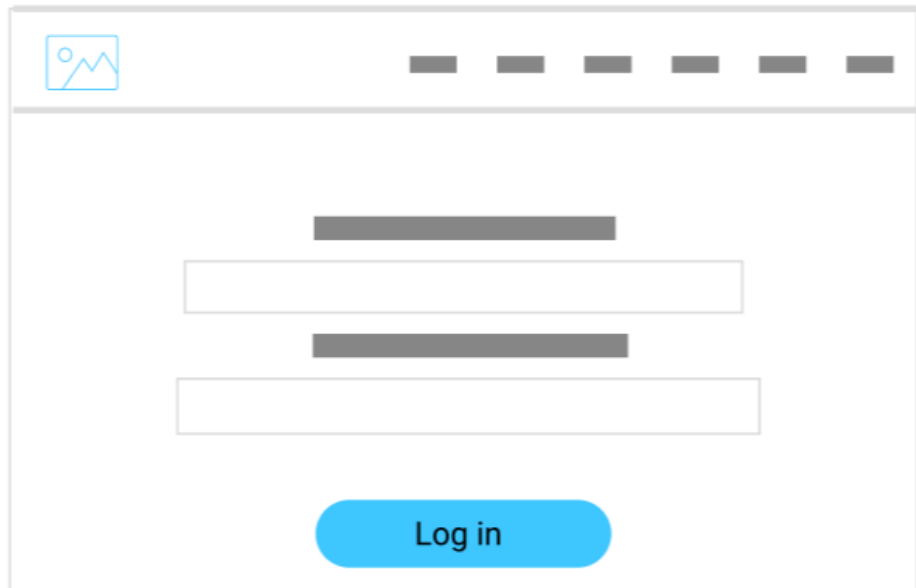
- User clicks the register button in the top right corner and enter the register page

Cancel operation scenario, third case:

- User clicks the register button in the glassy form under the tag "Do not have an account?" and enter the login page

Cancel operation scenario, fourth case:

- User clicks reset button in the glassy form under the tag "Forgot your password?" and enter the reset page
- User enter his mail and click button "Request Password Reset"
- After that user need to enter his mail and open watch.movie.helper message
- Watch.movie.helper message provides link to reset users password



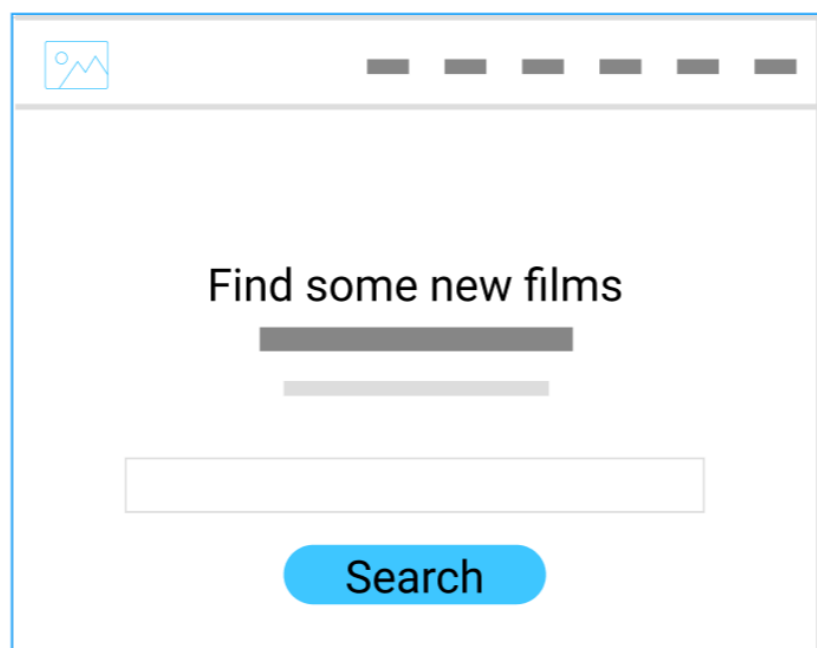
login page

2. Search Page

User successfully enters the site and automatically redirected to search page.

Main scenario:

- User enter movie title and press "search" button
- After a few seconds user redirects to result page with movie info, movie details, cast, comments, recommended films
- If movie is not exists, redirects user to search page and inform about the occurred situation

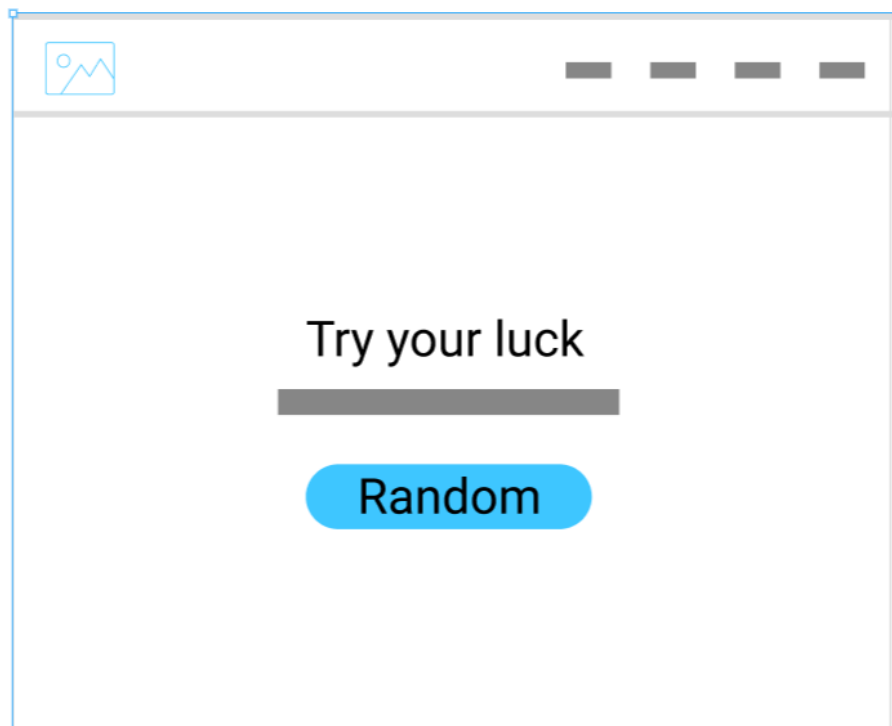


3. Random Page

User successfully enters the site and automatically redirected to search page. User click the “Random” button in the right top area of the site and redirects to random page.

Main scenario:

- User press “random” button
- After a few seconds user redirects to result page with movie info, movie details, cast, comments, recommended films



4. Watchlist

User successfully enters the site and automatically redirected to search page. User click the “Watchlist” button in the right top area of the site and redirects to watchlist page.

Main scenario:

- Slider with recommended films appear

Alternative:

- Message appears “You don’t added any film yet”
- User clicks link “Find some movies” under the message and redirects to search page

