

1/6/2003



5/31/2005



Product Name

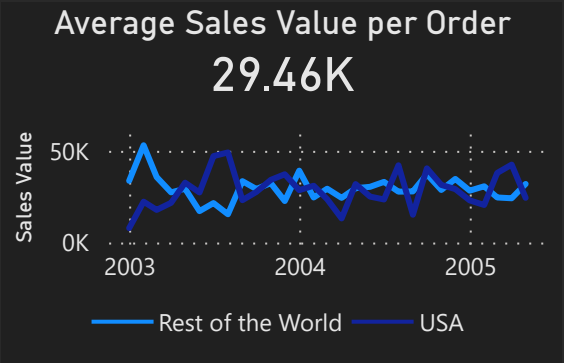
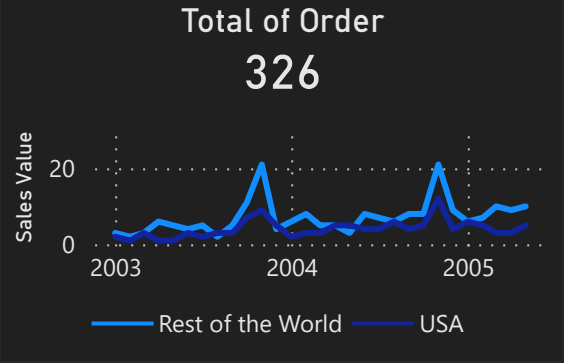
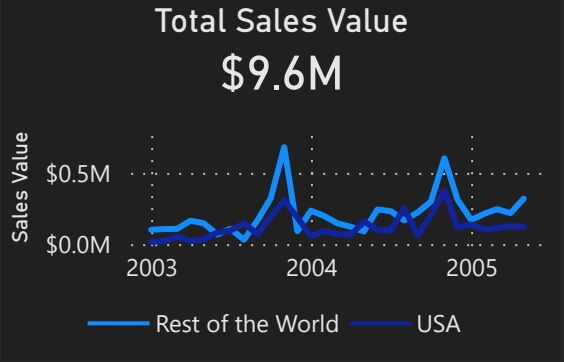
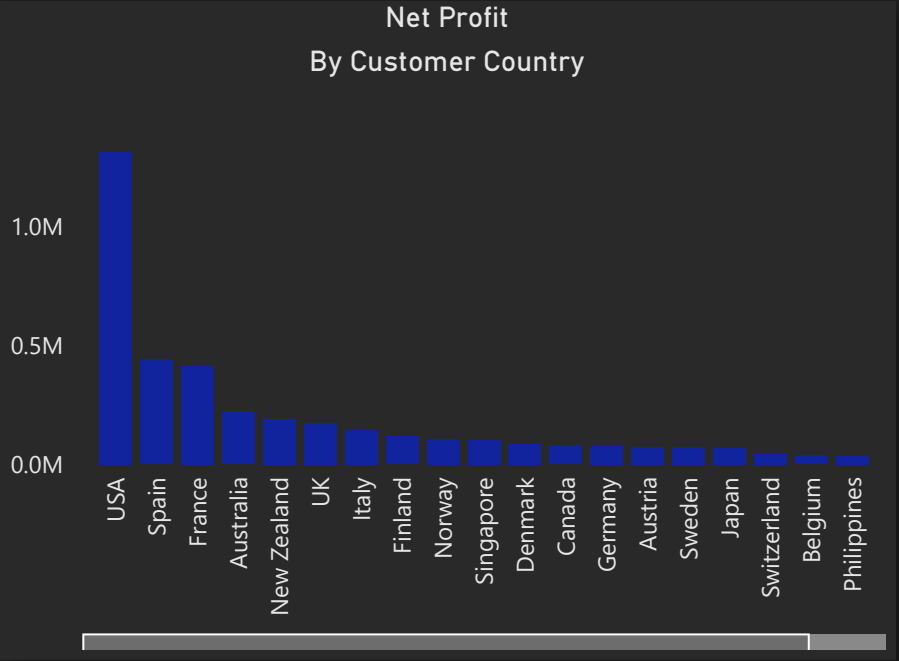
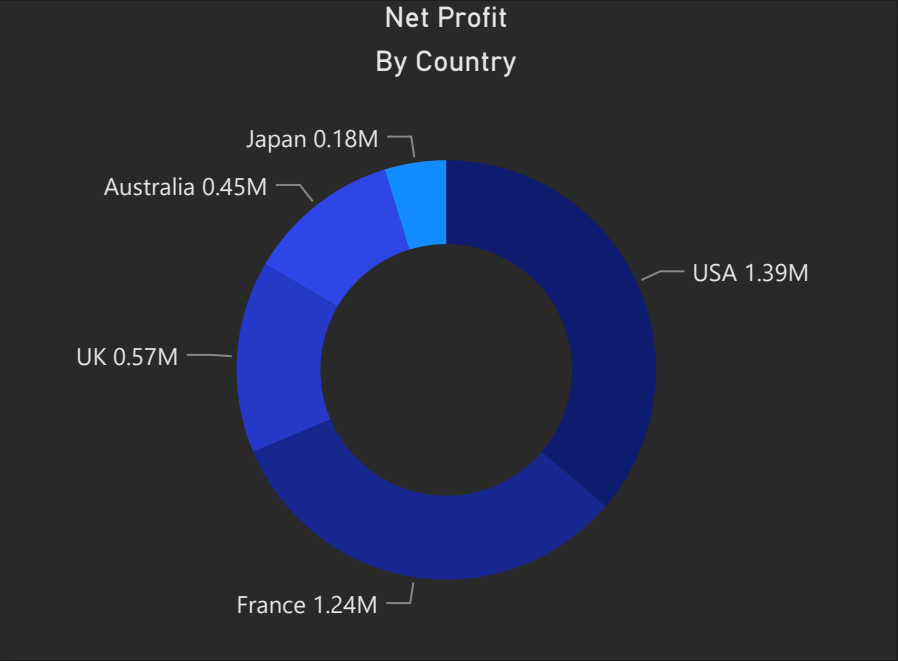
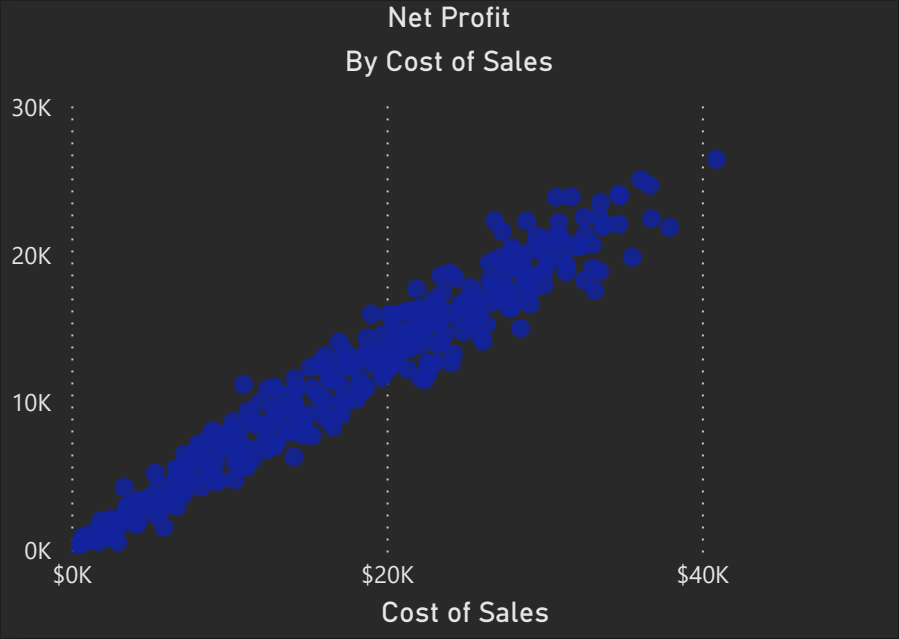
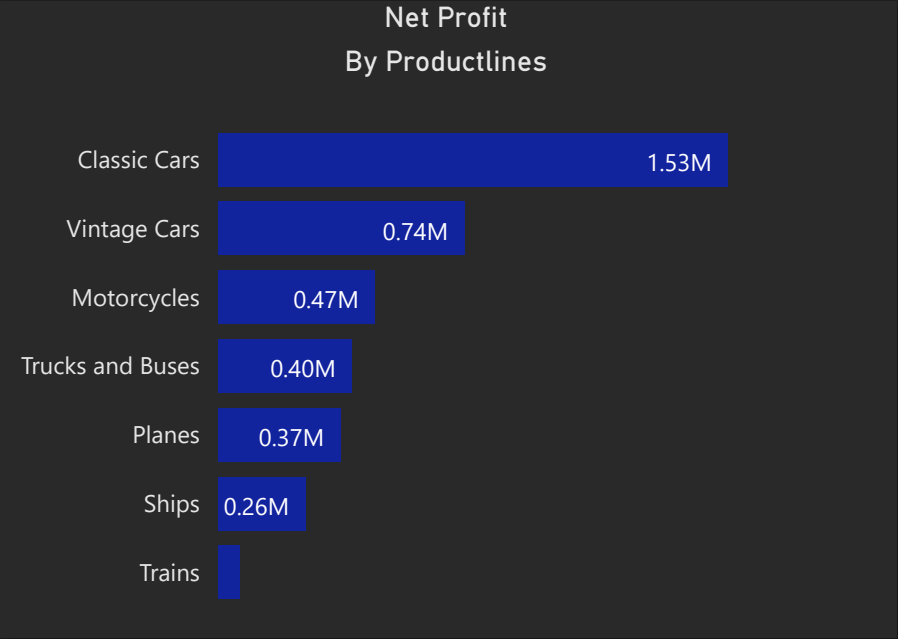
- ☐ Select all
- ☐ 18th century schooner
- ☐ 18th Century Vintage Hors...
- ☐ 1900s Vintage Bi-Plane
- ☐ 1900s Vintage Tri-Plane
- ☐ 1903 Ford Model A
- ☐ 1904 Buick Runabout
- ☐ 1911 Ford Town Car
- ☐ 1912 Ford Model T Delivery...
- ☐ 1913 Ford Model T Speedst...
- ☐ 1917 Grand Touring Sedan
- ☐ 1917 Maxwell Touring Car
- ☐ 1926 Ford Fire Engine
- ☐ 1928 British Royal Navy Air...
- ☐ 1928 Ford Phaeton Deluxe
- ☐ 1928 Mercedes-Benz SSK
- ☐ 1930 Buick Marquette Phae...
- ☐ 1932 Alfa Romeo 8C2300 S...
- ☐ 1932 Model A Ford J-Coupe
- ☐ 1934 Ford V8 Coupe
- ☐ 1936 Chrysler Airflow
- ☐ 1936 Harley Davidson El Kn...

Go to Page 2

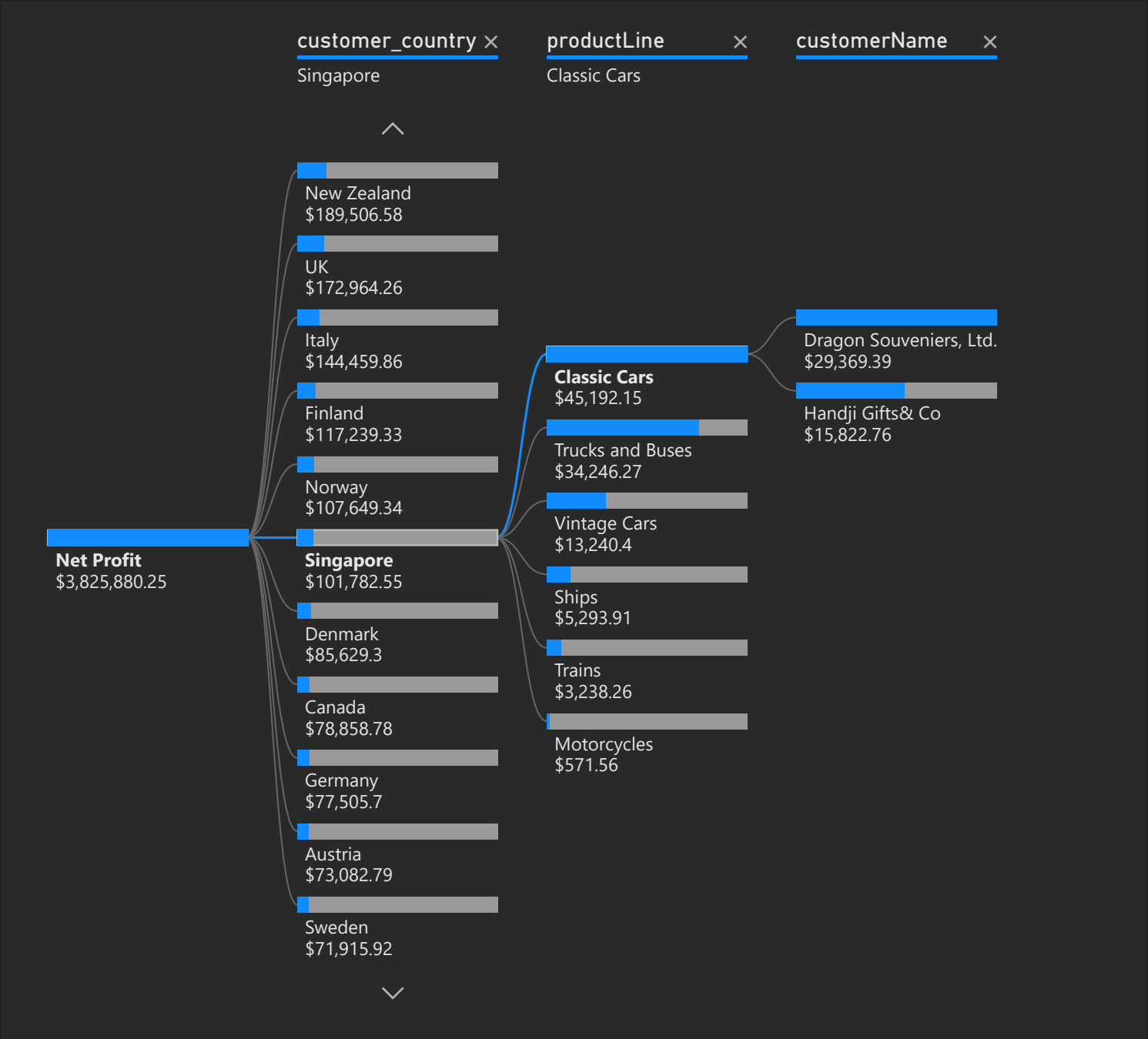
Classic Model | Sales Dashboard

Net Profit

Sales



Classic Model | Sales Dashboard



Year	Month	Sum of sales_value	sales_value MoM%	sales_value YTD
2003	January	\$116,692.77		\$116,692.77
2004	January	\$292,385.21	5.66%	\$292,385.21
2005	January	\$307,737.02	-28.24%	\$307,737.02
2003	February	\$128,403.64	10.04%	\$245,096.41
2004	February	\$289,502.84	-0.99%	\$581,888.05
2005	February	\$317,192.17	3.07%	\$624,929.19
2003	March	\$160,517.14	25.01%	\$405,613.55
2004	March	\$217,691.26	-24.81%	\$799,579.31
2005	March	\$359,711.96	13.41%	\$984,641.15
2003	April	\$185,848.59	15.78%	\$591,462.14
2004	April	\$187,575.77	-13.83%	\$987,155.08
2005	April	\$344,820.62	-4.14%	\$1,329,461.77
2003	May	\$179,435.55	-3.45%	\$770,897.69
2004	May	\$248,325.3	32.39%	\$1,235,480.38
2005	May	\$441,474.94	28.03%	\$1,770,936.71
2003	June	\$150,470.77	-16.14%	\$921,368.46
2004	June	\$343,370.74	38.27%	\$1,578,851.12
2003	July	\$201,940.36	34.21%	\$1,123,308.82
2004	July	\$325,563.49	-5.19%	\$1,904,414.61
2003	August	\$178,257.11	-11.73%	\$1,301,565.93
2004	August	\$419,327.09	28.80%	\$2,323,741.7
2003	September	\$236,697.85	32.78%	\$1,538,263.78
2004	September	\$283,799.8	-32.32%	\$2,607,541.5
2003	October	\$514,336.21	117.30%	\$2,052,599.99
2004	October	\$500,233.86	76.26%	\$3,107,775.36
2003	November	\$988,025.15	92.10%	\$3,040,625.14
2004	November	\$979,291.98	95.77%	\$4,087,067.34
2003	December	\$276,723.25	-71.99%	\$3,317,348.39
2004	December	\$428,838.17	-56.21%	\$4,515,905.51