

Retail Transaction Dashboard

Payment Method

Category

Select date range

Revenue

\$8.69B

Number of Customer

3,998

Profit

\$2.03B

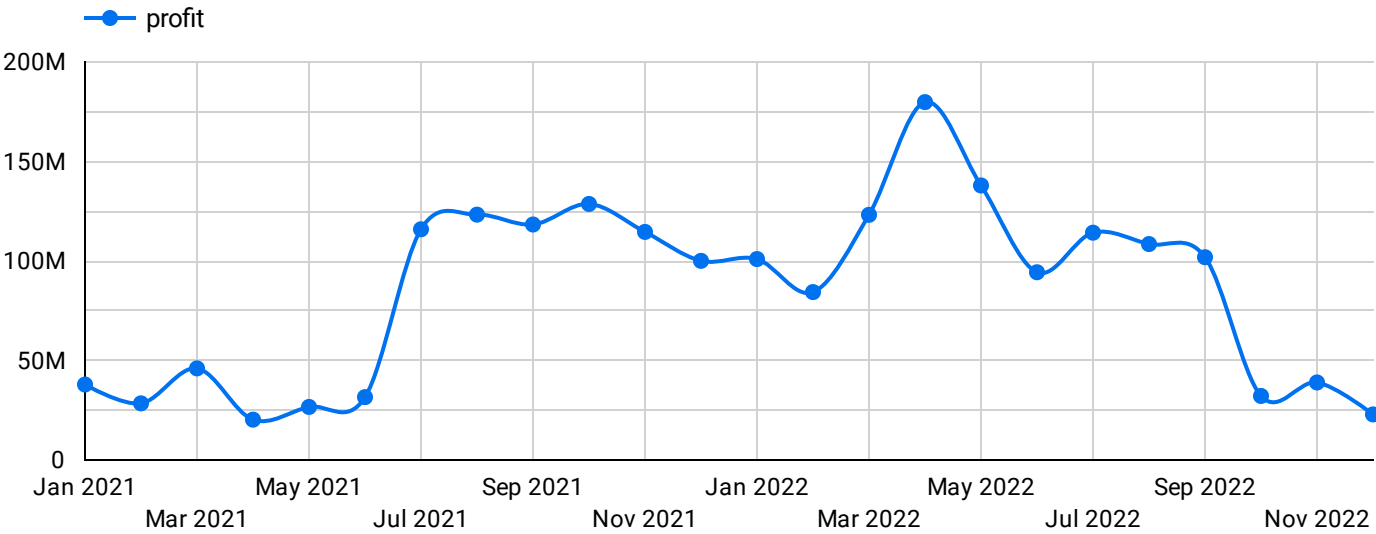
Discount

\$33.83M

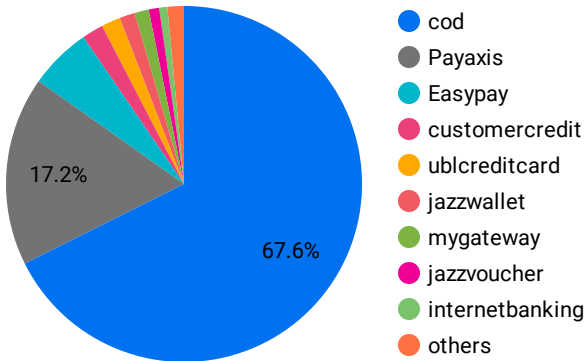
Quantity

13,559

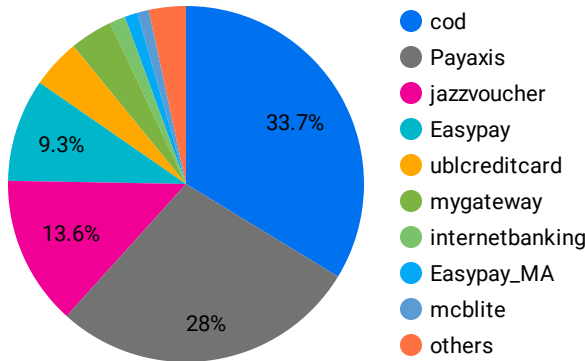
Sales Trend



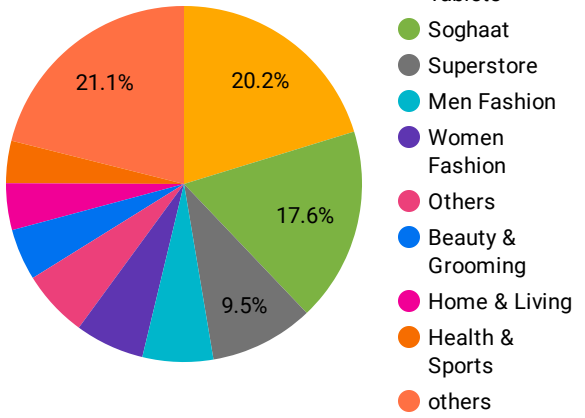
Transaction per payment



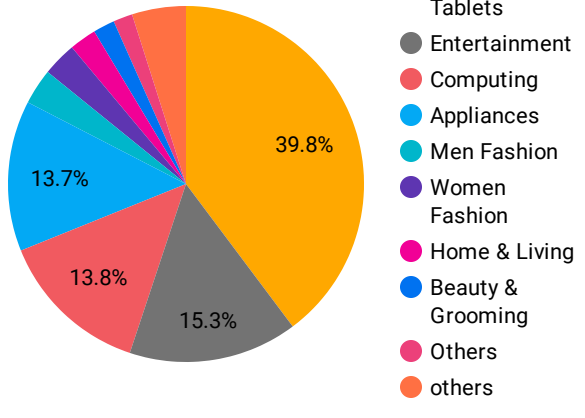
Value per payment



Transaction per category



Value per category



Product Summary

	sku_name	before_disco...	qty_ordered	discount_amount	profit
1.	IDROID_BALRX7-Gold	1,037,504,000	2,000	0	132,240,000
2.	MACBOOK PRO 15-INCH 2.2GH...	177,190,000	13	0	63,788,400
3.	samsung_K6000 49	103,887,280	20	0	27,815,640
4.	samsung_galaxy-s7-edge-pearl-...	88,044,000	16	0	27,329,600
5.	MACBOOK PRO 13-INCH 2.7GHZ	69,600,000	8	0	25,752,000
6.	Apple iPhone 6S 128GB	75,863,304	12	0	25,035,120
7.	Apple iPhone 6S Plus 16GB Silver	129,997,720	26	0	24,619,608
8.	Lenovo Zuk	69,017,970	35	0	24,157,000
9.	Samsung A0K5000	71,527,862	25	0	22,881,500

1 - 100 / 3202

Customer Summary

	customer_id	before_discount	qty_ordered	discount_amount	profit
1.	C206125L	520,122,250	1,010	0	66,519,620
2.	C460487L	518,752,000	1,000	0	66,120,000
3.	C378684L	122,152,408	33	0	31,572,474
4.	C492850L	114,752,710	47	440,800	29,353,162
5.	C374672L	109,412,998	71	0	26,888,858
6.	C200115L	102,398,478	33	0	24,867,442
7.	C520373L	67,046,028	34	0	23,466,800
8.	C781213L	86,534,202	36	0	20,157,146
9.	C514506L	60,280,702	21	0	20,060,160

1 - 100 / 3998