







ROYAL KITCHEN

Sales Dashboard

16 Mar 2015 - 15 Apr 2015

Top Category By Sales



 Rotis	RP 147.500	1
 Poultry	RP 79.500	1
 Adjustments	RP	0 0
 Others	RP	0 0

Top Menu Items By Sales

1	Masala Kulcha	RP	147.500	1
2	Royal Tangri Kebab	RP	79.500	1

Sales Today

RP 0

 Net Sales Today

RP 0

 Total Sales Today

Customer Today

RP 0

 Average Sales/Customer

0 Customer(s) Today

Invoice Today



RP 0

 Average Sales/Inv oice

0 Invoice(s) Today





Payment Methods



 Debit	RP 227.000	1
 Total	RP 227.000	1

Sales Type



 Dine In	RP 227.000	1
 Delivery	RP 0	0
 Take Out	RP 0	0
 Total	RP 227.000	1