

Valsa para uma menininha

Toquinho e Vinicius

Transcrição: Ale Hilário

violão

A **Bm(11)** **C#m** **C#7** **F#m**

C#7 **F#m** **E** **F#m** **F#7(b9)**

Bm7 **C°** **C#m7** **F#7(b9)** **B4** **B** **E7(9)**

T
A
B

2 0 0 0 0 5 4 3 2 2 2 2

3 2 4 1 1 3 4 1 1 2 3 1 1 3 4 1 1 2 1 3

1. 2. 3. 4. 5. 6. 7. 8. 9. 10. 11. 12. 13. 14. 15. 16. 17. 18. 19. 20. 21. 22. 23. 24. 25. 26. 27. 28. 29. 30. 31. 32. 33. 34. 35. 36. 37. 38. 39. 40. 41. 42. 43. 44. 45. 46. 47. 48. 49. 50. 51. 52. 53. 54. 55. 56. 57. 58. 59. 60. 61. 62. 63. 64. 65. 66. 67. 68. 69. 70. 71. 72. 73. 74. 75. 76. 77. 78. 79. 80. 81. 82. 83. 84. 85. 86. 87. 88. 89. 90. 91. 92. 93. 94. 95. 96. 97. 98. 99. 100.

Chord diagrams: A, Bm(11), C#m, C#7, F#m

TAB: 7 7 2 0 0 2 0 0 3 0 0 5 4 3 2 4 2

Chord diagrams: C#7, F#m, E, F#m, F#7(b9)

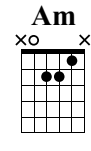
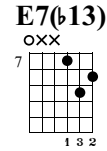
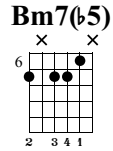
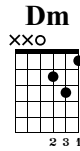
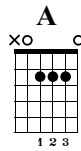
TAB: 2 4 2 2 2 4 2 2 1 2 2 2 2 3 2 2 2

Chord diagrams: Bm7, C°, C#m7, F#7(b9), B4, B, E7(9)

TAB: 5 3 3 4 2 4 7 5 7 3 2 2 5 4 4 4 2 2 7 9 7 7 7 7 0

Chord diagrams: Am, Am7M, Am7, A7(9), Dm

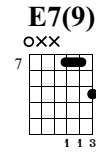
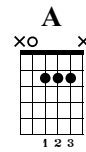
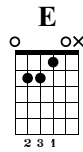
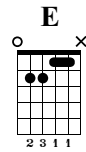
TAB: 7 7 5 8 8 5 8 8 5 8 7 5 8 6 8 7 7 6 7 5



0 2 0 3 2 0 (3) 3 5 6 7 6 8 7 1 0 5 8 7 5

0 2 0 0 (0) 7 7 7 9 7 0

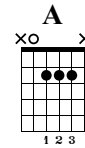
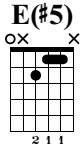
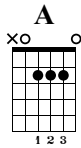
0 0 0 7 0 0



8 7 6 5 7 1 1 1 0 1 1 2 2 0 10 12 10 9 9 7 10 9 7 0

7 2 2 2 2 2 2 2 2 2 2 2 2 0 7 7 7 0

0 0 0 0 0 0 0 0 0 0 0 0 0 0 0 0 0 0



2 2 2 2 0 2 1 1 2 2 2 0 (2) (2) (0)

2 2 2 2 0 2 1 1 2 2 2 0 (2) (2) (0)

0 0 0 0 0 0 0 0 0 0 0 0 (2) (2) (0)