

Year	2010			2011			2012			2013			2014			2015			2016			2017			Total
Team	Loss	Win	Total	Loss	Win	Total	Loss	Win	Total	Loss	Win	Total	Loss	Win	Total	Loss	Win	Total	Loss	Win	Total	Loss	Win	Total	
Arizona Cardinals	11	5	16	8	8	16	11	5	16	6	10	16	6	11	17	4	14	18	9	7	16	6	5	11	126
Atlanta Falcons	4	13	17	7	10	17	4	14	18	12	4	16	10	6	16	8	8	16	6	13	19	4	7	11	130
Baltimore Ravens	5	13	18	5	13	18	6	14	20	8	8	16	7	11	18	11	5	16	8	8	16	5	6	11	133
Buffalo Bills	12	4	16	10	6	16	10	6	16	10	6	16	7	9	16	8	8	16	9	7	16	5	6	11	123
Carolina Panthers	14	2	16	10	6	16	9	7	16	5	12	17	10	8	18	2	17	19	10	6	16	3	8	11	129
Chicago Bears	6	12	18	8	8	16	6	10	16	8	8	16	11	5	16	10	6	16	13	3	16	8	3	11	125
Cincinnati Bengals	12	4	16	8	9	17	7	10	17	6	11	17	7	10	17	5	12	17	10	6	16	6	5	11	128
Cleveland Browns	11	5	16	12	4	16	11	5	16	12	4	16	9	7	16	13	3	16	15	1	16	11		11	123
Dallas Cowboys	10	6	16	8	8	16	8	8	16	8	8	16	5	13	18	12	4	16	4	13	17	6	6	12	127
Denver Broncos	12	4	16	9	9	18	4	13	17	4	15	19	5	12	17	4	15	19	7	9	16	8	3	11	133
Detroit Lions	10	6	16	7	10	17	12	4	16	9	7	16	6	11	17	9	7	16	8	9	17	5	6	11	126
Green Bay Packers	6	14	20	2	15	17	6	12	18	9	8	17	5	13	18	7	11	18	7	12	19	6	5	11	138
Houston Texans	10	6	16	7	11	18	5	13	18	14	2	16	7	9	16	8	9	17	8	10	18	7	4	11	130
Indianapolis Colts	7	10	17	14	2	16	6	11	17	6	12	18	6	13	19	8	8	16	8	8	16	8	3	11	130
Jacksonville Jaguars	8	8	16	11	5	16	14	2	16	12	4	16	13	3	16	11	5	16	13	3	16	4	7	11	123
Kansas City Chiefs	7	10	17	9	7	16	14	2	16	6	11	17	7	9	16	6	12	18	5	12	17	5	6	11	128
Los Angeles Chargers																						6	5	11	11
Los Angeles Rams																			12	4	16	3	8	11	27
Miami Dolphins	9	7	16	10	6	16	9	7	16	8	8	16	8	8	16	10	6	16	7	10	17	7	4	11	124
Minnesota Vikings	10	6	16	13	3	16	7	10	17	11	5	16	9	7	16	6	11	17	8	8	16	2	9	11	125
New England Patriots	3	14	17	4	15	19	5	13	18	5	13	18	4	15	19	5	13	18	2	17	19	2	9	11	139
New Orleans Saints	6	11	17	4	14	18	9	7	16	6	12	18	9	7	16	9	7	16	9	7	16	3	8	11	128
New York Giants	6	10	16	7	13	20	7	9	16	9	7	16	10	6	16	10	6	16	6	11	17	9	2	11	128
New York Jets	6	13	19	8	8	16	10	6	16	8	8	16	12	4	16	6	10	16	11	5	16	7	4	11	126
Oakland Raiders	8	8	16	8	8	16	12	4	16	12	4	16	13	3	16	9	7	16	5	12	17	6	5	11	124
Philadelphia Eagles	7	10	17	8	8	16	12	4	16	7	10	17	6	10	16	9	7	16	9	7	16	1	10	11	125
Pittsburgh Steelers	5	14	19	6	12	18	8	8	16	8	8	16	6	11	17	7	11	18	6	13	19	2	9	11	134
San Diego Chargers	7	9	16	8	8	16	9	7	16	8	10	18	7	9	16	12	4	16	11	5	16				114
San Francisco 49ers	10	6	16	4	14	18	6	13	19	5	14	19	8	8	16	11	5	16	14	2	16	10	1	11	131
Seattle Seahawks	10	8	18	9	7	16	6	12	18	3	16	19	5	14	19	7	11	18	7	11	18	4	7	11	137
St. Louis Rams	9	7	16	14	2	16	9	7	16	9	7	16	10	6	16	9	7	16							96
Tampa Bay Buccaneers	6	10	16	12	4	16	9	7	16	12	4	16	14	2	16	10	6	16	7	9	16	7	4	11	123
Total	267	267	534	268	267	535	268	266	534	268	266	534	268	266	534	267	267	534	269	265	534	177	177	354	4093

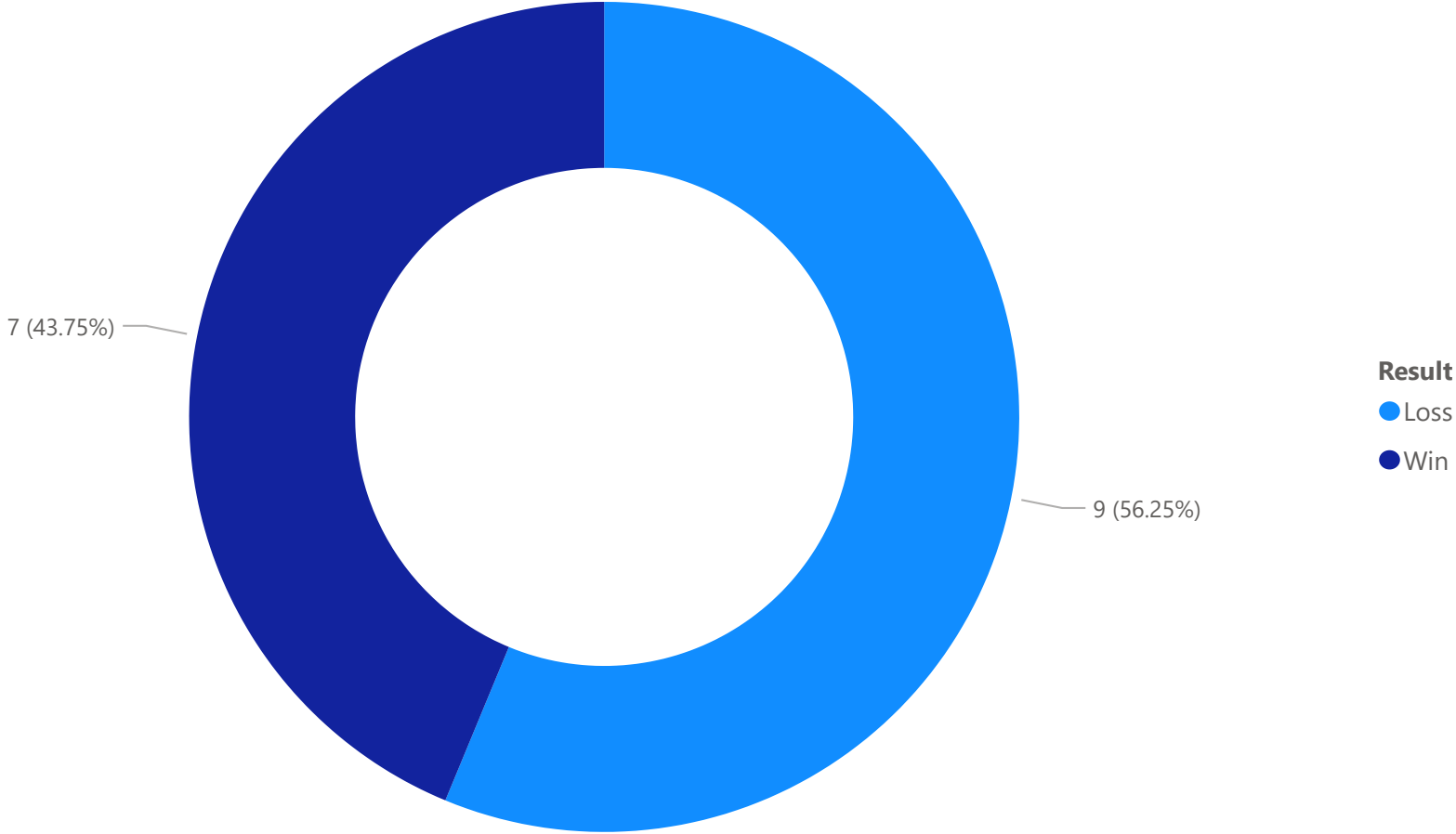
Recuento de Result por Result y Team

Team

Arizona Cardinals

Year

2016



GameLocation

Away

Home

Neutral

Year

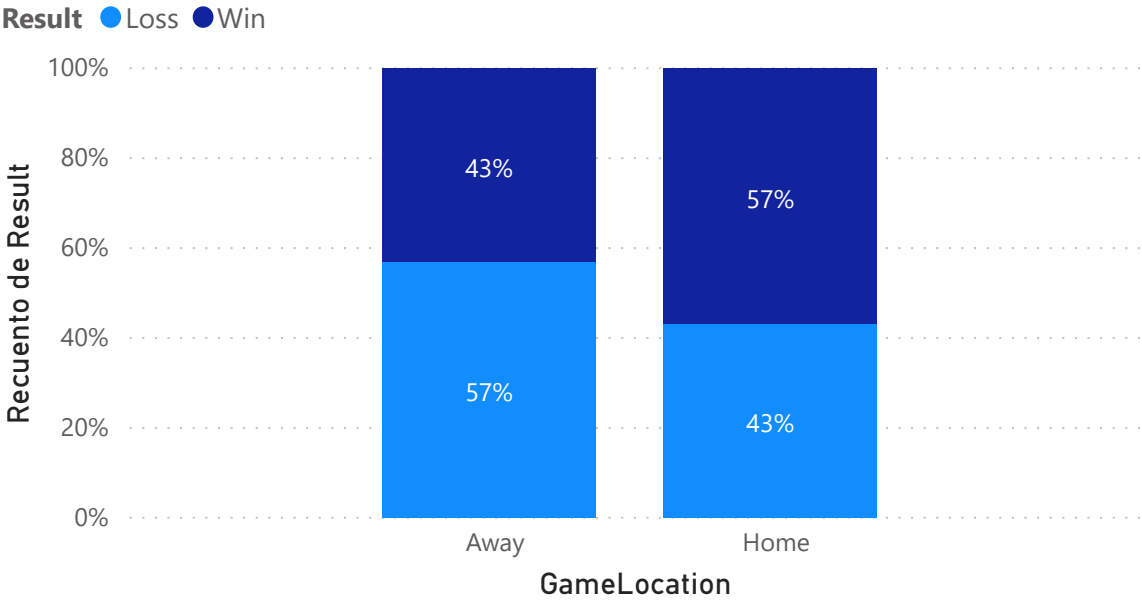
Todas

Team

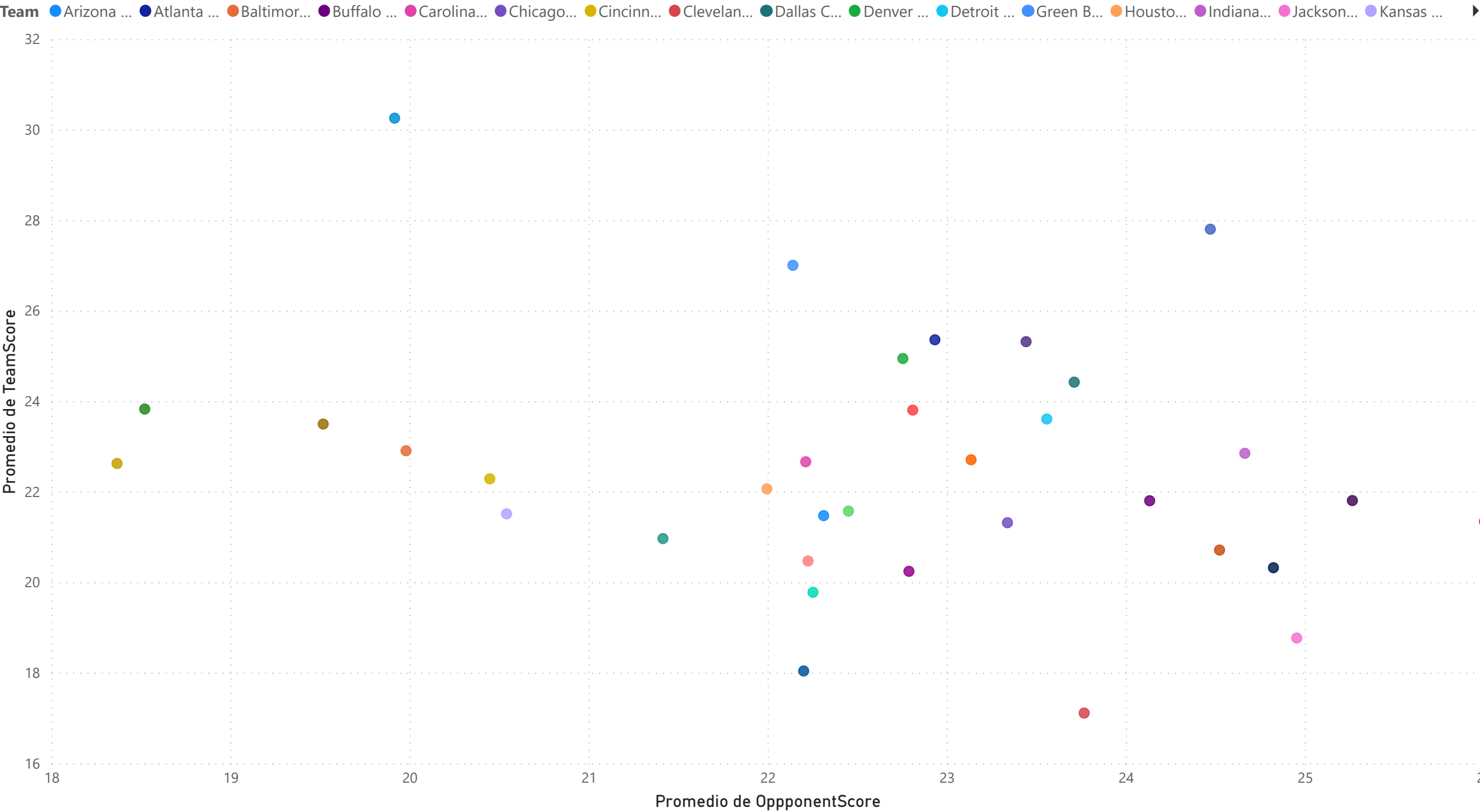
Todas

GameLocation	2010	2011	2012	2013	2014	2015	2016	2017	Total
☐ Away	266	267	266	266	266	266	266	177	2040
Loss	147	154	153	160	154	144	157	95	1164
Win	119	113	113	106	112	122	109	82	876
☐ Home	266	266	266	266	266	266	266	177	2039
Loss	119	113	114	107	113	122	111	82	881
Win	147	153	152	159	153	144	155	95	1158
Total	532	533	532	532	532	532	532	354	4079

Recuento de Result por GameLocation y Result



Promedio de OppponentScore y Promedio de TeamScore por Team



Year

2016

Team	PassingAttempts	PassingCompletions	Promedio de % Recepción
Minnesota Vikings	588	414	70.30 %
New Orleans Saints	674	472	70.19 %
Atlanta Falcons	635	444	69.84 %
Dallas Cowboys	521	349	68.13 %
Kansas City Chiefs	580	385	67.35 %
Washington Redskins	607	407	66.78 %
Miami Dolphins	513	345	66.73 %
New England Patriots	693	461	66.31 %
Seattle Seahawks	627	408	65.42 %
Cincinnati Bengals	563	364	65.38 %
Detroit Lions	626	406	65.18 %
Green Bay Packers	748	483	64.77 %
Pittsburgh Steelers	692	445	64.69 %
Baltimore Ravens	679	439	64.50 %
Indianapolis Colts	584	370	63.74 %
New York Giants	642	400	62.41 %
Philadelphia Eagles	609	380	62.28 %
Oakland Raiders	641	397	62.09 %
Tampa Bay Buccaneers	578	355	61.82 %
Chicago Bears	559	347	61.74 %
San Diego Chargers	580	349	61.14 %
Tennessee Titans	504	307	61.14 %
Buffalo Bills	474	286	60.43 %
Cleveland Browns	567	338	59.47 %
Denver Broncos	570	339	59.47 %
Houston Texans	648	384	59.39 %
Arizona Cardinals	646	383	58.82 %
Jacksonville Jaguars	626	369	58.43 %
Los Angeles Rams	536	312	57.99 %
San Francisco 49ers	481	287	57.80 %
Total	19114	12042	63.04 %

Year

2017

Promedio de % Recepción por Team

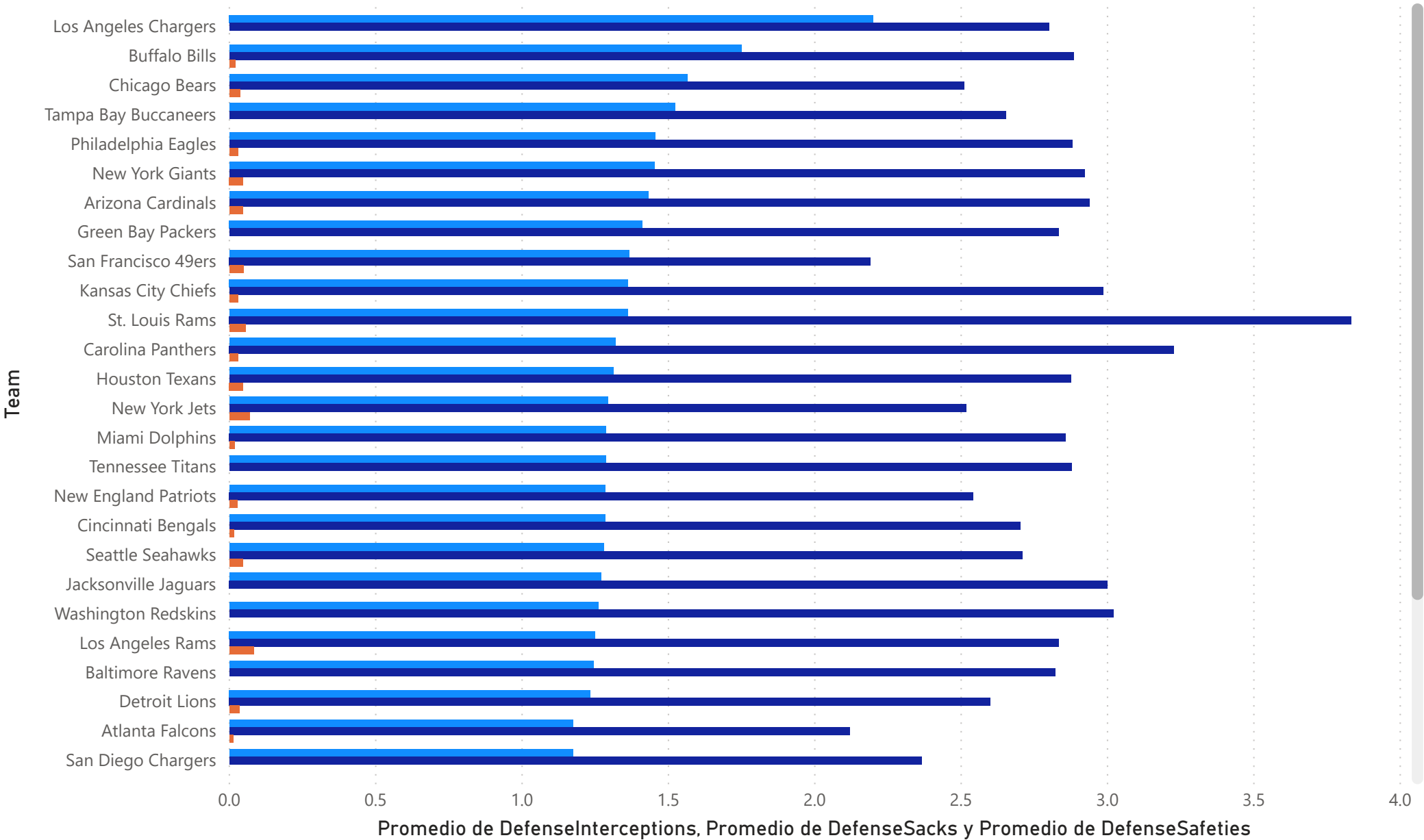
New Orleans Saints	Minnesota Vikings	Buffalo Bills	Seattle Seahawks	Philadelphia Eagles	Indianapolis Colts	Tampa Bay Buccane...
72.04%	67.16%	63.62%	62.75%			
Kansas City Chiefs	Oakland Raiders	Dallas Cowboys	Los Angeles Rams	60.62%	60.10%	59.92%
				Carolina Panth...	Houston Texans	Arizona Cardi...
New England Patriots	Baltimore Ravens	Pittsburgh Steelers	Tennessee Titans	Denver Broncos	San Francisco ...	Cleveland Br...
68.46%	64.52%	62.99%	62.33%			
New York Jets	Detroit Lions	Miami Dolphins	Cincinnati Bengals	59.64%	59.13%	59.10%
				Chicago Bears	Jacksonville Jaguars	54.77%
68.15%	63.80%	62.89%	62.11%	58.28%		
Atlanta Falcons	Green Bay Packers	Los Angeles Chargers	New York Giants	57.86%	57.77%	
68.03%	63.76%	62.88%	61.36%			

Result

Win

Promedio de DefenseInterceptions, Promedio de DefenseSacks y Promedio de DefenseSafeties por Team

Promedio de DefenseInterceptions Promedio de DefenseSacks Promedio de DefenseSafeties



Team	Away	Total
Los Angeles Chargers	18.17	18.17
Seattle Seahawks	19.41	19.41
New England Patriots	20.16	20.16
Pittsburgh Steelers	20.63	20.63
Cincinnati Bengals	20.85	20.85
Baltimore Ravens	22.01	22.01
Miami Dolphins	22.35	22.35
Kansas City Chiefs	22.48	22.48
St. Louis Rams	22.50	22.50
Dallas Cowboys	22.55	22.55
Atlanta Falcons	23.40	23.40
San Francisco 49ers	23.42	23.42
Minnesota Vikings	23.50	23.50
Houston Texans	23.70	23.70
Denver Broncos	23.97	23.97
New York Giants	24.00	24.00
Carolina Panthers	24.13	24.13
Arizona Cardinals	24.28	24.28
Green Bay Packers	24.61	24.61
Chicago Bears	24.66	24.66
Detroit Lions	24.73	24.73
New York Jets	24.89	24.89
San Diego Chargers	24.90	24.90
New Orleans Saints	24.95	24.95
Cleveland Browns	25.08	25.08
Tennessee Titans	25.26	25.26
Philadelphia Eagles	25.39	25.39
Oakland Raiders	25.68	25.68
Los Angeles Rams	25.85	25.85
Buffalo Bills	25.87	25.87
Washington Redskins	25.92	25.92
Jacksonville Jaguars	26.03	26.03
Tampa Bay Buccaneers	26.56	26.56
Total	23.90	23.90

