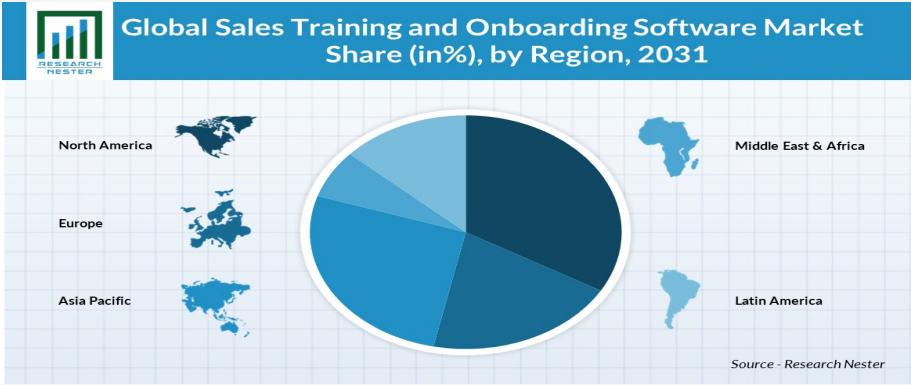
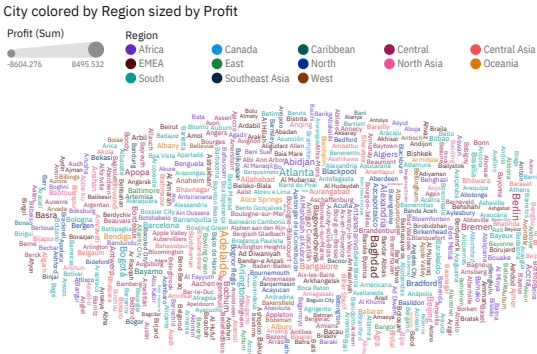


Global sales story



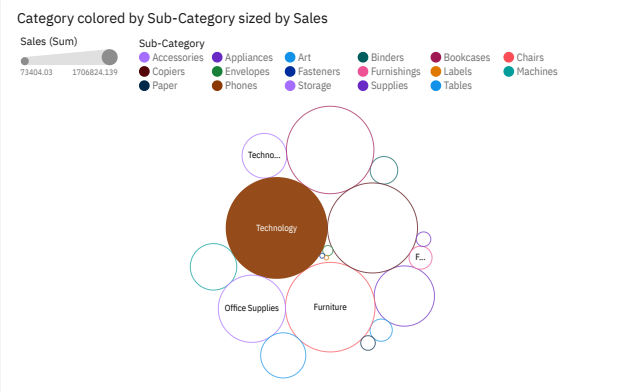
region sized by profit

- Chart Insights were not computed because this visualization is based on clipped data. Consider applying a filter to reduce the number of records, and to prevent the data from being clipped, before creating the visualization.



category sized by sub category

- Category Technology has the highest total Sales due to Sub-Category Phones.
- Add insight to favorites
- Sales is unusually high when Category is Technology.
- Add insight to favorites
- Sales is unusually high when the combination of Category and Sub-Category is Technology and Phones.
- Add insight to favorites
- Sales is unusually high when Sub-Category is Phones.
- Add insight to favorites



sales by category

- Sales is unusually high when Category is Technology.
- Add insight to favorites
- Category Office Supplies has the highest Total Quantity but is ranked #3 in Total Sales.
- Add insight to favorites
- Category Technology has the highest Total Sales but is ranked #2 in Total Quantity.
- Add insight to favorites



