

TechHub Sales Analysis

Year
All

\$1,392.32K

Total Revenue

\$0.70K

Avg Revenue

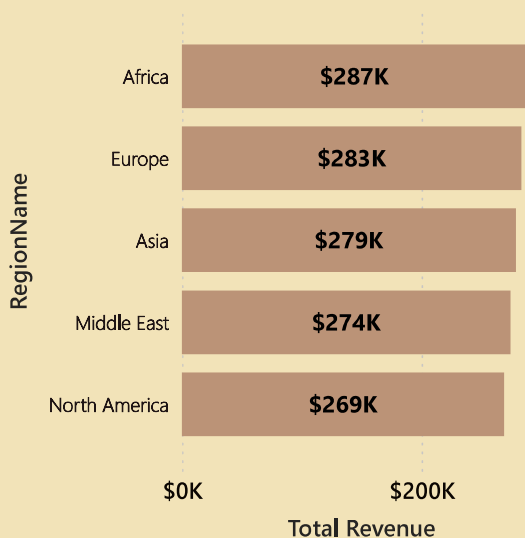
20

No Of Products

5092

Total Orders

Regional Sales Performance




Total Revenue

Avg Revenue

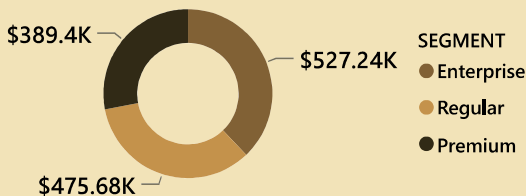
Total Orders

No Of
Products

By Category

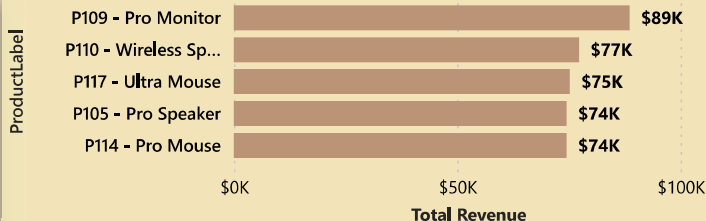


Segement Wise sales




CustomerID	Total Orders	Customer Lifetime Value
+ C066	81	23,795.00
+ C076	72	21,311.00
+ C036	60	19,583.00
+ C045	61	19,348.00
+ C010	77	19,076.00

Product Performance Overview



Monthly Performance



New Customers acquired Per Quarter

