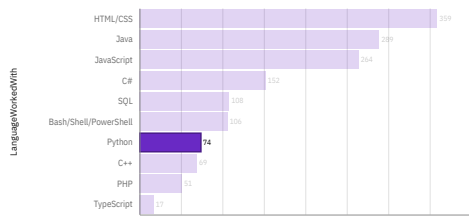
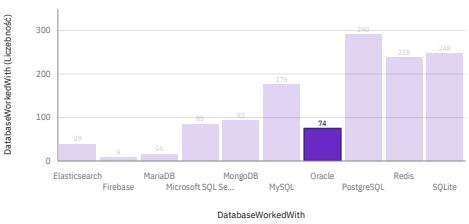


Current Technology Usage

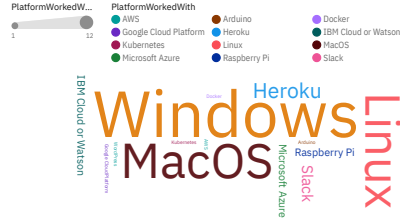
Top 10 Programming Languages Used



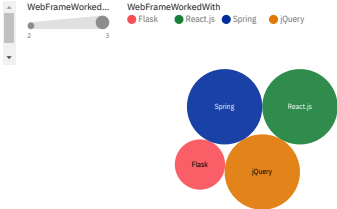
Top 10 databases



Platforms Worked With

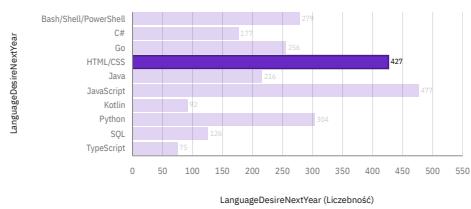


Top 10 Web Frameworks Worked With

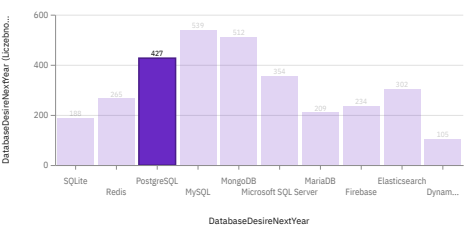


Future Technology Trend

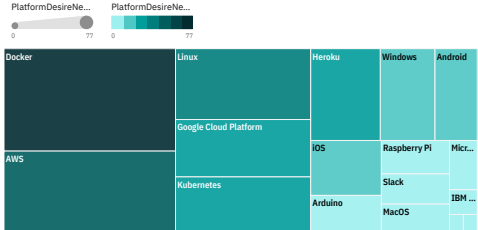
Top 10 LanguageDesireNextYear



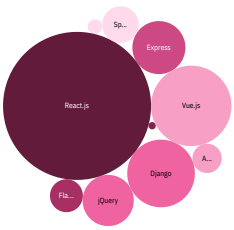
Top 10 DatabaseDesireNextYear



PlatformDesireNextYear



Top 10 WebFrameDesireNextYear



Respondent classified by Gender

Response	Percentage
No	100.0%

© Mapbox © OpenStreetMap

Respondent (liczba warstw odp.)

Age

Gender

Age	Female	Male
16	1	5
22	12	46
24	96	130
26	135	168
28	194	147
30	206	146
32	147	130
34	125	89
36	106	66
38	51	45
40	32	42
42	18	27
44	11	13
46	11	10
48	5	8
50	5	5
52	3	3
54	3	3
56	1	1
58	1	1
60	1	2
62	72	2

Gender	Bachelor's degree (BA, BS, B.Eng.)	Master's degree (MA, MS, M.Eng.)	Secondary school (e.g. American ...)	Some college/university study without a degree
Man	5341	2484	100	100
Woman	100	100	100	100