



Complimentary Multi-Point Inspection

Customer: YVETTE ARIAS Year/Model: 2010 Altima (4CYL, Cvt, 2wd)
Date: 7/24/2017 VIN: 1N4AL2APXAN402749 Mileage: 136677 mi Repair Order #: _____
Service Advisor: Daniel Renderos Technician: Francisco Mata

☒ CHECKED AND OK AT THIS TIME ☐ MAY NEED FUTURE ATTENTION ☐ REQUIRES IMMEDIATE ATTENTION ☐ NOT INSPECTED AT THIS TIME

INTERIOR / EXTERIOR

- | | | | | |
|-------------------------------------|--------------------------|--------------------------|-------------------------------------|--|
| <input checked="" type="checkbox"/> | <input type="checkbox"/> | <input type="checkbox"/> | <input type="checkbox"/> | HORN OPERATION |
| <input checked="" type="checkbox"/> | <input type="checkbox"/> | <input type="checkbox"/> | <input type="checkbox"/> | HEADLIGHTS / TURN SIGNALS / HIGH BEAMS / FOG LIGHTS |
| <input checked="" type="checkbox"/> | <input type="checkbox"/> | <input type="checkbox"/> | <input type="checkbox"/> | LEFT WIPER BLADE |
| <input checked="" type="checkbox"/> | <input type="checkbox"/> | <input type="checkbox"/> | <input type="checkbox"/> | RIGHT WIPER BLADE |
| <input checked="" type="checkbox"/> | <input type="checkbox"/> | <input type="checkbox"/> | <input type="checkbox"/> | TAIL LIGHTS / BRAKE LIGHTS / TURN SIGNALS / REVERSE LIGHTS / EXTERIOR LAMPS / REAR WIPER |
| <input checked="" type="checkbox"/> | <input type="checkbox"/> | <input type="checkbox"/> | <input checked="" type="checkbox"/> | IN-CABIN MICROFILTER |

UNDER HOOD

- | | | | | |
|-------------------------------------|--------------------------|--------------------------|--------------------------|-----------------------------------|
| <input checked="" type="checkbox"/> | <input type="checkbox"/> | <input type="checkbox"/> | <input type="checkbox"/> | ENGINE OIL |
| <input checked="" type="checkbox"/> | <input type="checkbox"/> | <input type="checkbox"/> | <input type="checkbox"/> | COOLANT |
| <input checked="" type="checkbox"/> | <input type="checkbox"/> | <input type="checkbox"/> | <input type="checkbox"/> | POWER STEERING FLUID |
| <input checked="" type="checkbox"/> | <input type="checkbox"/> | <input type="checkbox"/> | <input type="checkbox"/> | BRAKE FLUID |
| <input checked="" type="checkbox"/> | <input type="checkbox"/> | <input type="checkbox"/> | <input type="checkbox"/> | WINDSHIELD WASHER FLUID |
| <input checked="" type="checkbox"/> | <input type="checkbox"/> | <input type="checkbox"/> | <input type="checkbox"/> | AUTOMATIC TRANSMISSION FLUID |
| <input checked="" type="checkbox"/> | <input type="checkbox"/> | <input type="checkbox"/> | <input type="checkbox"/> | COOLING SYSTEM HOSES |
| <input checked="" type="checkbox"/> | <input type="checkbox"/> | <input type="checkbox"/> | <input type="checkbox"/> | HEATER / AC HOSES AND CONNECTIONS |
| <input checked="" type="checkbox"/> | <input type="checkbox"/> | <input type="checkbox"/> | <input type="checkbox"/> | RADIATOR CORE AND CAP |
| <input checked="" type="checkbox"/> | <input type="checkbox"/> | <input type="checkbox"/> | <input type="checkbox"/> | ENGINE AIR FILTER |
| <input checked="" type="checkbox"/> | <input type="checkbox"/> | <input type="checkbox"/> | <input type="checkbox"/> | DRIVE BELTS |



















UNDER VEHICLE

- | | | | | |
|-------------------------------------|--------------------------|--------------------------|-------------------------------------|--|
| <input checked="" type="checkbox"/> | <input type="checkbox"/> | <input type="checkbox"/> | <input type="checkbox"/> | REAR SHOCKS / SUSPENSION |
| <input checked="" type="checkbox"/> | <input type="checkbox"/> | <input type="checkbox"/> | <input type="checkbox"/> | REAR SUBFRAME |
| <input checked="" type="checkbox"/> | <input type="checkbox"/> | <input type="checkbox"/> | <input checked="" type="checkbox"/> | DIFFERENTIAL (CHECK CONDITION & LEAKS) |
| <input checked="" type="checkbox"/> | <input type="checkbox"/> | <input type="checkbox"/> | <input checked="" type="checkbox"/> | DRIVE SHAFT |
| <input checked="" type="checkbox"/> | <input type="checkbox"/> | <input type="checkbox"/> | <input type="checkbox"/> | MUFFLER / EXHAUST / MOUNTINGS |
| <input checked="" type="checkbox"/> | <input type="checkbox"/> | <input type="checkbox"/> | <input type="checkbox"/> | FRONT SHOCKS / SUSPENSION (CV BOOTS / TIE RODS / BUSHINGS) |
| <input checked="" type="checkbox"/> | <input type="checkbox"/> | <input type="checkbox"/> | <input type="checkbox"/> | AXLES - VISUAL INSPECTION FOR LEAKS |
| <input checked="" type="checkbox"/> | <input type="checkbox"/> | <input type="checkbox"/> | <input type="checkbox"/> | FLUID LEAKS (OIL / TRANSMISSION / COOLANT) |

BATTERY PERFORMANCE

- | | | | | | | | |
|---|--------------------------|--------------------------|--------------------------|---------------------------------------|------|--------------------------|------------------|
| <input checked="" type="checkbox"/> | <input type="checkbox"/> | <input type="checkbox"/> | <input type="checkbox"/> | BATTERY TERMINALS / CABLES / MOUNTING | | | |
| BATTERY CAPACITY TEST (TEST RESULTS ATTACHED) | | | | | | | |
| <input checked="" type="checkbox"/> | PASS | <input type="checkbox"/> | RECHARGE/
RETEST | <input type="checkbox"/> | FAIL | <input type="checkbox"/> | NOT
INSPECTED |

TIRES

TIRES				Tire Pressure:	Incoming	Adjusted to	Tread Depth
<input checked="" type="checkbox"/>				LEFT FRONT TIRE	<u>35</u> PSI	<u>35</u> PSI	<u>8</u> /32
<input checked="" type="checkbox"/>				LEFT REAR TIRE	<u>35</u> PSI	<u>35</u> PSI	<u>7</u> /32
<input checked="" type="checkbox"/>				RIGHT FRONT TIRE	<u>35</u> PSI	<u>35</u> PSI	<u>8</u> /32
<input checked="" type="checkbox"/>				RIGHT REAR TIRE	<u>35</u> PSI	<u>35</u> PSI	<u>7</u> /32
			<input checked="" type="checkbox"/>	SPARE TIRE	<u>35</u> PSI	<u>35</u> PSI	/32
<input checked="" type="checkbox"/>				TIRE ROTATION			

BRAKE CONDITION

- | | | | | | |
|-------------------------------------|--------------------------|--------------------------|--------------------------|------------------------|------|
| <input checked="" type="checkbox"/> | <input type="checkbox"/> | <input type="checkbox"/> | <input type="checkbox"/> | LEFT FRONT BRAKE PADS | 6 mm |
| <input checked="" type="checkbox"/> | <input type="checkbox"/> | <input type="checkbox"/> | <input type="checkbox"/> | LEFT REAR BRAKE PADS | 6 mm |
| <input checked="" type="checkbox"/> | <input type="checkbox"/> | <input type="checkbox"/> | <input type="checkbox"/> | RIGHT FRONT BRAKE PADS | 6 mm |
| <input checked="" type="checkbox"/> | <input type="checkbox"/> | <input type="checkbox"/> | <input type="checkbox"/> | RIGHT REAR BRAKE PADS | 6 mm |

COMMENTS & RECOMMENDATIONS:

Customer Signature

Date

GENUINE NISSAN PARTS AND SERVICE