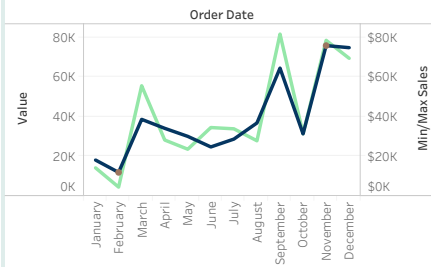




Total Sales

\$12K to \$76K

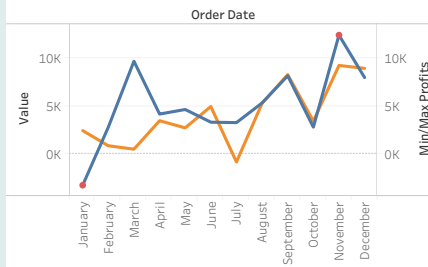
▼ -30.46% to ▲ 164.42% vs. PY



Total Profits

-\$3.3K to \$12.5K

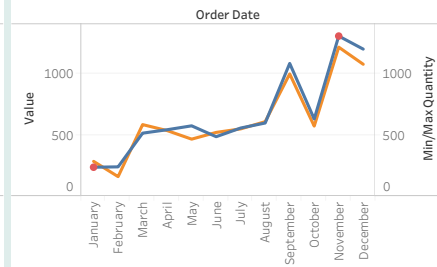
▼ -490.82% to ▲ 1851.38% vs. PY



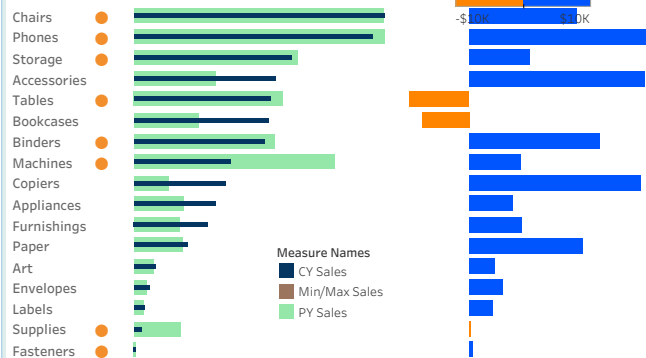
Total Quantity

\$0.2K to \$1.3K

▼ -16.90% to ▲ 50.31% vs. PY



Subcategory Comparison



Weekly Trends

