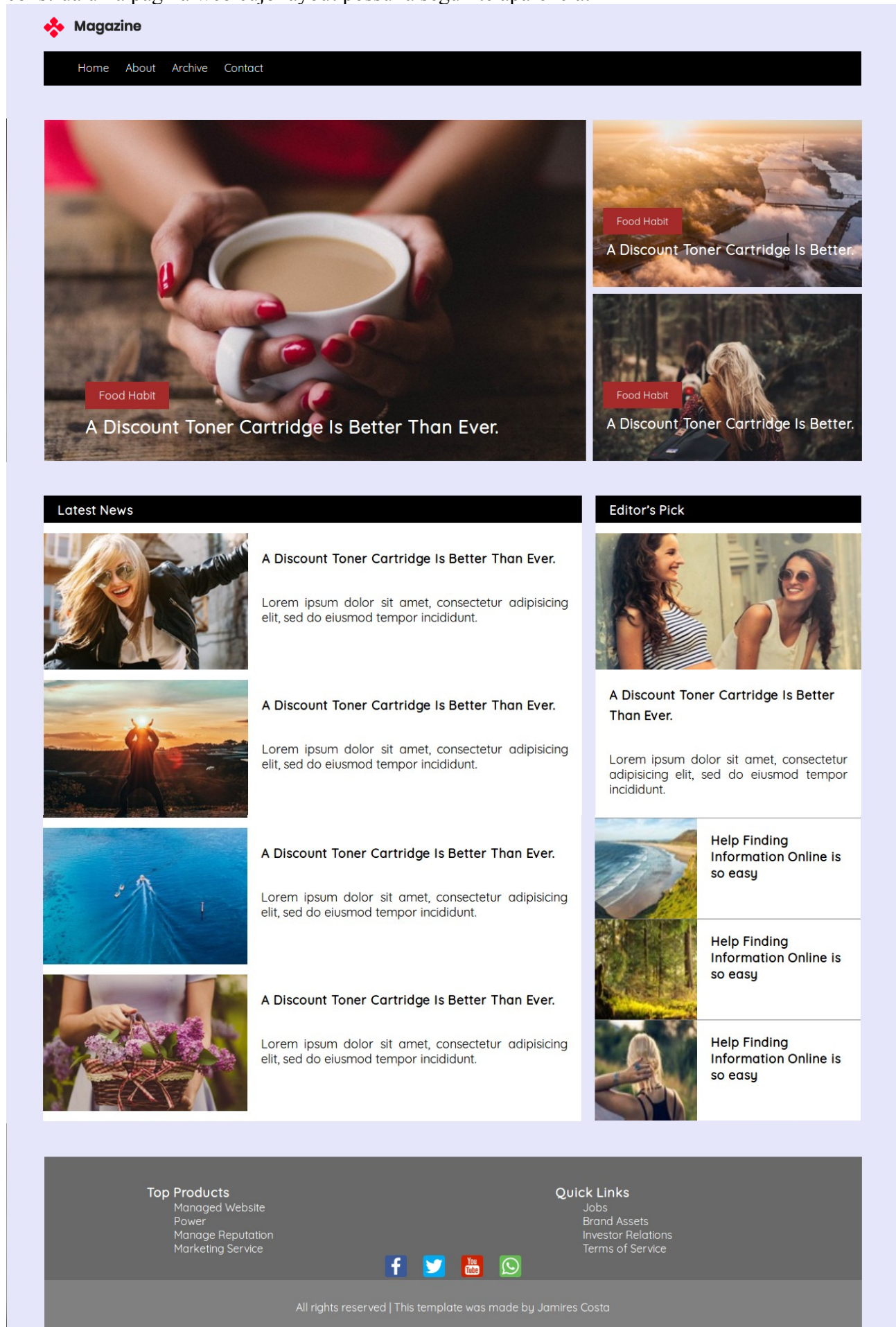


Trabalho I de Tecnologia WEB

Utilizando apenas HTML5, CSS3 e as imagens que foram entregues junto a este documento, construa uma página web cujo layout possui a seguinte aparência:

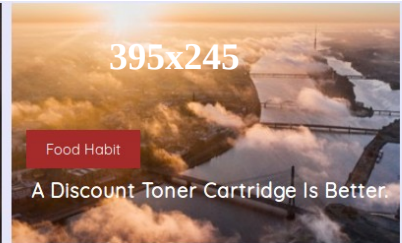




795x500

Food Habit

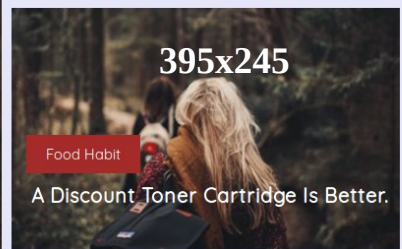
A Discount Toner Cartridge Is Better Than Ever.



395x245

Food Habit

A Discount Toner Cartridge Is Better.




395x245

Food Habit

A Discount Toner Cartridge Is Better.

Latest News

790x40



300x200

bloco A

A Discount Toner Cartridge Is Better Than Ever.

490x200

Lorem ipsum dolor sit amet, consectetur adipiscing elit, sed do eiusmod tempor incididunt.

EX1



A Discount Toner Cartridge Is Better Than Ever.

Lorem ipsum dolor sit amet, consectetur adipiscing elit, sed do eiusmod tempor incididunt.

EX2

Editor's Pick

Bloco B




390x200

A Discount Toner Cartridge Is Better Than Ever.

390x200

Lorem ipsum dolor sit amet, consectetur adipiscing elit, sed do eiusmod tempor incididunt.



A Discount Toner Cartridge Is Better Than Ever.

Lorem ipsum dolor sit amet, consectetur adipiscing elit, sed do eiusmod tempor incididunt.



A Discount Toner Cartridge Is Better Than Ever.


Lorem ipsum dolor sit amet, consectetur adipiscing elit, sed do eiusmod tempor incididunt.




150x148

Help Finding Information Online is so easy

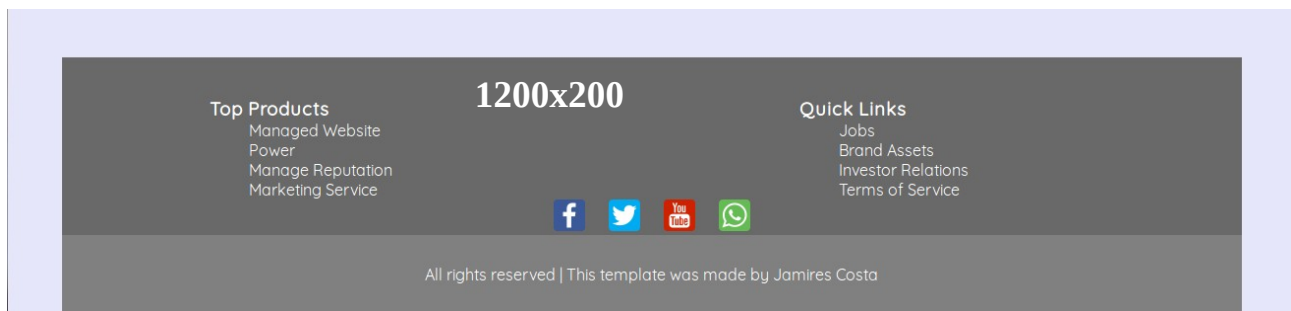
240x148



Help Finding Information Online is so easy



Help Finding Information Online is so easy



Observações:

Largura da pagina: 1200px;

Topo – logo: 1200x70;

Menu: 1200x50;

Espaço de 10px entre bloco A e B.

Espaço de 15px entre ex1 e ex2.

Efeito :hover{

menu;

imagens (opacidade 0.8);

titulos (com exceção dos titulos abaixo dos botões);
botões.

Lista rodapé.

}

Fonte: 'Quicksand', sans-serif;

Google fonts: <link href="https://fonts.googleapis.com/css?family=Quicksand&display=swap" rel="stylesheet">

Menu deverá fixar quando chegar ao topo.

Background no body: lavender.

Background rodapé: #696969 e #808080;