

Org-Mode Beamer Ready Templates

Yagnesh Raghava Yakkala

September 23, 2014

Outline


- 1 Plain
- 2 Two Columns
- 3 Split frame horizontally
- 4 Text Placing
- 5 Conclusion

Place a figure

path/to/fig.jpg


one figures with bullets

- bullet one
- bullet two




path/to/fig.jpg

Two figures in one frame



path/to/fig.jpg



path/to/fig.jpg

another way to make two columns

- First col

- first col
- first col
- first col
- first col
- first col

- Second col

- second col
- second col
- second col
- second col
- second col

this has four parts in it

place over head in slide

links

Emacs org-mode is fun

Tell me if you know more