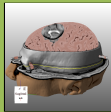


1 Planning

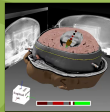


Pre-Operative
Scans

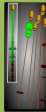


Stereotactic
Frame

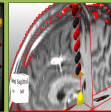
2 Recording



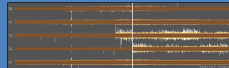
Intra-Operative
Scans



Micro
Recordings



3 Placement



Stimulation Electrode