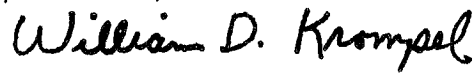


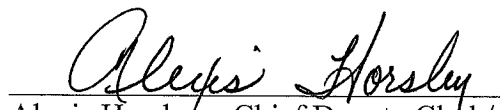
We (below names) the canvass board to hereby certify the attached results of the November 2, 2010 General Election in Carbon County Utah. We certify them to be true and accurate in accordance with the Utah State Law.

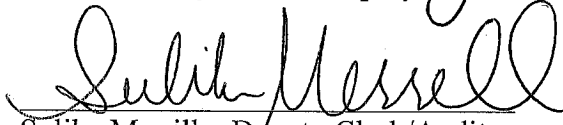

Michael Milovich - Commissioner

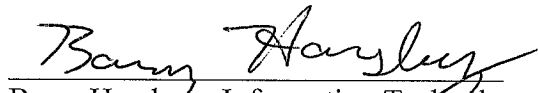

John Jones - Commissioner


Bill Krompel - Commissioner


Robert Pero - Clerk/Auditor


Alexis Horsley - Chief Deputy Clerk/Auditor


Sulika Merrill - Deputy Clerk/Auditor


Barry Horsley - Information Technology

Election Summary Report
November 2, 2010
General Election
Summary For Jurisdiction Wide, All Counters, All Races
Official Results

Date:11/18/10
Time:10:23:29
Page:1 of 2

Registered Voters 15561 - Cards Cast 5449 35.02%
Num. Report Precinct 23 - Num. Reporting 23 100.00%

STRAIGHT				
		Total		
Number of Precincts		23		
Precincts Reporting		23	100.0	%
Times Counted	5449/15561		35.0	%
Total Votes		1406		
Dem	DEM	829	58.96%	
Rep	REP	528	37.55%	
Lib	LIB	32	2.28%	
Const	CON	17	1.21%	

US SENATE				
		Total		
Number of Precincts		23		
Precincts Reporting		23	100.0	%
Times Counted	5447/15561		35.0	%
Total Votes		5217		
BRADLEY	CON	328	6.29%	
GRANATO	DEM	2254	43.20%	
LEE	REP	2628	50.37%	
Write-in Votes		7	0.13%	

US HOUSE				
		Total		
Number of Precincts		23		
Precincts Reporting		23	100.0	%
Times Counted	5449/15561		35.0	%
Total Votes		5312		
GLISSMEYER		49	0.92%	
HILL		62	1.17%	
HINTON	CON	96	1.81%	
MATHESON	DEM	3624	68.22%	
PHILPOT	REP	1479	27.84%	
Write-in Votes		2	0.04%	

GOVERNOR LIEUTENANT GOVENOR				
		Total		
Number of Precincts		23		
Precincts Reporting		23	100.0	%
Times Counted	5449/15561		35.0	%
Total Votes		5316		
ANDERSON-MAXFIELD		119	2.24%	
CORROON-ALLEN	DEM	2149	40.43%	
HERBERT-BELL	REP	2929	55.10%	
MCCULLOUGH-CRAMER	LIB	118	2.22%	
Write-in Votes		1	0.02%	

STATE HOUSE 67				
		Total		
Number of Precincts		7		
Precincts Reporting		7	100.0	%
Times Counted	1861/4838		38.5	%
Total Votes		1770		
PAINTER	REP	934	52.77%	
PARKIN	DEM	762	43.05%	
SIUFANUA	CON	74	4.18%	
Write-in Votes		0	0.00%	

STATE HOUSE 69				
		Total		
Number of Precincts		16		
Precincts Reporting		16	100.0	%
Times Counted	3588/10723		33.5	%
Total Votes		2938		
WATKINS	DEM	2883	98.13%	
Write-in Votes		55	1.87%	

STATE SCHOOL 14				
		Total		
Number of Precincts		23		
Precincts Reporting		23	100.0	%
Times Counted	5449/15561		35.0	%
Total Votes		3984		
ALLEN		2570	64.51%	
THAYNE		1396	35.04%	
Write-in Votes		18	0.45%	

COMMISSION/SURVEYOR				
		Total		
Number of Precincts		23		
Precincts Reporting		23	100.0	%
Times Counted	5449/15561		35.0	%
Total Votes		5245		
BLACKBURN	REP	2302	43.89%	
JONES	DEM	2933	55.92%	
Write-in Votes		10	0.19%	

COMMISSIONER				
		Total		
Number of Precincts		23		
Precincts Reporting		23	100.0	%
Times Counted	5449/15561		35.0	%
Total Votes		5302		
PALACIOS	DEM	2631	49.62%	
POTTER	REP	2665	50.26%	
Write-in Votes		6	0.11%	

ASSESSOR				
		Total		
Number of Precincts		23		
Precincts Reporting		23	100.0	%
Times Counted	5449/15561		35.0	%
Total Votes		4538		
MEDLEY	DEM	4498	99.12%	
Write-in Votes		40	0.88%	

ATTORNEY				
		Total		
Number of Precincts		23		
Precincts Reporting		23	100.0	%
Times Counted	5449/15561		35.0	%
Total Votes		4587		
STRATE	DEM	4532	98.80%	
Write-in Votes		55	1.20%	

CLERK/AUDITOR				
		Total		
Number of Precincts		23		
Precincts Reporting		23	100.0	%
Times Counted	5449/15561		35.0	%
Total Votes		4603		
PERO	DEM	4567	99.22%	
Write-in Votes		36	0.78%	

RECORDER				
		Total		
Number of Precincts		23		
Precincts Reporting		23	100.0	%
Times Counted	5449/15561		35.0	%
Total Votes		4533		
BARNETT	DEM	4483	98.90%	
Write-in Votes		50	1.10%	

Election Summary Report
November 2, 2010
General Election
Summary For Jurisdiction Wide, All Counters, All Races
Official Results

Date:11/18/10
Time:10:23:29
Page:2 of 2

Registered Voters 15561 - Cards Cast 5449 35.02%

Num. Report Precinct 23 - Num. Reporting 23 100.00%

SHERIFF				
		Total		
Number of Precincts		23		
Precincts Reporting		23	100.0	%
Times Counted	5449/15561		35.0	%
Total Votes		5346		
CORDOVA	DEM	3036	56.79%	
RADLEY	REP	2303	43.08%	
Write-in Votes		7	0.13%	

TREASURER				
		Total		
Number of Precincts		23		
Precincts Reporting		23	100.0	%
Times Counted	5449/15561		35.0	%
Total Votes		4597		
GRAHAM	DEM	4578	99.59%	
Write-in Votes		19	0.41%	

SCHOOL BOARD 4				
		Total		
Number of Precincts		4		
Precincts Reporting		4	100.0	%
Times Counted	1211/3422		35.4	%
Total Votes		992		
WOODWARD		985	99.29%	
Write-in Votes		7	0.71%	

SCHOOL BOARD 5				
		Total		
Number of Precincts		6		
Precincts Reporting		6	100.0	%
Times Counted	1160/3217		36.1	%
Total Votes		946		
MCCOURT		941	99.47%	
Write-in Votes		5	0.53%	

THORNE				
		Total		
Number of Precincts		23		
Precincts Reporting		23	100.0	%
Times Counted	5449/15561		35.0	%
Total Votes		4720		
YES		3963	83.96%	
NO		757	16.04%	

HARMOND				
		Total		
Number of Precincts		23		
Precincts Reporting		23	100.0	%
Times Counted	5449/15561		35.0	%
Total Votes		5024		
YES		4372	87.02%	
NO		652	12.98%	

THOMAS				
		Total		
Number of Precincts		23		
Precincts Reporting		23	100.0	%
Times Counted	5449/15561		35.0	%
Total Votes		4904		
YES		4154	84.71%	
NO		750	15.29%	

STORRS-COUNTY				
		Total		
Number of Precincts		23		
Precincts Reporting		23	100.0	%
Times Counted	5449/15561		35.0	%
Total Votes		5068		
YES		3912	77.19%	
NO		1156	22.81%	

STORRS-WELLINGTON				
		Total		
Number of Precincts		23		
Precincts Reporting		23	100.0	%
Times Counted	5449/15561		35.0	%
Total Votes		4975		
YES		3824	76.86%	
NO		1151	23.14%	

MURDOCK-E.C.				
		Total		
Number of Precincts		23		
Precincts Reporting		23	100.0	%
Times Counted	5449/15561		35.0	%
Total Votes		4881		
YES		4092	83.84%	
NO		789	16.16%	

MURDOCK-HELPER				
		Total		
Number of Precincts		23		
Precincts Reporting		23	100.0	%
Times Counted	5449/15561		35.0	%
Total Votes		4884		
YES		4066	83.25%	
NO		818	16.75%	

AMENDMENT A				
		Total		
Number of Precincts		23		
Precincts Reporting		23	100.0	%
Times Counted	5449/15561		35.0	%
Total Votes		4956		
For		3001	60.55%	
Against		1955	39.45%	

AMENDMENT B				
		Total		
Number of Precincts		23		
Precincts Reporting		23	100.0	%
Times Counted	5449/15561		35.0	%
Total Votes		5064		
For		4121	81.38%	
Against		943	18.62%	

AMENDMENT C				
		Total		
Number of Precincts		23		
Precincts Reporting		23	100.0	%
Times Counted	5449/15561		35.0	%
Total Votes		5047		
For		2678	53.06%	
Against		2369	46.94%	

AMENDMENT D				
		Total		
Number of Precincts		23		
Precincts Reporting		23	100.0	%
Times Counted	5449/15561		35.0	%
Total Votes		5017		
For		3500	69.76%	
Against		1517	30.24%	

PURSUANT TO THE LIEUTENANT GOVERNOR'S ELECTION POLICY
THE FOLLOWING VOTING MACHINES USED IN THE 2010 REGULAR GENERAL ELECTION SHALL BE
AUDITED

District	Machine	County	District	Machine	County
1	256959	Box Elder	42	257359	Salt Lake
2	252083	Box Elder	42	257446	Salt Lake
3	250449	Cache	43	258418	Salt Lake
4	259252	Cache	44	254807	Salt Lake
5	251550	Cache	45	244959	Salt Lake
6	230010	Weber	46	225644	Salt Lake
7	249263	Weber	46	236116	Salt Lake
8	244166	Weber	47	205863	Salt Lake
9	249337	Weber	47	207824	Salt Lake
10	206889	Weber	48	206957	Salt Lake
11	205642	Weber	48	244463	Salt Lake
12	239685	Weber	49	202145	Salt Lake
13	236219	Davis	49	258167	Salt Lake
14	239096	Davis	50	205608	Salt Lake
15	259272	Davis	50	297880	Salt Lake
16	256222	Davis	51	248324	Salt Lake
17	256363	Davis	51	256493	Salt Lake
18	252348	Davis	52	236571	Salt Lake
19	257129	Davis	52	249969	Salt Lake
20	257417	Davis	53	259848	Rich
21	259060	Tooele	53	248598	Summit
22	250966	Salt Lake	54	242274	Duchesne
23	203732	Salt Lake	54	254241	Wasatch
24	242679	Salt Lake	55	254603	Uintah
25	254114	Summit	56	239710	Utah
25	291121	Salt Lake	56	236463	Utah
26	212868	Salt Lake	57	243099	Utah
27	242568	Utah	57	239681	Utah
27	258425	Utah	58	252245	Utah
28	249948	Salt Lake	59	242582	Utah
28	257513	Salt Lake	60	256998	Utah
29	248362	Salt Lake	61	252063	Utah
30	236387	Salt Lake	62	249835	Utah
31	237351	Salt Lake	63	255033	Utah
32	255022	Salt Lake	64	256499	Utah
33	256276	Salt Lake	65	251861	Utah
34	237314	Salt Lake	66	256436	Utah
35	200950	Salt Lake	67	243306	Utah
36	207189	Salt Lake	67	256119	Utah
36	260045	Salt Lake	68	236458	Juab
37	256718	Salt Lake	69	242583	Carbon
37	248242	Salt Lake	70	254546	Emery
38	287661	Salt Lake	70	244282	Emery
39	260633	Salt Lake	71	230018	Washington
40	201690	Salt Lake	72	249361	Iron
41	249554	Salt Lake	73	243508	Beaver
41	256537	Salt Lake	73	256480	Kane
			74	244148	Washington
			74	244968	Washington
			75	207810	Washington

Domes

STATE OF UTAH
OFFICE OF THE LIEUTENANT GOVERNOR
Election Policy
Adopted October 17, 2006

Pursuant to the general supervisory authority over all elections and direct authority over the conduct of elections for federal, state, and multi-county officers and statewide or multi-county ballot propositions and any recounts involving those races granted to the lieutenant governor by statute, all election officials shall maintain the following minimum standards and implement the following basic procedures when conducting an election using Diebold AccuVote TSx or AccuVote OS voting machines in the State of Utah:

1. Authority: Utah Code section 67-1a-2 and Utah Constitution Article VII, sections 1 and 14 authorize the lieutenant governor to issue this policy.
2. Purpose: This policy establishes minimum standards and basic procedures for conducting elections using Diebold AccuVote TSx or AccuVote OS voting machines in the State of Utah.
3. Definitions: Unless otherwise defined in this policy, terms shall have the same meanings established in Utah Code Title 20A.
 - 3.1. Audit means a comparison of machine counted totals of votes recorded on a voting machine with the hand counted totals of votes recorded on the corresponding permanent paper record.
 - 3.2. Ballot proposition does not include judicial retention questions for purposes of this policy.
 - 3.3. Random number generator means a verified statistical algorithm to produce pseudo random numbers available in commercial statistical software packages.
4. System Security: Prior to any election, the election officer shall assign both a new and unique "Security Key" and a new and unique "Authorization PIN" for that election in the Global Election Management Software (GEMS) system.
5. Permanent Paper Record:
 - 5.1. Utah Code section 20A-5-302 requires that automated voting systems produce a permanent paper record that is available for the voter to inspect before leaving the polling place.
 - 5.2. For Diebold AccuVote OS voting equipment, the optical scan ballot sheet is the permanent paper record.
 - 5.3. For Diebold AccuVote TSx voting machines:
 - 5.3.1. The journal tape is the permanent paper record.
 - 5.3.2. Upon inserting a journal take-up canister into the Diebold AccuFeed printer module, at least two election officials shall:
 - 5.3.2.1. Affix at least one tamper evident tape seal to the canister.

- 5.3.2.2. Record the jurisdiction, date, polling place, AccuVote TSx serial number, and canister number within the series of canisters assigned to the voting machine for that election.
- 5.3.2.3. Sign the beginning of the journal tape. These signatures may follow the zero totals report.
- 5.3.3. Upon removing a journal take-up canister from the Diebold AccuFeed printer module, at least two election officials shall:
 - 5.3.3.1. Sign the end of the journal tape. These signatures may follow the summary totals report.
 - 5.3.3.2. Compare the AccuVote TSx serial number recorded for that canister with the serial number on the voting machine.
 - 5.3.3.3. Record any difference between the two numbers on the log provided by the election officer for that purpose.
 - 5.3.3.4. Ascertain the reasons for any difference between the two numbers and record the reasons on the log provided by the election officer for the purpose.
 - 5.3.3.5. Examine the tamper evident tape seal.
 - 5.3.3.6. Record any evidence of tampering on the log provided by the election officer for that purpose.
 - 5.3.3.7. Ascertain the reasons for any evidence of tampering and record the reasons on a log provided by the election officer for that purpose.
- 5.3.4. Except as directed in sections six and seven of this policy, election officers shall:
 - 5.3.4.1. If an election contest is pending, follow the directions in Utah Code subsection 20A-4-202(4).
 - 5.3.4.2. Until the period for initiating an election contest defined in Utah Code section 20A-4-403 expires, store all journal take-up canisters used in an election with the tamper evident tape seals intact.
 - 5.3.4.3. After the period for initiating an election contest defined in Utah Code section 20A-4-403 has expired:
 - 5.3.4.3.1. Remove the tamper evident tape seals from the canisters.
 - 5.3.4.3.2. Remove the journal tapes from their spindles and place the journal tapes in long-term storage containers.
 - 5.3.4.3.3. Store and then destroy the journal tapes with all other election returns as directed in Utah Code section 20A-4-202.
- 5.4. Each election officer shall make the tamper evident tape seal logs available for inspection by the board of canvassers.
- 5.5. Each election officer shall store the tamper evident tape seal logs with all other election returns as directed in Utah Code section 20A-4-202.
- 5.6. Each election officer shall transmit a summary of all tamper evident tape seal logs to the lieutenant governor with the canvassers' report required by Utah Code section 20A-4-304.

6. Audits:

- 6.1. No later than noon on Election Day, each election officer shall submit to the lieutenant governor a list of AccuVote TSx and precinct-count AccuVote OS voting machine serial numbers and the Utah House of Representative districts in which each voting machine is deployed to record votes.

- 6.2. Using the following procedure, the lieutenant governor shall select at least one percent of the total number of AccuVote TSx and precinct-count AccuVote OS voting machines used statewide in the election to be audited:
 - 6.2.1. For each Utah House of Representatives district:
 - 6.2.1.1. Beginning with one and increasing by one until all machines deployed in the district are numbered; assign a sequential number to each voting machine.
 - 6.2.1.2. If a voting machine will record votes for more than one district, assign a number for each of the districts.
 - 6.2.2. Using a random number generator, identify for audit one voting machine in each Utah House of Representative district.
 - 6.2.3. If a machine previously identified for audit in one district is identified for audit in a subsequent district, repeat the procedure in subsection 6.2.2 until a machine not previously identified for audit is selected.
 - 6.2.4. If one percent of the total number of voting machines used statewide in the election is greater than the total number of Utah House of Representative districts:
 - 6.2.4.1. Using a random number generator, identify one of the districts for an additional audit.
 - 6.2.4.2. If a district previously identified in subsection 6.2.4.1 is subsequently identified before all districts have been identified for additional audit, repeat the procedure in 6.2.4.1 until a district not previously identified for additional audit is selected.
 - 6.2.4.3. Using a random number generator, identify one voting machine in the district identified for an additional audit.
 - 6.2.4.4. If a previously identified machine is subsequently identified for an additional audit, repeat the procedure in subsection 6.2.4.3 until a machine not previously identified is selected.
 - 6.2.4.5. Repeat the procedures in subsections 6.2.4.1 through 6.2.4.4 until one percent of the total voting machines used statewide in the election are identified for audit.
- 6.3. After the polls close on Election Day but no later than noon the next day, the lieutenant governor shall inform the appropriate election officers of the machines identified for audit.
- 6.4. Each election officer who will conduct an audit shall:
 - 6.4.1. Provide notice of the time and place of the audit by publishing the notice at least two days before the audit in a newspaper of general circulation common to the area in which the election was held. This notice may be included in the notice required by Utah Code subsection 20A-5-101(3).
 - 6.4.2. Permit counting poll watchers, as defined and regulated in Utah Code section 20A-3-201, to observe the audit.
 - 6.4.3. Include in the audit log copies of the pre-election and post-election logic and accuracy test reports produced for all central-count AccuVote OS voting machines used in the election.
 - 6.4.4. Preserve precinct-count optical scan ballots in segregated groups according to the polling place where the ballots were cast.

- 6.5. Between the closing of the polls on Election Day and the meeting of the jurisdiction's board of canvassers, each election officer shall, for each machine identified for audit, direct that at least two election officials:
 - 6.5.1. Print a total report for the memory card.
 - 6.5.2. For precinct-count optical scan ballots:
 - 6.5.2.1. Hand count the votes recorded on each ballot for each ballot proposition and partisan office.
 - 6.5.2.2. Record the total number of votes hand-counted for each ballot proposition and partisan office on a log provided by the election officer for that purpose.
 - 6.5.3. For each journal tape take-up canister:
 - 6.5.3.1. Examine the tamper evident tape seal.
 - 6.5.3.2. Note any evidence of tampering on a log provided by the election officer for that purpose.
 - 6.5.3.3. Ascertain the reasons for any evidence of tampering and record the reasons on a log provided by the election officer for that purpose.
 - 6.5.3.4. Remove the tamper evident tape seal.
 - 6.5.3.5. Hand count the votes recorded on the journal tape for each ballot proposition and partisan office.
 - 6.5.3.6. Record the total number of votes hand-counted for each ballot proposition and partisan office on a log provided by the election officer for that purpose.
 - 6.5.4. For each ballot proposition and partisan office, compare the hand-counted results with the results on the machine total report printed under subsection 6.5.1.
 - 6.5.5. Note any differences between the hand-counted results and the machine total report results on a log provided by the election officer for that purpose.
 - 6.5.6. Ascertain the reasons for any differences between the hand-counted and the machine total report results and record the reasons on a log provided by the election officer for that purpose.
 - 6.5.7. If applicable, note on a log provided by the election officer for that purpose that an audited machine was used both in early voting and on Election Day.
- 6.6. If a machine identified for audit failed on Election Day and was replaced by another machine, the election officer shall audit both the replacement machine and, to the extent possible, the failed machine.
- 6.7. Each election officer shall make the audit logs available for inspection by the board of canvassers.
- 6.8. Each election officer shall store the audit logs with all other election returns as directed in Utah Code section 20A-4-202.
- 6.9. Each election officer shall transmit a summary the audit logs to the lieutenant governor with the canvassers' reports required by Utah Code section 20A-4-304.
7. Recounts:
 - 7.1. Utah Code section 20A-4-401 permits recounts under certain circumstances.
 - 7.2. Election officers who receive recount requests under Utah Code section 20A-4-401 shall:
 - 7.2.1. Provide not less than 24 hours notice of the time and place of the recount by posting a written notice at the election officer's principal office and providing notice

- to at least one newspaper of general circulation within the election officer's geographic jurisdiction or a local media correspondent.
- 7.2.2. Permit counting poll watchers, as defined and regulated in Utah Code section 20A-3-201, to observe the recount.
- 7.2.3. Conduct an audit of voting machines used to record votes in the recount race as directed in subsection 7.3.
- 7.2.4. Follow the procedures outlined in Utah Code section 20A-4-401 for recounting absentee ballots.
- 7.2.5. Upload the recounted absentee ballot information into a new Global Election Management Software (GEMS) database.
- 7.2.6. Upload into the database created in subsection 7.2.5 all memory cards on which votes cast in the recount race are recorded.
- 7.2.7. Declare the winner as directed in Utah Code section 20A-4-401
- 7.3. Audits of recount races:
 - 7.3.1. If the recount race is a statewide ballot proposition or partisan office race, the audit performed under section 6 satisfies the recount audit requirement.
 - 7.3.2. If the recount race is a U.S. House of Representatives race, the lieutenant governor shall use the procedure in subsection 7.3.7 to identify for audit at least three percent of the machines used to record votes in that race.
 - 7.3.3. If a the recount race is a multi-county ballot proposition, partisan office race or non-partisan office race, the lieutenant governor shall use the procedure in subsection 7.3.7 to identify for audit:
 - 7.3.3.1. In a district with a population grater than 125,000, at least three percent of the machines used to record votes in that race.
 - 7.3.3.2. In a district with a population equal to or less than 125,000, at least five percent of the machines used to record votes in that race.
 - 7.3.4. If the recount race is a county-wide ballot proposition, partisan office race or non-partisan office race, the county clerk shall use the procedure in 7.3.7 to identify for audit:
 - 7.3.4.1. In counties of the first class, at least one percent of the machines used to record votes in that race.
 - 7.3.4.2. In counties of the second or third class at least three percent of the machines used to record votes in that race.
 - 7.3.4.3. In counties of the fourth, fifth, or sixth class, at least five percent of the machines used to record vote in that race.
 - 7.3.5. If the recount race is a ballot proposition, partisan office race or non-partisan office race for which the district population is greater than 125,000, the county clerk shall use the procedure in 7.3.7 to identify for audit three percent of the machines used to record votes in that race.
 - 7.3.6. If the recount race is any other ballot proposition, partisan office race or non-partisan office race, the county clerk shall use the procedure in subsection 7.3.7 to identify at least five percent of the machines used to record votes in that race to be audited.
 - 7.3.7. Identifying machines to be audited:
 - 7.3.7.1. In multi-county races

- 7.3.7.1.1. For each county, beginning with one and increasing by one until all machines deployed in the county have been numbered; assign a sequential number to each voting machine.
- 7.3.7.1.2. Using a random number generator, identify for audit one voting machine in each county.
- 7.3.7.1.3. If the required percentage of the total number of voting machines used in the recount race is greater than the total number of counties:
 - 7.3.7.1.3.1. Using a random number generator, identify one of the counties for an additional audit.
 - 7.3.7.1.3.2. If a county previously identified in subsection 7.3.7.1.3.1 is subsequently identified before all counties have been identified for additional audit, repeat the procedure in 7.3.7.1.3.1 until a county not previously identified for additional audit is selected.
 - 7.3.7.1.3.3. Using a random number generator, identify one voting machine in the county identified for an additional audit.
 - 7.3.7.1.3.4. If a previously identified machine is subsequently identified for an additional audit, repeat the procedure in subsection 7.3.7.1.3.3 until a machine not previously identified is selected.
 - 7.3.7.1.3.5. Repeat the procedures in subsections 7.3.7.1.3.1 through 7.3.7.1.3.4 until the required percentage of the total voting machines used in the recount race have been identified for audit.
- 7.3.7.2. In all other races:
 - 7.3.7.2.1. Beginning with one and increasing by one until all machines used to record recount race votes are numbered; assign a sequential number to each voting machine.
 - 7.3.7.2.2. Using a random number generator, identify for audit the required number of voting machines.
- 7.3.7.3. Provided that the recount race was included in the audit prior to the canvass, if a machine identified for a recount audit was audited prior to the canvass, the results of the audit prior to the canvass may be used instead of conducting a recount audit on that machine.
- 7.3.8. For each voting machine identified for audit, direct that at least two election officials:
 - 7.3.8.1. Print a total report for the memory card.
 - 7.3.8.2. For precinct-count optical scan ballots:
 - 7.3.8.2.1. Hand count the votes recorded on each ballot for the race to be recounted.
 - 7.3.8.2.2. Record the total number of votes hand-counted for the race to be recounted on a log provided by the election officer for that purpose.
 - 7.3.8.3. For each journal tape take-up canister used in the machine:
 - 7.3.8.3.1. Examine the tamper evident tape seal.
 - 7.3.8.3.2. Note any evidence of tampering on a log provided by the election officer for that purpose.
 - 7.3.8.3.3. Ascertain the reasons for any evidence of tampering and record the reasons on a log provided by the election officer for that purpose.
 - 7.3.8.3.4. Remove the tamper evident tape seal.

- 7.3.8.3.5. Hand count the votes recorded on the journal tape for the recount race.
- 7.3.8.3.6. Record the total number of votes hand-counted for the recount race on a log provided by the election officer for that purpose.
- 7.3.8.4. For the recount race, compare the hand-counted results with the results on the machine total report printed under subsection 7.3.8.1.
- 7.3.8.5. Note any differences between the hand-counted results and the machine total report results on a log provided by the election officer for that purpose.
- 7.3.8.6. Ascertain the reasons for any differences between the hand-counted and the machine total report results and record the reasons on a log provided by the election officer for that purpose.
- 7.4. Each election officer shall make the recount logs available for inspection by the board of canvassers.
- 7.5. Each election officer shall store the recount logs with all other election returns as directed in Utah Code section 20A-4-202.
- 7.6. Each election officer shall transmit a summary of all recount logs to the lieutenant governor with the canvassers' reports required by Utah Code section 20A-4-304.

IN WITNESS WHEREOF, I have hereunto
set my hand and affixed the Great Seal of
the State of Utah at Salt Lake City, this 17th
day of October 2006.

Gary R. Herbert
Lieutenant Governor

RECOUNT AUDIT LOG SUMMARY REPORT

Please complete this form and submit it to the lieutenant governor's office with your canvassers' report

Jurisdiction: Carbon

Election date: November 2, 2010

Ballot proposition or office recounted: 0

Total number of machines that recorded votes in the recount race: 1

Total number of machines audited: 1

Total number of audited machines that were also used during Early Voting: 0

Did any tape seals on the journal tape canisters show evidence of tampering? ☐ Yes ☒ No

If yes, attach a copy of the audit log for all the applicable canisters

Did the hand-counted vote totals match the machine-counted totals for all ballot propositions and partisan offices? ☒ Yes ☐ No

If no, attach copies of the audit log for all the applicable voting machines

Election Officer Shel Cas Date 11-9-10

JOURNAL TAPE SUMMARY REPORT

Please complete this form and submit it to the lieutenant governor's office with your canvassers' report

Jurisdiction: Carbon

Election date: November 2, 2010

Number of voting machines used: 1

Number of journal tape canisters used: 1

Were tamper evident tape seals affixed to all journal tape canisters? ☒ Yes ☐ No

Did all voting machine serial numbers match when the canisters were installed and removed? ☒ Yes ☐ No

If no, attach copies of the journal tape logs for all the applicable canisters.

Did any tape seals on the journal tape canisters show evidence of tampering? ☐ Yes ☒ No

If yes, attach copies of the journal tape logs for the applicable canisters.

Election Officer Alexis F. Howley Date November 9, 2010

STATEWIDE AUDIT LOG SUMMARY REPORT

Please complete this form and submit it to the lieutenant governor's office with your canvassers' report

Jurisdiction: Carbon

Election date: November 2, 2010

Total number of machines audited: 1

Total number of audited machines that were also used during Early Voting: 0

Did any tape seals on the journal tape canisters show evidence of tampering?

If yes, attach a copy of the audit log for all the applicable canisters

☐ Yes ☒ No

Did the hand-counted vote totals match the machine-counted totals for all ballot propositions and partisan offices?

If no, attach copies of the audit log for all the applicable voting machines

☒ Yes ☐ No

Election Officer Alexis F. Sholey Date November 2, 2010

2010 General Election
Audit Report

Date: NOV 11 2010 Was the canister sealed? Yes ☒ No ☐
Polling Location: PRICE CITY DOMES If no, explain. _____
TSX Serial #: 242583 Was the canister tampered with? Yes ☐ No ☒
Memory Card Serial #: 26759AA If yes, explain. _____
Cannister ID: 1 1914852 Were there any differences between the machine results and the hand counted results? Yes ☐ No ☐

Page: ☒
Signature: [Signature]
Signature: _____

Ballot #		
1		

[illegible]

Alexis P. Horsley
Alexis P. Horsley
11-9-2010

Statement of Votes Cast
November 2, 2010
General Election
SOVC For Jurisdiction Wide, All Counters, All Races
Official Results

Date:11/18/10
Time:09:54:47
Page:1 of 99

	TURN OUT		
	Reg. Voters	Cards Cast	% Turnout
Jurisdiction Wide			
2-Scofield			
Polling	40	28	70.00%
Provisional	40	0	0.00%
Absentee	40	1	2.50%
Paper	40	0	0.00%
Total	40	29	72.50%
7-East Helper			
Polling	827	226	27.33%
Provisional	827	10	1.21%
Absentee	827	4	0.48%
Paper	827	1	0.12%
Total	827	241	29.14%
15-Wellington South			
Polling	590	215	36.44%
Provisional	590	2	0.34%
Absentee	590	2	0.34%
Paper	590	0	0.00%
Total	590	219	37.12%
16-Indian Hills			
Polling	423	78	18.44%
Provisional	423	0	0.00%
Absentee	423	1	0.24%
Paper	423	0	0.00%
Total	423	79	18.68%
17-East Price			
Polling	1021	254	24.88%
Provisional	1021	13	1.27%
Absentee	1021	1	0.10%
Paper	1021	0	0.00%
Total	1021	268	26.25%
18-South Price			
Polling	723	218	30.15%
Provisional	723	4	0.55%
Absentee	723	2	0.28%
Paper	723	11	1.52%
Total	723	235	32.50%
19-Wellington North			
Polling	578	199	34.43%
Provisional	578	0	0.00%
Absentee	578	7	1.21%
Paper	578	0	0.00%
Total	578	206	35.64%
20-Sunnyside			
Polling	281	81	28.83%
Provisional	281	1	0.36%
Absentee	281	1	0.36%
Paper	281	4	1.42%
Total	281	87	30.96%
21-West Helper			
Polling	891	329	36.92%
Provisional	891	3	0.34%
Absentee	891	6	0.67%
Paper	891	0	0.00%
Total	891	338	37.93%
22-East County			
Polling	750	315	42.00%
Provisional	750	14	1.87%
Absentee	750	2	0.27%
Paper	750	0	0.00%

Statement of Votes Cast
November 2, 2010
General Election
SOVC For Jurisdiction Wide, All Counters, All Races
Official Results

Date:11/18/10
Time:09:54:47
Page:2 of 99

	TURN OUT		
	Reg. Voters	Cards Cast	% Turnout
Total	750	331	44.13%
25-East Carbon North			
Polling	505	159	31.49%
Provisional	505	0	0.00%
Absentee	505	3	0.59%
Paper	505	5	0.99%
Total	505	167	33.07%
26-East Carbon South			
Polling	513	146	28.46%
Provisional	513	0	0.00%
Absentee	513	2	0.39%
Paper	513	2	0.39%
Total	513	150	29.24%
27-Fairgrounds			
Polling	270	120	44.44%
Provisional	270	5	1.85%
Absentee	270	0	0.00%
Paper	270	0	0.00%
Total	270	125	46.30%
30-Castle Heights North			
Polling	945	365	38.62%
Provisional	945	5	0.53%
Absentee	945	3	0.32%
Paper	945	0	0.00%
Total	945	373	39.47%
31-Central Price			
Polling	782	225	28.77%
Provisional	782	12	1.53%
Absentee	782	5	0.64%
Paper	782	0	0.00%
Total	782	242	30.95%
32-North East Price			
Polling	943	244	25.87%
Provisional	943	12	1.27%
Absentee	943	4	0.42%
Paper	943	0	0.00%
Total	943	260	27.57%
33-North Price			
Polling	666	264	39.64%
Provisional	666	6	0.90%
Absentee	666	7	1.05%
Paper	666	0	0.00%
Total	666	277	41.59%
34-Castle Heights			
Polling	868	287	33.06%
Provisional	868	8	0.92%
Absentee	868	6	0.69%
Paper	868	0	0.00%
Total	868	301	34.68%
36-South County			
Polling	840	275	32.74%
Provisional	840	4	0.48%
Absentee	840	7	0.83%
Paper	840	0	0.00%
Total	840	286	34.05%
37-Spring Glen			
Polling	1019	422	41.41%
Provisional	1019	8	0.79%
Absentee	1019	8	0.79%
Paper	1019	0	0.00%

Statement of Votes Cast

November 2, 2010

General Election

SOVC For Jurisdiction Wide, All Counters, All Races

Official Results

Date:11/18/10

Time:09:54:48

Page:3 of 99

	TURN OUT		
	Reg. Voters	Cards Cast	% Turnout
Total	1019	438	42.98%
38-Carbonville			
Polling	1038	334	32.18%
Provisional	1038	11	1.06%
Absentee	1038	4	0.39%
Paper	1038	0	0.00%
Total	1038	349	33.62%
39-Westwood			
Polling	753	320	42.50%
Provisional	753	8	1.06%
Absentee	753	13	1.73%
Paper	753	0	0.00%
Total	753	341	45.29%
40-Miller Creek Special			
Polling	295	101	34.24%
Provisional	295	3	1.02%
Absentee	295	3	1.02%
Paper	295	0	0.00%
Total	295	107	36.27%
Total			
Polling	15561	5205	33.45%
Provisional	15561	129	0.83%
Absentee	15561	92	0.59%
Paper	15561	23	0.15%
Total	15561	5449	35.02%

Statement of Votes Cast
November 2, 2010
General Election
SOVC For Jurisdiction Wide, All Counters, All Races
Official Results

Date:11/18/10

Time:09:54:48

Page:4 of 99

	STRAIGHT							
	Reg. Voters	Times Counted	Total Votes	Dem (DEM)		Rep (REP)		Lib (LIB)
Jurisdiction Wide								
2-Scofield								
Polling	40	28	1	0	0.00%	1	100.00%	0 0.00%
Provisional	40	0	0	0	-	0	-	0 -
Absentee	40	1	0	0	-	0	-	0 -
Paper	40	0	0	0	-	0	-	0 -
Total	40	29	1	0	0.00%	1	100.00%	0 0.00%
7-East Helper								
Polling	827	226	72	61	84.72%	9	12.50%	2 2.78%
Provisional	827	10	4	2	50.00%	2	50.00%	0 0.00%
Absentee	827	4	1	1	100.00%	0	0.00%	0 0.00%
Paper	827	1	0	0	-	0	-	0 -
Total	827	241	77	64	83.12%	11	14.29%	2 2.60%
15-Wellington South								
Polling	590	215	55	25	45.45%	25	45.45%	3 5.45%
Provisional	590	2	0	0	-	0	-	0 -
Absentee	590	2	0	0	-	0	-	0 -
Paper	590	0	0	0	-	0	-	0 -
Total	590	219	55	25	45.45%	25	45.45%	3 5.45%
16-Indian Hills								
Polling	423	78	26	15	57.69%	10	38.46%	1 3.85%
Provisional	423	0	0	0	-	0	-	0 -
Absentee	423	1	1	1	100.00%	0	0.00%	0 0.00%
Paper	423	0	0	0	-	0	-	0 -
Total	423	79	27	16	59.26%	10	37.04%	1 3.70%
17-East Price								
Polling	1021	254	81	55	67.90%	22	27.16%	3 3.70%
Provisional	1021	13	7	3	42.86%	3	42.86%	0 0.00%
Absentee	1021	1	0	0	-	0	-	0 -
Paper	1021	0	0	0	-	0	-	0 -
Total	1021	268	88	58	65.91%	25	28.41%	3 3.41%
18-South Price								
Polling	723	218	59	36	61.02%	22	37.29%	1 1.69%
Provisional	723	4	1	1	100.00%	0	0.00%	0 0.00%
Absentee	723	2	0	0	-	0	-	0 -
Paper	723	11	3	1	33.33%	2	66.67%	0 0.00%
Total	723	235	63	38	60.32%	24	38.10%	1 1.59%
19-Wellington North								
Polling	578	199	53	29	54.72%	23	43.40%	1 1.89%
Provisional	578	0	0	0	-	0	-	0 -
Absentee	578	7	1	0	0.00%	1	100.00%	0 0.00%
Paper	578	0	0	0	-	0	-	0 -
Total	578	206	54	29	53.70%	24	44.44%	1 1.85%
20-Sunnyside								
Polling	281	81	30	19	63.33%	10	33.33%	1 3.33%
Provisional	281	1	0	0	-	0	-	0 -
Absentee	281	1	1	1	100.00%	0	0.00%	0 0.00%
Paper	281	4	1	0	0.00%	1	100.00%	0 0.00%
Total	281	87	32	20	62.50%	11	34.38%	1 3.13%
21-West Helper								
Polling	891	329	101	87	86.14%	12	11.88%	2 1.98%
Provisional	891	3	1	0	0.00%	1	100.00%	0 0.00%
Absentee	891	6	1	1	100.00%	0	0.00%	0 0.00%
Paper	891	0	0	0	-	0	-	0 -
Total	891	338	103	88	85.44%	13	12.62%	2 1.94%
22-East County								
Polling	750	315	88	39	44.32%	44	50.00%	3 3.41%
Provisional	750	14	1	0	0.00%	1	100.00%	0 0.00%
Absentee	750	2	0	0	-	0	-	0 -
Paper	750	0	0	0	-	0	-	0 -

Statement of Votes Cast
November 2, 2010
General Election
SOVC For Jurisdiction Wide, All Counters, All Races
Official Results

Date:11/18/10

Time:09:54:48

Page:5 of 99

	STRAIGHT									
	Reg. Voters	Times Counted	Total Votes	Dem (DEM)		Rep (REP)		Lib (LIB)		
Total	750	331	89	39	43.82%	45	50.56%	3	3.37%	
25-East Carbon North										
Polling	505	159	81	48	59.26%	32	39.51%	1	1.23%	
Provisional	505	0	0	0	-	0	-	0	-	
Absentee	505	3	2	2	100.00%	0	0.00%	0	0.00%	
Paper	505	5	4	4	100.00%	0	0.00%	0	0.00%	
Total	505	167	87	54	62.07%	32	36.78%	1	1.15%	
26-East Carbon South										
Polling	513	146	67	45	67.16%	18	26.87%	3	4.48%	
Provisional	513	0	0	0	-	0	-	0	-	
Absentee	513	2	0	0	-	0	-	0	-	
Paper	513	2	2	1	50.00%	1	50.00%	0	0.00%	
Total	513	150	69	46	66.67%	19	27.54%	3	4.35%	
27-Fairgrounds										
Polling	270	120	27	12	44.44%	12	44.44%	1	3.70%	
Provisional	270	5	0	0	-	0	-	0	-	
Absentee	270	0	0	0	-	0	-	0	-	
Paper	270	0	0	0	-	0	-	0	-	
Total	270	125	27	12	44.44%	12	44.44%	1	3.70%	
30-Castle Heights North										
Polling	945	365	57	32	56.14%	23	40.35%	1	1.75%	
Provisional	945	5	2	1	50.00%	1	50.00%	0	0.00%	
Absentee	945	3	1	1	100.00%	0	0.00%	0	0.00%	
Paper	945	0	0	0	-	0	-	0	-	
Total	945	373	60	34	56.67%	24	40.00%	1	1.67%	
31-Central Price										
Polling	782	225	59	42	71.19%	16	27.12%	1	1.69%	
Provisional	782	12	8	4	50.00%	3	37.50%	1	12.50%	
Absentee	782	5	3	0	0.00%	3	100.00%	0	0.00%	
Paper	782	0	0	0	-	0	-	0	-	
Total	782	242	70	46	65.71%	22	31.43%	2	2.86%	
32-North East Price										
Polling	943	244	50	32	64.00%	15	30.00%	1	2.00%	
Provisional	943	12	3	2	66.67%	0	0.00%	0	0.00%	
Absentee	943	4	0	0	-	0	-	0	-	
Paper	943	0	0	0	-	0	-	0	-	
Total	943	260	53	34	64.15%	15	28.30%	1	1.89%	
33-North Price										
Polling	666	264	50	27	54.00%	23	46.00%	0	0.00%	
Provisional	666	6	2	1	50.00%	1	50.00%	0	0.00%	
Absentee	666	7	2	2	100.00%	0	0.00%	0	0.00%	
Paper	666	0	0	0	-	0	-	0	-	
Total	666	277	54	30	55.56%	24	44.44%	0	0.00%	
34-Castle Heights										
Polling	868	287	61	23	37.70%	37	60.66%	1	1.64%	
Provisional	868	8	3	1	33.33%	2	66.67%	0	0.00%	
Absentee	868	6	1	0	0.00%	1	100.00%	0	0.00%	
Paper	868	0	0	0	-	0	-	0	-	
Total	868	301	65	24	36.92%	40	61.54%	1	1.54%	
36-South County										
Polling	840	275	61	26	42.62%	34	55.74%	1	1.64%	
Provisional	840	4	3	1	33.33%	2	66.67%	0	0.00%	
Absentee	840	7	3	2	66.67%	1	33.33%	0	0.00%	
Paper	840	0	0	0	-	0	-	0	-	
Total	840	286	67	29	43.28%	37	55.22%	1	1.49%	
37-Spring Glen										
Polling	1019	422	113	72	63.72%	37	32.74%	1	0.88%	
Provisional	1019	8	2	0	0.00%	2	100.00%	0	0.00%	
Absentee	1019	8	1	0	0.00%	1	100.00%	0	0.00%	
Paper	1019	0	0	0	-	0	-	0	-	

Statement of Votes Cast
November 2, 2010
General Election
SOVC For Jurisdiction Wide, All Counters, All Races
Official Results

Date:11/18/10
Time:09:54:48
Page:6 of 99

	STRAIGHT									
	Reg. Voters	Times Counted	Total Votes	Dem (DEM)		Rep (REP)		Lib (LIB)		
Total	1019	438	116	72	62.07%	40	34.48%	1	0.86%	
38-Carbonville										
Polling	1038	334	72	41	56.94%	28	38.89%	2	2.78%	
Provisional	1038	11	1	0	0.00%	1	100.00%	0	0.00%	
Absentee	1038	4	0	0	-	0	-	0	-	
Paper	1038	0	0	0	-	0	-	0	-	
Total	1038	349	73	41	56.16%	29	39.73%	2	2.74%	
39-Westwood										
Polling	753	320	46	18	39.13%	28	60.87%	0	0.00%	
Provisional	753	8	1	0	0.00%	1	100.00%	0	0.00%	
Absentee	753	13	7	7	100.00%	0	0.00%	0	0.00%	
Paper	753	0	0	0	-	0	-	0	-	
Total	753	341	54	25	46.30%	29	53.70%	0	0.00%	
40-Miller Creek Special										
Polling	295	101	22	5	22.73%	16	72.73%	1	4.55%	
Provisional	295	3	0	0	-	0	-	0	-	
Absentee	295	3	0	0	-	0	-	0	-	
Paper	295	0	0	0	-	0	-	0	-	
Total	295	107	22	5	22.73%	16	72.73%	1	4.55%	
Total										
Polling	15561	5205	1332	789	59.23%	497	37.31%	31	2.33%	
Provisional	15561	129	39	16	41.03%	20	51.28%	1	2.56%	
Absentee	15561	92	25	18	72.00%	7	28.00%	0	0.00%	
Paper	15561	23	10	6	60.00%	4	40.00%	0	0.00%	
Total	15561	5449	1406	829	58.96%	528	37.55%	32	2.28%	

Statement of Votes Cast

November 2, 2010

General Election

SOVC For Jurisdiction Wide, All Counters, All Races

Official Results

Date:11/18/10

Time:09:54:48

Page:7 of 99

	STRAIGHT	
	Const (CON)	
Jurisdiction Wide		
2-Scofield		
Polling	0	0.00%
Provisional	0	-
Absentee	0	-
Paper	0	-
Total	0	0.00%
7-East Helper		
Polling	0	0.00%
Provisional	0	0.00%
Absentee	0	0.00%
Paper	0	-
Total	0	0.00%
15-Wellington South		
Polling	2	3.64%
Provisional	0	-
Absentee	0	-
Paper	0	-
Total	2	3.64%
16-Indian Hills		
Polling	0	0.00%
Provisional	0	-
Absentee	0	0.00%
Paper	0	-
Total	0	0.00%
17-East Price		
Polling	1	1.23%
Provisional	1	14.29%
Absentee	0	-
Paper	0	-
Total	2	2.27%
18-South Price		
Polling	0	0.00%
Provisional	0	0.00%
Absentee	0	-
Paper	0	0.00%
Total	0	0.00%
19-Wellington North		
Polling	0	0.00%
Provisional	0	-
Absentee	0	0.00%
Paper	0	-
Total	0	0.00%
20-Sunnyside		
Polling	0	0.00%
Provisional	0	-
Absentee	0	0.00%
Paper	0	0.00%
Total	0	0.00%
21-West Helper		
Polling	0	0.00%
Provisional	0	0.00%
Absentee	0	0.00%
Paper	0	-
Total	0	0.00%
22-East County		
Polling	2	2.27%
Provisional	0	0.00%
Absentee	0	-
Paper	0	-

Statement of Votes Cast

November 2, 2010

General Election

SOVC For Jurisdiction Wide, All Counters, All Races

Official Results

Date:11/18/10

Time:09:54:48

Page:8 of 99

	STRAIGHT	
	Const (CON)	
Total	2	2.25%
25-East Carbon North		
Polling	0	0.00%
Provisional	0	-
Absentee	0	0.00%
Paper	0	0.00%
Total	0	0.00%
26-East Carbon South		
Polling	1	1.49%
Provisional	0	-
Absentee	0	-
Paper	0	0.00%
Total	1	1.45%
27-Fairgrounds		
Polling	2	7.41%
Provisional	0	-
Absentee	0	-
Paper	0	-
Total	2	7.41%
30-Castle Heights North		
Polling	1	1.75%
Provisional	0	0.00%
Absentee	0	0.00%
Paper	0	-
Total	1	1.67%
31-Central Price		
Polling	0	0.00%
Provisional	0	0.00%
Absentee	0	0.00%
Paper	0	-
Total	0	0.00%
32-North East Price		
Polling	2	4.00%
Provisional	1	33.33%
Absentee	0	-
Paper	0	-
Total	3	5.66%
33-North Price		
Polling	0	0.00%
Provisional	0	0.00%
Absentee	0	0.00%
Paper	0	-
Total	0	0.00%
34-Castle Heights		
Polling	0	0.00%
Provisional	0	0.00%
Absentee	0	0.00%
Paper	0	-
Total	0	0.00%
36-South County		
Polling	0	0.00%
Provisional	0	0.00%
Absentee	0	0.00%
Paper	0	-
Total	0	0.00%
37-Spring Glen		
Polling	3	2.65%
Provisional	0	0.00%
Absentee	0	0.00%
Paper	0	-

Statement of Votes Cast

November 2, 2010

General Election

SOVC For Jurisdiction Wide, All Counters, All Races

Official Results

Date:11/18/10

Time:09:54:48

Page:9 of 99

	STRAIGHT	
	Const (CON)	
Total	3	2.59%
38-Carbonville		
Polling	1	1.39%
Provisional	0	0.00%
Absentee	0	-
Paper	0	-
Total	1	1.37%
39-Westwood		
Polling	0	0.00%
Provisional	0	0.00%
Absentee	0	0.00%
Paper	0	-
Total	0	0.00%
40-Miller Creek Special		
Polling	0	0.00%
Provisional	0	-
Absentee	0	-
Paper	0	-
Total	0	0.00%
Total		
Polling	15	1.13%
Provisional	2	5.13%
Absentee	0	0.00%
Paper	0	0.00%
Total	17	1.21%

Statement of Votes Cast
November 2, 2010
General Election
SOVC For Jurisdiction Wide, All Counters, All Races
Official Results

Date:11/18/10
Time:09:54:48
Page:10 of 99

	US SENATE									
	Reg. Voters	Times Counted	Total Votes	BRADLEY (CON)		GRANATO (DEM)		LEE (REP)		
Jurisdiction Wide										
2-Scofield										
Polling	40	28	26	5	19.23%	15	57.69%	6	23.08%	
Provisional	40	0	0	0	-	0	-	0	-	
Absentee	40	1	1	0	0.00%	0	0.00%	1	100.00%	
Paper	40	0	0	0	-	0	-	0	-	
Total	40	29	27	5	18.52%	15	55.56%	7	25.93%	
7-East Helper										
Polling	827	224	210	12	5.71%	132	62.86%	66	31.43%	
Provisional	827	10	9	1	11.11%	2	22.22%	6	66.67%	
Absentee	827	4	4	0	0.00%	2	50.00%	2	50.00%	
Paper	827	1	1	0	0.00%	0	0.00%	1	100.00%	
Total	827	239	224	13	5.80%	136	60.71%	75	33.48%	
15-Wellington South										
Polling	590	215	202	23	11.39%	74	36.63%	104	51.49%	
Provisional	590	2	2	0	0.00%	1	50.00%	1	50.00%	
Absentee	590	2	2	1	50.00%	0	0.00%	1	50.00%	
Paper	590	0	0	0	-	0	-	0	-	
Total	590	219	206	24	11.65%	75	36.41%	106	51.46%	
16-Indian Hills										
Polling	423	78	72	7	9.72%	32	44.44%	33	45.83%	
Provisional	423	0	0	0	-	0	-	0	-	
Absentee	423	1	1	0	0.00%	1	100.00%	0	0.00%	
Paper	423	0	0	0	-	0	-	0	-	
Total	423	79	73	7	9.59%	33	45.21%	33	45.21%	
17-East Price										
Polling	1021	254	242	22	9.09%	116	47.93%	103	42.56%	
Provisional	1021	13	13	1	7.69%	5	38.46%	7	53.85%	
Absentee	1021	1	1	1	100.00%	0	0.00%	0	0.00%	
Paper	1021	0	0	0	-	0	-	0	-	
Total	1021	268	256	24	9.38%	121	47.27%	110	42.97%	
18-South Price										
Polling	723	218	209	12	5.74%	101	48.33%	96	45.93%	
Provisional	723	4	4	0	0.00%	1	25.00%	3	75.00%	
Absentee	723	2	2	0	0.00%	1	50.00%	1	50.00%	
Paper	723	11	11	0	0.00%	2	18.18%	9	81.82%	
Total	723	235	226	12	5.31%	105	46.46%	109	48.23%	
19-Wellington North										
Polling	578	199	190	15	7.89%	75	39.47%	100	52.63%	
Provisional	578	0	0	0	-	0	-	0	-	
Absentee	578	7	7	0	0.00%	2	28.57%	5	71.43%	
Paper	578	0	0	0	-	0	-	0	-	
Total	578	206	197	15	7.61%	77	39.09%	105	53.30%	
20-Sunnyside										
Polling	281	81	80	3	3.75%	44	55.00%	33	41.25%	
Provisional	281	1	1	0	0.00%	0	0.00%	1	100.00%	
Absentee	281	1	1	0	0.00%	1	100.00%	0	0.00%	
Paper	281	4	4	0	0.00%	1	25.00%	3	75.00%	
Total	281	87	86	3	3.49%	46	53.49%	37	43.02%	
21-West Helper										
Polling	891	329	314	21	6.69%	205	65.29%	88	28.03%	
Provisional	891	3	3	1	33.33%	1	33.33%	1	33.33%	
Absentee	891	6	6	1	16.67%	5	83.33%	0	0.00%	
Paper	891	0	0	0	-	0	-	0	-	
Total	891	338	323	23	7.12%	211	65.33%	89	27.55%	
22-East County										
Polling	750	315	297	25	8.42%	83	27.95%	188	63.30%	
Provisional	750	14	12	1	8.33%	3	25.00%	8	66.67%	
Absentee	750	2	2	1	50.00%	0	0.00%	1	50.00%	
Paper	750	0	0	0	-	0	-	0	-	

Statement of Votes Cast
November 2, 2010
General Election
SOVC For Jurisdiction Wide, All Counters, All Races
Official Results

Date:11/18/10
Time:09:54:48
Page:11 of 99

	US SENATE									
	Reg. Voters	Times Counted	Total Votes	BRADLEY (CON)		GRANATO (DEM)		LEE (REP)		
Total	750	331	311	27	8.68%	86	27.65%	197	63.34%	
25-East Carbon North										
Polling	505	159	156	14	8.97%	76	48.72%	66	42.31%	
Provisional	505	0	0	0	-	0	-	0	-	
Absentee	505	3	3	0	0.00%	2	66.67%	1	33.33%	
Paper	505	5	5	0	0.00%	4	80.00%	1	20.00%	
Total	505	167	164	14	8.54%	82	50.00%	68	41.46%	
26-East Carbon South										
Polling	513	146	138	7	5.07%	80	57.97%	51	36.96%	
Provisional	513	0	0	0	-	0	-	0	-	
Absentee	513	2	2	0	0.00%	0	0.00%	2	100.00%	
Paper	513	2	2	0	0.00%	1	50.00%	1	50.00%	
Total	513	150	142	7	4.93%	81	57.04%	54	38.03%	
27-Fairgrounds										
Polling	270	120	111	13	11.71%	46	41.44%	52	46.85%	
Provisional	270	5	5	1	20.00%	1	20.00%	3	60.00%	
Absentee	270	0	0	0	-	0	-	0	-	
Paper	270	0	0	0	-	0	-	0	-	
Total	270	125	116	14	12.07%	47	40.52%	55	47.41%	
30-Castle Heights North										
Polling	945	365	355	12	3.38%	133	37.46%	210	59.15%	
Provisional	945	5	5	0	0.00%	2	40.00%	3	60.00%	
Absentee	945	3	3	0	0.00%	2	66.67%	1	33.33%	
Paper	945	0	0	0	-	0	-	0	-	
Total	945	373	363	12	3.31%	137	37.74%	214	58.95%	
31-Central Price										
Polling	782	225	218	14	6.42%	112	51.38%	92	42.20%	
Provisional	782	12	12	1	8.33%	7	58.33%	4	33.33%	
Absentee	782	5	5	0	0.00%	2	40.00%	3	60.00%	
Paper	782	0	0	0	-	0	-	0	-	
Total	782	242	235	15	6.38%	121	51.49%	99	42.13%	
32-North East Price										
Polling	943	244	229	13	5.68%	100	43.67%	116	50.66%	
Provisional	943	12	12	1	8.33%	6	50.00%	5	41.67%	
Absentee	943	4	4	0	0.00%	1	25.00%	3	75.00%	
Paper	943	0	0	0	-	0	-	0	-	
Total	943	260	245	14	5.71%	107	43.67%	124	50.61%	
33-North Price										
Polling	666	264	254	10	3.94%	104	40.94%	139	54.72%	
Provisional	666	6	6	0	0.00%	3	50.00%	3	50.00%	
Absentee	666	7	7	0	0.00%	3	42.86%	4	57.14%	
Paper	666	0	0	0	-	0	-	0	-	
Total	666	277	267	10	3.75%	110	41.20%	146	54.68%	
34-Castle Heights										
Polling	868	287	280	11	3.93%	97	34.64%	172	61.43%	
Provisional	868	8	7	2	28.57%	1	14.29%	4	57.14%	
Absentee	868	6	6	0	0.00%	1	16.67%	5	83.33%	
Paper	868	0	0	0	-	0	-	0	-	
Total	868	301	293	13	4.44%	99	33.79%	181	61.77%	
36-South County										
Polling	840	275	266	9	3.38%	103	38.72%	154	57.89%	
Provisional	840	4	4	0	0.00%	1	25.00%	3	75.00%	
Absentee	840	7	7	0	0.00%	2	28.57%	5	71.43%	
Paper	840	0	0	0	-	0	-	0	-	
Total	840	286	277	9	3.25%	106	38.27%	162	58.48%	
37-Spring Glen										
Polling	1019	422	405	20	4.94%	182	44.94%	203	50.12%	
Provisional	1019	8	8	0	0.00%	3	37.50%	5	62.50%	
Absentee	1019	8	5	0	0.00%	1	20.00%	4	80.00%	
Paper	1019	0	0	0	-	0	-	0	-	

Statement of Votes Cast
November 2, 2010
General Election
SOVC For Jurisdiction Wide, All Counters, All Races
Official Results

Date:11/18/10
Time:09:54:49
Page:12 of 99

	US SENATE									
	Reg. Voters	Times Counted	Total Votes	BRADLEY (CON)		GRANATO (DEM)		LEE (REP)		
Total	1019	438	418	20	4.78%	186	44.50%	212	50.72%	
38-Carbonville										
Polling	1038	334	318	23	7.23%	134	42.14%	160	50.31%	
Provisional	1038	11	11	0	0.00%	2	18.18%	9	81.82%	
Absentee	1038	4	4	0	0.00%	2	50.00%	2	50.00%	
Paper	1038	0	0	0	-	0	-	0	-	
39-Westwood	1038	349	333	23	6.91%	138	41.44%	171	51.35%	
Polling	753	320	310	14	4.52%	96	30.97%	199	64.19%	
Provisional	753	8	8	2	25.00%	1	12.50%	5	62.50%	
Absentee	753	13	13	0	0.00%	9	69.23%	4	30.77%	
Paper	753	0	0	0	-	0	-	0	-	
40-Miller Creek Special	753	341	331	16	4.83%	106	32.02%	208	62.84%	
Polling	295	101	98	8	8.16%	26	26.53%	63	64.29%	
Provisional	295	3	3	0	0.00%	2	66.67%	1	33.33%	
Absentee	295	3	3	0	0.00%	1	33.33%	2	66.67%	
Paper	295	0	0	0	-	0	-	0	-	
Total	295	107	104	8	7.69%	29	27.88%	66	63.46%	
Total										
Polling	15561	5203	4980	313	6.29%	2166	43.49%	2494	50.08%	
Provisional	15561	129	125	11	8.80%	42	33.60%	72	57.60%	
Absentee	15561	92	89	4	4.49%	38	42.70%	47	52.81%	
Paper	15561	23	23	0	0.00%	8	34.78%	15	65.22%	
Total	15561	5447	5217	328	6.29%	2254	43.20%	2628	50.37%	

Statement of Votes Cast

November 2, 2010

General Election

SOVC For Jurisdiction Wide, All Counters, All Races

Official Results

Date:11/18/10

Time:09:54:49

Page:13 of 99

	US SENATE	
	Write-In Votes	
Jurisdiction Wide		
2-Scofield		
Polling	0	0.00%
Provisional	0	-
Absentee	0	0.00%
Paper	0	-
Total	0	0.00%
7-East Helper		
Polling	0	0.00%
Provisional	0	0.00%
Absentee	0	0.00%
Paper	0	0.00%
Total	0	0.00%
15-Wellington South		
Polling	1	0.50%
Provisional	0	0.00%
Absentee	0	0.00%
Paper	0	-
Total	1	0.49%
16-Indian Hills		
Polling	0	0.00%
Provisional	0	-
Absentee	0	0.00%
Paper	0	-
Total	0	0.00%
17-East Price		
Polling	1	0.41%
Provisional	0	0.00%
Absentee	0	0.00%
Paper	0	-
Total	1	0.39%
18-South Price		
Polling	0	0.00%
Provisional	0	0.00%
Absentee	0	0.00%
Paper	0	0.00%
Total	0	0.00%
19-Wellington North		
Polling	0	0.00%
Provisional	0	-
Absentee	0	0.00%
Paper	0	-
Total	0	0.00%
20-Sunnyside		
Polling	0	0.00%
Provisional	0	0.00%
Absentee	0	0.00%
Paper	0	0.00%
Total	0	0.00%
21-West Helper		
Polling	0	0.00%
Provisional	0	0.00%
Absentee	0	0.00%
Paper	0	-
Total	0	0.00%
22-East County		
Polling	1	0.34%
Provisional	0	0.00%
Absentee	0	0.00%
Paper	0	-

Statement of Votes Cast

November 2, 2010

General Election

SOVC For Jurisdiction Wide, All Counters, All Races

Official Results

Date:11/18/10

Time:09:54:49

Page:14 of 99

	US SENATE	
	Write-In Votes	
Total	1	0.32%
25-East Carbon North		
Polling	0	0.00%
Provisional	0	-
Absentee	0	0.00%
Paper	0	0.00%
Total	0	0.00%
26-East Carbon South		
Polling	0	0.00%
Provisional	0	-
Absentee	0	0.00%
Paper	0	0.00%
Total	0	0.00%
27-Fairgrounds		
Polling	0	0.00%
Provisional	0	0.00%
Absentee	0	-
Paper	0	-
Total	0	0.00%
30-Castle Heights North		
Polling	0	0.00%
Provisional	0	0.00%
Absentee	0	0.00%
Paper	0	-
Total	0	0.00%
31-Central Price		
Polling	0	0.00%
Provisional	0	0.00%
Absentee	0	0.00%
Paper	0	-
Total	0	0.00%
32-North East Price		
Polling	0	0.00%
Provisional	0	0.00%
Absentee	0	0.00%
Paper	0	-
Total	0	0.00%
33-North Price		
Polling	1	0.39%
Provisional	0	0.00%
Absentee	0	0.00%
Paper	0	-
Total	1	0.37%
34-Castle Heights		
Polling	0	0.00%
Provisional	0	0.00%
Absentee	0	0.00%
Paper	0	-
Total	0	0.00%
36-South County		
Polling	0	0.00%
Provisional	0	0.00%
Absentee	0	0.00%
Paper	0	-
Total	0	0.00%
37-Spring Glen		
Polling	0	0.00%
Provisional	0	0.00%
Absentee	0	0.00%
Paper	0	-

Statement of Votes Cast

November 2, 2010

General Election

SOVC For Jurisdiction Wide, All Counters, All Races

Official Results

Date:11/18/10

Time:09:54:49

Page:15 of 99

	US SENATE	
	Write-In Votes	
Total	0	0.00%
38-Carbonville		
Polling	1	0.31%
Provisional	0	0.00%
Absentee	0	0.00%
Paper	0	-
Total	1	0.30%
39-Westwood		
Polling	1	0.32%
Provisional	0	0.00%
Absentee	0	0.00%
Paper	0	-
Total	1	0.30%
40-Miller Creek Special		
Polling	1	1.02%
Provisional	0	0.00%
Absentee	0	0.00%
Paper	0	-
Total	1	0.96%
Total		
Polling	7	0.14%
Provisional	0	0.00%
Absentee	0	0.00%
Paper	0	0.00%
Total	7	0.13%

Statement of Votes Cast
November 2, 2010
General Election
SOVC For Jurisdiction Wide, All Counters, All Races
Official Results

Date:11/18/10
Time:09:54:49
Page:16 of 99

	US HOUSE							
	Reg. Voters	Times Counted	Total Votes	GLISSMEYER		HILL		HINTON (CON)
Jurisdiction Wide								
2-Scofield								
Polling	40	28	27	0	0.00%	0	0.00%	4 14.81%
Provisional	40	0	0	0	-	0	-	0 -
Absentee	40	1	1	0	0.00%	0	0.00%	0 0.00%
Paper	40	0	0	0	-	0	-	0 -
Total	40	29	28	0	0.00%	0	0.00%	4 14.29%
7-East Helper								
Polling	827	226	216	3	1.39%	8	3.70%	6 2.78%
Provisional	827	10	8	0	0.00%	0	0.00%	0 0.00%
Absentee	827	4	4	0	0.00%	0	0.00%	0 0.00%
Paper	827	1	1	0	0.00%	0	0.00%	0 0.00%
Total	827	241	229	3	1.31%	8	3.49%	6 2.62%
15-Wellington South								
Polling	590	215	207	1	0.48%	1	0.48%	4 1.93%
Provisional	590	2	2	0	0.00%	0	0.00%	0 0.00%
Absentee	590	2	2	0	0.00%	0	0.00%	0 0.00%
Paper	590	0	0	0	-	0	-	0 -
Total	590	219	211	1	0.47%	1	0.47%	4 1.90%
16-Indian Hills								
Polling	423	78	75	3	4.00%	0	0.00%	3 4.00%
Provisional	423	0	0	0	-	0	-	0 -
Absentee	423	1	1	0	0.00%	0	0.00%	0 0.00%
Paper	423	0	0	0	-	0	-	0 -
Total	423	79	76	3	3.95%	0	0.00%	3 3.95%
17-East Price								
Polling	1021	254	250	2	0.80%	3	1.20%	4 1.60%
Provisional	1021	13	13	0	0.00%	1	7.69%	0 0.00%
Absentee	1021	1	1	0	0.00%	0	0.00%	0 0.00%
Paper	1021	0	0	0	-	0	-	0 -
Total	1021	268	264	2	0.76%	4	1.52%	4 1.52%
18-South Price								
Polling	723	218	213	1	0.47%	0	0.00%	3 1.41%
Provisional	723	4	4	0	0.00%	0	0.00%	0 0.00%
Absentee	723	2	2	0	0.00%	0	0.00%	0 0.00%
Paper	723	11	11	0	0.00%	0	0.00%	0 0.00%
Total	723	235	230	1	0.43%	0	0.00%	3 1.30%
19-Wellington North								
Polling	578	199	190	1	0.53%	1	0.53%	1 0.53%
Provisional	578	0	0	0	-	0	-	0 -
Absentee	578	7	7	0	0.00%	0	0.00%	0 0.00%
Paper	578	0	0	0	-	0	-	0 -
Total	578	206	197	1	0.51%	1	0.51%	1 0.51%
20-Sunnyside								
Polling	281	81	79	2	2.53%	2	2.53%	2 2.53%
Provisional	281	1	1	0	0.00%	0	0.00%	0 0.00%
Absentee	281	1	1	0	0.00%	0	0.00%	0 0.00%
Paper	281	4	4	0	0.00%	0	0.00%	0 0.00%
Total	281	87	85	2	2.35%	2	2.35%	2 2.35%
21-West Helper								
Polling	891	329	322	3	0.93%	4	1.24%	7 2.17%
Provisional	891	3	3	0	0.00%	0	0.00%	1 33.33%
Absentee	891	6	6	0	0.00%	0	0.00%	1 16.67%
Paper	891	0	0	0	-	0	-	0 -
Total	891	338	331	3	0.91%	4	1.21%	9 2.72%
22-East County								
Polling	750	315	307	1	0.33%	3	0.98%	6 1.95%
Provisional	750	14	14	0	0.00%	0	0.00%	1 7.14%
Absentee	750	2	1	0	0.00%	0	0.00%	0 0.00%
Paper	750	0	0	0	-	0	-	0 -

Statement of Votes Cast
November 2, 2010
General Election
SOVC For Jurisdiction Wide, All Counters, All Races
Official Results

Date:11/18/10
Time:09:54:49
Page:17 of 99

	US HOUSE									
	Reg. Voters	Times Counted	Total Votes	GLISSMEYER		HILL		HINTON (CON)		
Total	750	331	322	1	0.31%	3	0.93%	7	2.17%	
25-East Carbon North										
Polling	505	159	154	3	1.95%	1	0.65%	1	0.65%	
Provisional	505	0	0	0	-	0	-	0	-	
Absentee	505	3	3	0	0.00%	0	0.00%	0	0.00%	
Paper	505	5	5	0	0.00%	0	0.00%	0	0.00%	
Total	505	167	162	3	1.85%	1	0.62%	1	0.62%	
26-East Carbon South										
Polling	513	146	136	1	0.74%	2	1.47%	4	2.94%	
Provisional	513	0	0	0	-	0	-	0	-	
Absentee	513	2	2	0	0.00%	0	0.00%	0	0.00%	
Paper	513	2	2	0	0.00%	0	0.00%	0	0.00%	
Total	513	150	140	1	0.71%	2	1.43%	4	2.86%	
27-Fairgrounds										
Polling	270	120	117	0	0.00%	0	0.00%	6	5.13%	
Provisional	270	5	5	0	0.00%	0	0.00%	0	0.00%	
Absentee	270	0	0	0	-	0	-	0	-	
Paper	270	0	0	0	-	0	-	0	-	
Total	270	125	122	0	0.00%	0	0.00%	6	4.92%	
30-Castle Heights North										
Polling	945	365	355	4	1.13%	6	1.69%	2	0.56%	
Provisional	945	5	5	0	0.00%	0	0.00%	0	0.00%	
Absentee	945	3	3	0	0.00%	0	0.00%	0	0.00%	
Paper	945	0	0	0	-	0	-	0	-	
Total	945	373	363	4	1.10%	6	1.65%	2	0.55%	
31-Central Price										
Polling	782	225	220	2	0.91%	2	0.91%	5	2.27%	
Provisional	782	12	12	1	8.33%	1	8.33%	1	8.33%	
Absentee	782	5	5	1	20.00%	0	0.00%	0	0.00%	
Paper	782	0	0	0	-	0	-	0	-	
Total	782	242	237	4	1.69%	3	1.27%	6	2.53%	
32-North East Price										
Polling	943	244	236	2	0.85%	3	1.27%	7	2.97%	
Provisional	943	12	12	0	0.00%	1	8.33%	0	0.00%	
Absentee	943	4	4	0	0.00%	0	0.00%	0	0.00%	
Paper	943	0	0	0	-	0	-	0	-	
Total	943	260	252	2	0.79%	4	1.59%	7	2.78%	
33-North Price										
Polling	666	264	258	3	1.16%	1	0.39%	4	1.55%	
Provisional	666	6	6	0	0.00%	0	0.00%	0	0.00%	
Absentee	666	7	7	0	0.00%	0	0.00%	0	0.00%	
Paper	666	0	0	0	-	0	-	0	-	
Total	666	277	271	3	1.11%	1	0.37%	4	1.48%	
34-Castle Heights										
Polling	868	287	284	2	0.70%	1	0.35%	2	0.70%	
Provisional	868	8	8	0	0.00%	0	0.00%	1	12.50%	
Absentee	868	6	6	0	0.00%	0	0.00%	0	0.00%	
Paper	868	0	0	0	-	0	-	0	-	
Total	868	301	298	2	0.67%	1	0.34%	3	1.01%	
36-South County										
Polling	840	275	268	3	1.12%	2	0.75%	1	0.37%	
Provisional	840	4	4	0	0.00%	0	0.00%	0	0.00%	
Absentee	840	7	7	0	0.00%	0	0.00%	0	0.00%	
Paper	840	0	0	0	-	0	-	0	-	
Total	840	286	279	3	1.08%	2	0.72%	1	0.36%	
37-Spring Glen										
Polling	1019	422	416	5	1.20%	9	2.16%	7	1.68%	
Provisional	1019	8	8	0	0.00%	1	12.50%	0	0.00%	
Absentee	1019	8	8	0	0.00%	0	0.00%	0	0.00%	
Paper	1019	0	0	0	-	0	-	0	-	

Statement of Votes Cast
November 2, 2010
General Election
SOVC For Jurisdiction Wide, All Counters, All Races
Official Results

Date:11/18/10
Time:09:54:49
Page:18 of 99

US HOUSE										
	Reg. Voters	Times Counted	Total Votes	GLISSMEYER		HILL		HINTON (CON)		
Total	1019	438	432	5	1.16%	10	2.31%	7	1.62%	
38-Carbonville										
Polling	1038	334	330	4	1.21%	4	1.21%	3	0.91%	
Provisional	1038	11	11	0	0.00%	0	0.00%	2	18.18%	
Absentee	1038	4	4	0	0.00%	0	0.00%	0	0.00%	
Paper	1038	0	0	0	-	0	-	0	-	
Total	1038	349	345	4	1.16%	4	1.16%	5	1.45%	
39-Westwood										
Polling	753	320	315	0	0.00%	2	0.63%	5	1.59%	
Provisional	753	8	8	0	0.00%	0	0.00%	0	0.00%	
Absentee	753	13	13	0	0.00%	0	0.00%	1	7.69%	
Paper	753	0	0	0	-	0	-	0	-	
Total	753	341	336	0	0.00%	2	0.60%	6	1.79%	
40-Miller Creek Special										
Polling	295	101	96	1	1.04%	3	3.13%	1	1.04%	
Provisional	295	3	3	0	0.00%	0	0.00%	0	0.00%	
Absentee	295	3	3	0	0.00%	0	0.00%	0	0.00%	
Paper	295	0	0	0	-	0	-	0	-	
Total	295	107	102	1	0.98%	3	2.94%	1	0.98%	
Total										
Polling	15561	5205	5071	47	0.93%	58	1.14%	88	1.74%	
Provisional	15561	129	127	1	0.79%	4	3.15%	6	4.72%	
Absentee	15561	92	91	1	1.10%	0	0.00%	2	2.20%	
Paper	15561	23	23	0	0.00%	0	0.00%	0	0.00%	
Total	15561	5449	5312	49	0.92%	62	1.17%	96	1.81%	

Statement of Votes Cast
November 2, 2010
General Election
SOVC For Jurisdiction Wide, All Counters, All Races
Official Results

Date:11/18/10
Time:09:54:49
Page:19 of 99

	US HOUSE					
	MATHESON (DEM)		PHILPOT (REP)		Write-In Votes	
Jurisdiction Wide						
2-Scofield						
Polling	17	62.96%	6	22.22%	0	0.00%
Provisional	0	-	0	-	0	-
Absentee	0	0.00%	1	100.00%	0	0.00%
Paper	0	-	0	-	0	-
Total	17	60.71%	7	25.00%	0	0.00%
7-East Helper						
Polling	165	76.39%	33	15.28%	1	0.46%
Provisional	4	50.00%	4	50.00%	0	0.00%
Absentee	3	75.00%	1	25.00%	0	0.00%
Paper	1	100.00%	0	0.00%	0	0.00%
Total	173	75.55%	38	16.59%	1	0.44%
15-Wellington South						
Polling	143	69.08%	58	28.02%	0	0.00%
Provisional	2	100.00%	0	0.00%	0	0.00%
Absentee	0	0.00%	2	100.00%	0	0.00%
Paper	0	-	0	-	0	-
Total	145	68.72%	60	28.44%	0	0.00%
16-Indian Hills						
Polling	53	70.67%	16	21.33%	0	0.00%
Provisional	0	-	0	-	0	-
Absentee	1	100.00%	0	0.00%	0	0.00%
Paper	0	-	0	-	0	-
Total	54	71.05%	16	21.05%	0	0.00%
17-East Price						
Polling	197	78.80%	44	17.60%	0	0.00%
Provisional	9	69.23%	3	23.08%	0	0.00%
Absentee	1	100.00%	0	0.00%	0	0.00%
Paper	0	-	0	-	0	-
Total	207	78.41%	47	17.80%	0	0.00%
18-South Price						
Polling	154	72.30%	55	25.82%	0	0.00%
Provisional	2	50.00%	2	50.00%	0	0.00%
Absentee	1	50.00%	1	50.00%	0	0.00%
Paper	6	54.55%	5	45.45%	0	0.00%
Total	163	70.87%	63	27.39%	0	0.00%
19-Wellington North						
Polling	124	65.26%	63	33.16%	0	0.00%
Provisional	0	-	0	-	0	-
Absentee	3	42.86%	4	57.14%	0	0.00%
Paper	0	-	0	-	0	-
Total	127	64.47%	67	34.01%	0	0.00%
20-Sunnyside						
Polling	52	65.82%	21	26.58%	0	0.00%
Provisional	0	0.00%	1	100.00%	0	0.00%
Absentee	1	100.00%	0	0.00%	0	0.00%
Paper	2	50.00%	2	50.00%	0	0.00%
Total	55	64.71%	24	28.24%	0	0.00%
21-West Helper						
Polling	261	81.06%	47	14.60%	0	0.00%
Provisional	1	33.33%	1	33.33%	0	0.00%
Absentee	5	83.33%	0	0.00%	0	0.00%
Paper	0	-	0	-	0	-
Total	267	80.66%	48	14.50%	0	0.00%
22-East County						
Polling	181	58.96%	116	37.79%	0	0.00%
Provisional	7	50.00%	6	42.86%	0	0.00%
Absentee	1	100.00%	0	0.00%	0	0.00%
Paper	0	-	0	-	0	-

Statement of Votes Cast
November 2, 2010
General Election
SOVC For Jurisdiction Wide, All Counters, All Races
Official Results

Date:11/18/10
Time:09:54:49
Page:20 of 99

	US HOUSE					
	MATHESON (DEM)		PHILPOT (REP)		Write-In Votes	
Total	189	58.70%	122	37.89%	0	0.00%
25-East Carbon North						
Polling	102	66.23%	47	30.52%	0	0.00%
Provisional	0	-	0	-	0	-
Absentee	2	66.67%	1	33.33%	0	0.00%
Paper	5	100.00%	0	0.00%	0	0.00%
Total	109	67.28%	48	29.63%	0	0.00%
26-East Carbon South						
Polling	100	73.53%	29	21.32%	0	0.00%
Provisional	0	-	0	-	0	-
Absentee	0	0.00%	2	100.00%	0	0.00%
Paper	2	100.00%	0	0.00%	0	0.00%
Total	102	72.86%	31	22.14%	0	0.00%
27-Fairgrounds						
Polling	80	68.38%	31	26.50%	0	0.00%
Provisional	4	80.00%	1	20.00%	0	0.00%
Absentee	0	-	0	-	0	-
Paper	0	-	0	-	0	-
Total	84	68.85%	32	26.23%	0	0.00%
30-Castle Heights North						
Polling	235	66.20%	107	30.14%	1	0.28%
Provisional	3	60.00%	2	40.00%	0	0.00%
Absentee	3	100.00%	0	0.00%	0	0.00%
Paper	0	-	0	-	0	-
Total	241	66.39%	109	30.03%	1	0.28%
31-Central Price						
Polling	154	70.00%	57	25.91%	0	0.00%
Provisional	5	41.67%	4	33.33%	0	0.00%
Absentee	1	20.00%	3	60.00%	0	0.00%
Paper	0	-	0	-	0	-
Total	160	67.51%	64	27.00%	0	0.00%
32-North East Price						
Polling	166	70.34%	58	24.58%	0	0.00%
Provisional	7	58.33%	4	33.33%	0	0.00%
Absentee	3	75.00%	1	25.00%	0	0.00%
Paper	0	-	0	-	0	-
Total	176	69.84%	63	25.00%	0	0.00%
33-North Price						
Polling	174	67.44%	76	29.46%	0	0.00%
Provisional	4	66.67%	2	33.33%	0	0.00%
Absentee	4	57.14%	3	42.86%	0	0.00%
Paper	0	-	0	-	0	-
Total	182	67.16%	81	29.89%	0	0.00%
34-Castle Heights						
Polling	174	61.27%	105	36.97%	0	0.00%
Provisional	6	75.00%	1	12.50%	0	0.00%
Absentee	2	33.33%	4	66.67%	0	0.00%
Paper	0	-	0	-	0	-
Total	182	61.07%	110	36.91%	0	0.00%
36-South County						
Polling	171	63.81%	91	33.96%	0	0.00%
Provisional	3	75.00%	1	25.00%	0	0.00%
Absentee	4	57.14%	3	42.86%	0	0.00%
Paper	0	-	0	-	0	-
Total	178	63.80%	95	34.05%	0	0.00%
37-Spring Glen						
Polling	292	70.19%	103	24.76%	0	0.00%
Provisional	5	62.50%	2	25.00%	0	0.00%
Absentee	5	62.50%	3	37.50%	0	0.00%
Paper	0	-	0	-	0	-

Statement of Votes Cast
November 2, 2010
General Election
SOVC For Jurisdiction Wide, All Counters, All Races
Official Results

Date:11/18/10
Time:09:54:49
Page:21 of 99

	US HOUSE					
	MATHESON (DEM)		PHILPOT (REP)		Write-In Votes	
Total	302	69.91%	108	25.00%	0	0.00%
38-Carbonville						
Polling	234	70.91%	85	25.76%	0	0.00%
Provisional	2	18.18%	7	63.64%	0	0.00%
Absentee	3	75.00%	1	25.00%	0	0.00%
Paper	0	-	0	-	0	-
Total	239	69.28%	93	26.96%	0	0.00%
39-Westwood						
Polling	194	61.59%	114	36.19%	0	0.00%
Provisional	7	87.50%	1	12.50%	0	0.00%
Absentee	9	69.23%	3	23.08%	0	0.00%
Paper	0	-	0	-	0	-
Total	210	62.50%	118	35.12%	0	0.00%
40-Miller Creek Special						
Polling	57	59.38%	34	35.42%	0	0.00%
Provisional	2	66.67%	1	33.33%	0	0.00%
Absentee	3	100.00%	0	0.00%	0	0.00%
Paper	0	-	0	-	0	-
Total	62	60.78%	35	34.31%	0	0.00%
Total						
Polling	3480	68.63%	1396	27.53%	2	0.04%
Provisional	73	57.48%	43	33.86%	0	0.00%
Absentee	55	60.44%	33	36.26%	0	0.00%
Paper	16	69.57%	7	30.43%	0	0.00%
Total	3624	68.22%	1479	27.84%	2	0.04%

Statement of Votes Cast
November 2, 2010
General Election
SOVC For Jurisdiction Wide, All Counters, All Races
Official Results

Date:11/18/10
Time:09:54:49
Page:22 of 99

	GOVERNOR LIEUTENANT GOVENOR							
	Reg. Voters	Times Counted	Total Votes	ANDERSON-MAXFII	CORROON-ALLEN (DEM)	HERBERT-BELL (REP)		
Jurisdiction Wide								
2-Scofield								
Polling	40	28	27	2 7.41%	13 48.15%	12 44.44%		
Provisional	40	0	0	0 -	0 -	0 -		
Absentee	40	1	1	0 0.00%	0 0.00%	1 100.00%		
Paper	40	0	0	0 -	0 -	0 -		
Total	40	29	28	2 7.14%	13 46.43%	13 46.43%		
7-East Helper								
Polling	827	226	219	6 2.74%	124 56.62%	80 36.53%		
Provisional	827	10	10	0 0.00%	2 20.00%	8 80.00%		
Absentee	827	4	4	0 0.00%	2 50.00%	2 50.00%		
Paper	827	1	1	0 0.00%	0 0.00%	1 100.00%		
Total	827	241	234	6 2.56%	128 54.70%	91 38.89%		
15-Wellington South								
Polling	590	215	209	5 2.39%	70 33.49%	129 61.72%		
Provisional	590	2	2	0 0.00%	1 50.00%	1 50.00%		
Absentee	590	2	2	0 0.00%	0 0.00%	2 100.00%		
Paper	590	0	0	0 -	0 -	0 -		
Total	590	219	213	5 2.35%	71 33.33%	132 61.97%		
16-Indian Hills								
Polling	423	78	75	2 2.67%	32 42.67%	37 49.33%		
Provisional	423	0	0	0 -	0 -	0 -		
Absentee	423	1	1	0 0.00%	1 100.00%	0 0.00%		
Paper	423	0	0	0 -	0 -	0 -		
Total	423	79	76	2 2.63%	33 43.42%	37 48.68%		
17-East Price								
Polling	1021	254	249	5 2.01%	117 46.99%	125 50.20%		
Provisional	1021	13	13	1 7.69%	4 30.77%	8 61.54%		
Absentee	1021	1	1	0 0.00%	0 0.00%	1 100.00%		
Paper	1021	0	0	0 -	0 -	0 -		
Total	1021	268	263	6 2.28%	121 46.01%	134 50.95%		
18-South Price								
Polling	723	218	212	2 0.94%	81 38.21%	126 59.43%		
Provisional	723	4	4	0 0.00%	0 0.00%	4 100.00%		
Absentee	723	2	1	0 0.00%	0 0.00%	1 100.00%		
Paper	723	11	11	0 0.00%	2 18.18%	9 81.82%		
Total	723	235	228	2 0.88%	83 36.40%	140 61.40%		
19-Wellington North								
Polling	578	199	192	5 2.60%	77 40.10%	108 56.25%		
Provisional	578	0	0	0 -	0 -	0 -		
Absentee	578	7	7	0 0.00%	2 28.57%	4 57.14%		
Paper	578	0	0	0 -	0 -	0 -		
Total	578	206	199	5 2.51%	79 39.70%	112 56.28%		
20-Sunnyside								
Polling	281	81	77	2 2.60%	34 44.16%	38 49.35%		
Provisional	281	1	1	0 0.00%	0 0.00%	1 100.00%		
Absentee	281	1	1	0 0.00%	1 100.00%	0 0.00%		
Paper	281	4	4	0 0.00%	1 25.00%	3 75.00%		
Total	281	87	83	2 2.41%	36 43.37%	42 50.60%		
21-West Helper								
Polling	891	329	321	8 2.49%	184 57.32%	120 37.38%		
Provisional	891	3	3	0 0.00%	1 33.33%	1 33.33%		
Absentee	891	6	6	0 0.00%	4 66.67%	1 16.67%		
Paper	891	0	0	0 -	0 -	0 -		
Total	891	338	330	8 2.42%	189 57.27%	122 36.97%		
22-East County								
Polling	750	315	305	8 2.62%	94 30.82%	196 64.26%		
Provisional	750	14	14	0 0.00%	2 14.29%	12 85.71%		
Absentee	750	2	1	1 100.00%	0 0.00%	0 0.00%		
Paper	750	0	0	0 -	0 -	0 -		

Statement of Votes Cast
November 2, 2010
General Election
SOVC For Jurisdiction Wide, All Counters, All Races
Official Results

Date:11/18/10
Time:09:54:49
Page:23 of 99

	GOVERNOR LIEUTENANT GOVENOR									
	Reg. Voters	Times Counted	Total Votes	ANDERSON-MAXFII		CORROON-ALLEN (DEM)		HERBERT-BELL (REP)		
Total	750	331	320	9	2.81%	96	30.00%	208	65.00%	
25-East Carbon North										
Polling	505	159	153	4	2.61%	71	46.41%	74	48.37%	
Provisional	505	0	0	0	-	0	-	0	-	
Absentee	505	3	3	0	0.00%	2	66.67%	1	33.33%	
Paper	505	5	5	0	0.00%	5	100.00%	0	0.00%	
Total	505	167	161	4	2.48%	78	48.45%	75	46.58%	
26-East Carbon South										
Polling	513	146	135	2	1.48%	71	52.59%	58	42.96%	
Provisional	513	0	0	0	-	0	-	0	-	
Absentee	513	2	2	0	0.00%	1	50.00%	1	50.00%	
Paper	513	2	2	0	0.00%	1	50.00%	1	50.00%	
Total	513	150	139	2	1.44%	73	52.52%	60	43.17%	
27-Fairgrounds										
Polling	270	120	117	0	0.00%	42	35.90%	67	57.26%	
Provisional	270	5	5	1	20.00%	1	20.00%	3	60.00%	
Absentee	270	0	0	0	-	0	-	0	-	
Paper	270	0	0	0	-	0	-	0	-	
Total	270	125	122	1	0.82%	43	35.25%	70	57.38%	
30-Castle Heights North										
Polling	945	365	356	5	1.40%	131	36.80%	217	60.96%	
Provisional	945	5	5	0	0.00%	2	40.00%	3	60.00%	
Absentee	945	3	3	0	0.00%	3	100.00%	0	0.00%	
Paper	945	0	0	0	-	0	-	0	-	
Total	945	373	364	5	1.37%	136	37.36%	220	60.44%	
31-Central Price										
Polling	782	225	220	5	2.27%	102	46.36%	111	50.45%	
Provisional	782	12	12	0	0.00%	4	33.33%	6	50.00%	
Absentee	782	5	5	1	20.00%	1	20.00%	3	60.00%	
Paper	782	0	0	0	-	0	-	0	-	
Total	782	242	237	6	2.53%	107	45.15%	120	50.63%	
32-North East Price										
Polling	943	244	234	6	2.56%	99	42.31%	125	53.42%	
Provisional	943	12	12	1	8.33%	4	33.33%	7	58.33%	
Absentee	943	4	4	0	0.00%	0	0.00%	4	100.00%	
Paper	943	0	0	0	-	0	-	0	-	
Total	943	260	250	7	2.80%	103	41.20%	136	54.40%	
33-North Price										
Polling	666	264	261	4	1.53%	104	39.85%	147	56.32%	
Provisional	666	6	6	0	0.00%	1	16.67%	5	83.33%	
Absentee	666	7	7	0	0.00%	2	28.57%	5	71.43%	
Paper	666	0	0	0	-	0	-	0	-	
Total	666	277	274	4	1.46%	107	39.05%	157	57.30%	
34-Castle Heights										
Polling	868	287	284	6	2.11%	92	32.39%	179	63.03%	
Provisional	868	8	8	0	0.00%	1	12.50%	6	75.00%	
Absentee	868	6	6	0	0.00%	0	0.00%	6	100.00%	
Paper	868	0	0	0	-	0	-	0	-	
Total	868	301	298	6	2.01%	93	31.21%	191	64.09%	
36-South County										
Polling	840	275	269	6	2.23%	101	37.55%	159	59.11%	
Provisional	840	4	4	0	0.00%	1	25.00%	3	75.00%	
Absentee	840	7	7	1	14.29%	4	57.14%	2	28.57%	
Paper	840	0	0	0	-	0	-	0	-	
Total	840	286	280	7	2.50%	106	37.86%	164	58.57%	
37-Spring Glen										
Polling	1019	422	416	13	3.13%	186	44.71%	203	48.80%	
Provisional	1019	8	8	0	0.00%	3	37.50%	5	62.50%	
Absentee	1019	8	8	0	0.00%	2	25.00%	6	75.00%	
Paper	1019	0	0	0	-	0	-	0	-	

Statement of Votes Cast

November 2, 2010

General Election

SOVC For Jurisdiction Wide, All Counters, All Races

Official Results

Date:11/18/10

Time:09:54:50

Page:24 of 99

	GOVERNOR LIEUTENANT GOVENOR									
	Reg. Voters	Times Counted	Total Votes	ANDERSON-MAXFIELD		CORROON-ALLEN (DEM)		HERBERT-BELL (REP)		
Total	1019	438	432	13	3.01%	191	44.21%	214	49.54%	
38-Carbonville										
Polling	1038	334	330	10	3.03%	131	39.70%	183	55.45%	
Provisional	1038	11	11	0	0.00%	2	18.18%	8	72.73%	
Absentee	1038	4	4	1	25.00%	1	25.00%	1	25.00%	
Paper	1038	0	0	0	-	0	-	0	-	
Total	1038	349	345	11	3.19%	134	38.84%	192	55.65%	
39-Westwood										
Polling	753	320	315	4	1.27%	88	27.94%	219	69.52%	
Provisional	753	8	8	0	0.00%	1	12.50%	6	75.00%	
Absentee	753	13	13	0	0.00%	7	53.85%	6	46.15%	
Paper	753	0	0	0	-	0	-	0	-	
Total	753	341	336	4	1.19%	96	28.57%	231	68.75%	
40-Miller Creek Special										
Polling	295	101	98	2	2.04%	31	31.63%	64	65.31%	
Provisional	295	3	3	0	0.00%	1	33.33%	2	66.67%	
Absentee	295	3	3	0	0.00%	1	33.33%	2	66.67%	
Paper	295	0	0	0	-	0	-	0	-	
Total	295	107	104	2	1.92%	33	31.73%	68	65.38%	
Total										
Polling	15561	5205	5074	112	2.21%	2075	40.89%	2777	54.73%	
Provisional	15561	129	129	3	2.33%	31	24.03%	89	68.99%	
Absentee	15561	92	90	4	4.44%	34	37.78%	49	54.44%	
Paper	15561	23	23	0	0.00%	9	39.13%	14	60.87%	
Total	15561	5449	5316	119	2.24%	2149	40.43%	2929	55.10%	

Statement of Votes Cast

November 2, 2010

General Election

SOVC For Jurisdiction Wide, All Counters, All Races

Official Results

Date:11/18/10

Time:09:54:50

Page:25 of 99

	GOVERNOR		LIEUTENANT GOVERNOR	
	MCCULLOUGH-CRA (LIB)		Write-In Votes	
Jurisdiction Wide				
2-Scofield				
Polling	0	0.00%	0	0.00%
Provisional	0	-	0	-
Absentee	0	0.00%	0	0.00%
Paper	0	-	0	-
Total	0	0.00%	0	0.00%
7-East Helper				
Polling	9	4.11%	0	0.00%
Provisional	0	0.00%	0	0.00%
Absentee	0	0.00%	0	0.00%
Paper	0	0.00%	0	0.00%
Total	9	3.85%	0	0.00%
15-Wellington South				
Polling	5	2.39%	0	0.00%
Provisional	0	0.00%	0	0.00%
Absentee	0	0.00%	0	0.00%
Paper	0	-	0	-
Total	5	2.35%	0	0.00%
16-Indian Hills				
Polling	4	5.33%	0	0.00%
Provisional	0	-	0	-
Absentee	0	0.00%	0	0.00%
Paper	0	-	0	-
Total	4	5.26%	0	0.00%
17-East Price				
Polling	2	0.80%	0	0.00%
Provisional	0	0.00%	0	0.00%
Absentee	0	0.00%	0	0.00%
Paper	0	-	0	-
Total	2	0.76%	0	0.00%
18-South Price				
Polling	3	1.42%	0	0.00%
Provisional	0	0.00%	0	0.00%
Absentee	0	0.00%	0	0.00%
Paper	0	0.00%	0	0.00%
Total	3	1.32%	0	0.00%
19-Wellington North				
Polling	2	1.04%	0	0.00%
Provisional	0	-	0	-
Absentee	1	14.29%	0	0.00%
Paper	0	-	0	-
Total	3	1.51%	0	0.00%
20-Sunnyside				
Polling	3	3.90%	0	0.00%
Provisional	0	0.00%	0	0.00%
Absentee	0	0.00%	0	0.00%
Paper	0	0.00%	0	0.00%
Total	3	3.61%	0	0.00%
21-West Helper				
Polling	8	2.49%	1	0.31%
Provisional	1	33.33%	0	0.00%
Absentee	1	16.67%	0	0.00%
Paper	0	-	0	-
Total	10	3.03%	1	0.30%
22-East County				
Polling	7	2.30%	0	0.00%
Provisional	0	0.00%	0	0.00%
Absentee	0	0.00%	0	0.00%
Paper	0	-	0	-

Statement of Votes Cast

November 2, 2010

General Election

SOVC For Jurisdiction Wide, All Counters, All Races

Official Results

Date:11/18/10

Time:09:54:50

Page:26 of 99

	GOVERNOR		LIEUTENANT GOVERNOR	
	MCCULLOUGH-CRA (LIB)		Write-In Votes	
Total	7	2.19%	0	0.00%
25-East Carbon North				
Polling	4	2.61%	0	0.00%
Provisional	0	-	0	-
Absentee	0	0.00%	0	0.00%
Paper	0	0.00%	0	0.00%
Total	4	2.48%	0	0.00%
26-East Carbon South				
Polling	4	2.96%	0	0.00%
Provisional	0	-	0	-
Absentee	0	0.00%	0	0.00%
Paper	0	0.00%	0	0.00%
Total	4	2.88%	0	0.00%
27-Fairgrounds				
Polling	8	6.84%	0	0.00%
Provisional	0	0.00%	0	0.00%
Absentee	0	-	0	-
Paper	0	-	0	-
Total	8	6.56%	0	0.00%
30-Castle Heights North				
Polling	3	0.84%	0	0.00%
Provisional	0	0.00%	0	0.00%
Absentee	0	0.00%	0	0.00%
Paper	0	-	0	-
Total	3	0.82%	0	0.00%
31-Central Price				
Polling	2	0.91%	0	0.00%
Provisional	2	16.67%	0	0.00%
Absentee	0	0.00%	0	0.00%
Paper	0	-	0	-
Total	4	1.69%	0	0.00%
32-North East Price				
Polling	4	1.71%	0	0.00%
Provisional	0	0.00%	0	0.00%
Absentee	0	0.00%	0	0.00%
Paper	0	-	0	-
Total	4	1.60%	0	0.00%
33-North Price				
Polling	6	2.30%	0	0.00%
Provisional	0	0.00%	0	0.00%
Absentee	0	0.00%	0	0.00%
Paper	0	-	0	-
Total	6	2.19%	0	0.00%
34-Castle Heights				
Polling	7	2.46%	0	0.00%
Provisional	1	12.50%	0	0.00%
Absentee	0	0.00%	0	0.00%
Paper	0	-	0	-
Total	8	2.68%	0	0.00%
36-South County				
Polling	3	1.12%	0	0.00%
Provisional	0	0.00%	0	0.00%
Absentee	0	0.00%	0	0.00%
Paper	0	-	0	-
Total	3	1.07%	0	0.00%
37-Spring Glen				
Polling	14	3.37%	0	0.00%
Provisional	0	0.00%	0	0.00%
Absentee	0	0.00%	0	0.00%
Paper	0	-	0	-

Statement of Votes Cast

November 2, 2010

General Election

SOVC For Jurisdiction Wide, All Counters, All Races

Official Results

Date:11/18/10

Time:09:54:50

Page:27 of 99

	GOVERNOR LIEUTENANT GOVERNOR			
	MCCULLOUGH-CRA (LIB)		Write-In Votes	
Total	14	3.24%	0	0.00%
38-Carbonville				
Polling	6	1.82%	0	0.00%
Provisional	1	9.09%	0	0.00%
Absentee	1	25.00%	0	0.00%
Paper	0	-	0	-
Total	8	2.32%	0	0.00%
39-Westwood				
Polling	4	1.27%	0	0.00%
Provisional	1	12.50%	0	0.00%
Absentee	0	0.00%	0	0.00%
Paper	0	-	0	-
Total	5	1.49%	0	0.00%
40-Miller Creek Special				
Polling	1	1.02%	0	0.00%
Provisional	0	0.00%	0	0.00%
Absentee	0	0.00%	0	0.00%
Paper	0	-	0	-
Total	1	0.96%	0	0.00%
Total				
Polling	109	2.15%	1	0.02%
Provisional	6	4.65%	0	0.00%
Absentee	3	3.33%	0	0.00%
Paper	0	0.00%	0	0.00%
Total	118	2.22%	1	0.02%

Statement of Votes Cast

November 2, 2010

General Election

SOVC For Jurisdiction Wide, All Counters, All Races

Official Results

Date:11/18/10

Time:09:54:50

Page:29 of 99

STATE HOUSE 67										
	Reg. Voters	Times Counted	Total Votes	PAINTER (REP)		PARKIN (DEM)		SIUFANUA (CON)		
Total	-	-	-	-	-	-	-	-	-	-
25-East Carbon North										
Polling	-	-	-	-	-	-	-	-	-	-
Provisional	-	-	-	-	-	-	-	-	-	-
Absentee	-	-	-	-	-	-	-	-	-	-
Paper	-	-	-	-	-	-	-	-	-	-
Total	-	-	-	-	-	-	-	-	-	-
26-East Carbon South										
Polling	-	-	-	-	-	-	-	-	-	-
Provisional	-	-	-	-	-	-	-	-	-	-
Absentee	-	-	-	-	-	-	-	-	-	-
Paper	-	-	-	-	-	-	-	-	-	-
Total	-	-	-	-	-	-	-	-	-	-
27-Fairgrounds										
Polling	270	120	106	57	53.77%	41	38.68%	8	7.55%	
Provisional	270	5	5	2	40.00%	2	40.00%	1	20.00%	
Absentee	270	0	0	0	-	0	-	0	-	
Paper	270	0	0	0	-	0	-	0	-	
Total	270	125	111	59	53.15%	43	38.74%	9	8.11%	
30-Castle Heights North										
Polling	-	-	-	-	-	-	-	-	-	-
Provisional	-	-	-	-	-	-	-	-	-	-
Absentee	-	-	-	-	-	-	-	-	-	-
Paper	-	-	-	-	-	-	-	-	-	-
Total	-	-	-	-	-	-	-	-	-	-
31-Central Price										
Polling	-	-	-	-	-	-	-	-	-	-
Provisional	-	-	-	-	-	-	-	-	-	-
Absentee	-	-	-	-	-	-	-	-	-	-
Paper	-	-	-	-	-	-	-	-	-	-
Total	-	-	-	-	-	-	-	-	-	-
32-North East Price										
Polling	-	-	-	-	-	-	-	-	-	-
Provisional	-	-	-	-	-	-	-	-	-	-
Absentee	-	-	-	-	-	-	-	-	-	-
Paper	-	-	-	-	-	-	-	-	-	-
Total	-	-	-	-	-	-	-	-	-	-
33-North Price										
Polling	-	-	-	-	-	-	-	-	-	-
Provisional	-	-	-	-	-	-	-	-	-	-
Absentee	-	-	-	-	-	-	-	-	-	-
Paper	-	-	-	-	-	-	-	-	-	-
Total	-	-	-	-	-	-	-	-	-	-
34-Castle Heights										
Polling	-	-	-	-	-	-	-	-	-	-
Provisional	-	-	-	-	-	-	-	-	-	-
Absentee	-	-	-	-	-	-	-	-	-	-
Paper	-	-	-	-	-	-	-	-	-	-
Total	-	-	-	-	-	-	-	-	-	-
36-South County										
Polling	-	-	-	-	-	-	-	-	-	-
Provisional	-	-	-	-	-	-	-	-	-	-
Absentee	-	-	-	-	-	-	-	-	-	-
Paper	-	-	-	-	-	-	-	-	-	-
Total	-	-	-	-	-	-	-	-	-	-
37-Spring Glen										
Polling	1019	422	409	213	52.08%	176	43.03%	20	4.89%	
Provisional	1019	8	7	4	57.14%	3	42.86%	0	0.00%	
Absentee	1019	8	6	4	66.67%	2	33.33%	0	0.00%	
Paper	1019	0	0	0	-	0	-	0	-	

Statement of Votes Cast

November 2, 2010

General Election

SOVC For Jurisdiction Wide, All Counters, All Races

Official Results

Date:11/18/10

Time:09:54:50

Page:30 of 99

STATE HOUSE 67										
	Reg. Voters	Times Counted	Total Votes	PAINTER (REP)		PARKIN (DEM)		SIUFANUA (CON)		
Total	1019	438	422	221	52.37%	181	42.89%	20	4.74%	
38-Carbonville										
Polling	1038	334	320	175	54.69%	134	41.88%	11	3.44%	
Provisional	1038	11	11	8	72.73%	2	18.18%	1	9.09%	
Absentee	1038	4	4	3	75.00%	1	25.00%	0	0.00%	
Paper	1038	0	0	0	-	0	-	0	-	
Total	1038	349	335	186	55.52%	137	40.90%	12	3.58%	
39-Westwood										
Polling	753	320	307	221	71.99%	75	24.43%	11	3.58%	
Provisional	753	8	8	7	87.50%	1	12.50%	0	0.00%	
Absentee	753	13	13	2	15.38%	9	69.23%	2	15.38%	
Paper	753	0	0	0	-	0	-	0	-	
Total	753	341	328	230	70.12%	85	25.91%	13	3.96%	
40-Miller Creek Special										
Polling	-	-	-	-	-	-	-	-	-	
Provisional	-	-	-	-	-	-	-	-	-	
Absentee	-	-	-	-	-	-	-	-	-	
Paper	-	-	-	-	-	-	-	-	-	
Total	-	-	-	-	-	-	-	-	-	
Total										
Polling	4838	1779	1693	894	52.81%	730	43.12%	69	4.08%	
Provisional	4838	45	44	28	63.64%	13	29.55%	3	6.82%	
Absentee	4838	36	33	12	36.36%	19	57.58%	2	6.06%	
Paper	4838	1	0	0	-	0	-	0	-	
Total	4838	1861	1770	934	52.77%	762	43.05%	74	4.18%	

Statement of Votes Cast

November 2, 2010

General Election

SOVC For Jurisdiction Wide, All Counters, All Races

Official Results

Date:11/18/10

Time:09:54:50

Page:31 of 99

	STATE HOUSE 67		STATE HOUSE 69						
	Write-In Votes		Reg. Voters	Times Counted	Total Votes	WATKINS (DEM)		Write-In Votes	
Jurisdiction Wide									
2-Scofield									
Polling	0	0.00%	-	-	-	-	-	-	-
Provisional	0	-	-	-	-	-	-	-	-
Absentee	0	0.00%	-	-	-	-	-	-	-
Paper	0	-	-	-	-	-	-	-	-
Total	0	0.00%	-	-	-	-	-	-	-
7-East Helper									
Polling	0	0.00%	-	-	-	-	-	-	-
Provisional	0	0.00%	-	-	-	-	-	-	-
Absentee	0	0.00%	-	-	-	-	-	-	-
Paper	0	-	-	-	-	-	-	-	-
Total	0	0.00%	-	-	-	-	-	-	-
15-Wellington South									
Polling	-	-	590	215	178	174	97.75%	4	2.25%
Provisional	-	-	590	2	2	2	100.00%	0	0.00%
Absentee	-	-	590	2	0	0	-	0	-
Paper	-	-	590	0	0	0	-	0	-
Total	-	-	590	219	180	176	97.78%	4	2.22%
16-Indian Hills									
Polling	-	-	423	78	65	60	92.31%	5	7.69%
Provisional	-	-	423	0	0	0	-	0	-
Absentee	-	-	423	1	1	1	100.00%	0	0.00%
Paper	-	-	423	0	0	0	-	0	-
Total	-	-	423	79	66	61	92.42%	5	7.58%
17-East Price									
Polling	-	-	1021	254	214	212	99.07%	2	0.93%
Provisional	-	-	1021	13	11	10	90.91%	1	9.09%
Absentee	-	-	1021	1	1	1	100.00%	0	0.00%
Paper	-	-	1021	0	0	0	-	0	-
Total	-	-	1021	268	226	223	98.67%	3	1.33%
18-South Price									
Polling	-	-	723	218	190	190	100.00%	0	0.00%
Provisional	-	-	723	4	4	4	100.00%	0	0.00%
Absentee	-	-	723	2	1	1	100.00%	0	0.00%
Paper	-	-	723	11	9	8	88.89%	1	11.11%
Total	-	-	723	235	204	203	99.51%	1	0.49%
19-Wellington North									
Polling	-	-	578	199	163	162	99.39%	1	0.61%
Provisional	-	-	578	0	0	0	-	0	-
Absentee	-	-	578	7	7	7	100.00%	0	0.00%
Paper	-	-	578	0	0	0	-	0	-
Total	-	-	578	206	170	169	99.41%	1	0.59%
20-Sunnyside									
Polling	-	-	281	81	65	65	100.00%	0	0.00%
Provisional	-	-	281	1	0	0	-	0	-
Absentee	-	-	281	1	1	1	100.00%	0	0.00%
Paper	-	-	281	4	3	3	100.00%	0	0.00%
Total	-	-	281	87	69	69	100.00%	0	0.00%
21-West Helper									
Polling	0	0.00%	-	-	-	-	-	-	-
Provisional	0	0.00%	-	-	-	-	-	-	-
Absentee	0	0.00%	-	-	-	-	-	-	-
Paper	0	-	-	-	-	-	-	-	-
Total	0	0.00%	-	-	-	-	-	-	-
22-East County									
Polling	-	-	750	315	246	241	97.97%	5	2.03%
Provisional	-	-	750	14	12	11	91.67%	1	8.33%
Absentee	-	-	750	2	1	1	100.00%	0	0.00%
Paper	-	-	750	0	0	0	-	0	-

Statement of Votes Cast

November 2, 2010

General Election

SOVC For Jurisdiction Wide, All Counters, All Races

Official Results

Date:11/18/10

Time:09:54:51

Page:32 of 99

	STATE HOUSE 67		STATE HOUSE 69					
	Write-In Votes		Reg. Voters	Times Counted	Total Votes	WATKINS (DEM)		Write-In Votes
Total	-	-	750	331	259	253	97.68%	6 2.32%
25-East Carbon North								
Polling	-	-	505	159	129	129	100.00%	0 0.00%
Provisional	-	-	505	0	0	0	-	0 -
Absentee	-	-	505	3	2	2	100.00%	0 0.00%
Paper	-	-	505	5	5	5	100.00%	0 0.00%
Total	-	-	505	167	136	136	100.00%	0 0.00%
26-East Carbon South								
Polling	-	-	513	146	121	118	97.52%	3 2.48%
Provisional	-	-	513	0	0	0	-	0 -
Absentee	-	-	513	2	2	2	100.00%	0 0.00%
Paper	-	-	513	2	2	2	100.00%	0 0.00%
Total	-	-	513	150	125	122	97.60%	3 2.40%
27-Fairgrounds								
Polling	0	0.00%	-	-	-	-	-	- -
Provisional	0	0.00%	-	-	-	-	-	- -
Absentee	0	-	-	-	-	-	-	- -
Paper	0	-	-	-	-	-	-	- -
Total	0	0.00%	-	-	-	-	-	- -
30-Castle Heights North								
Polling	-	-	945	365	289	285	98.62%	4 1.38%
Provisional	-	-	945	5	4	4	100.00%	0 0.00%
Absentee	-	-	945	3	3	3	100.00%	0 0.00%
Paper	-	-	945	0	0	0	-	0 -
Total	-	-	945	373	296	292	98.65%	4 1.35%
31-Central Price								
Polling	-	-	782	225	187	185	98.93%	2 1.07%
Provisional	-	-	782	12	10	10	100.00%	0 0.00%
Absentee	-	-	782	5	2	2	100.00%	0 0.00%
Paper	-	-	782	0	0	0	-	0 -
Total	-	-	782	242	199	197	98.99%	2 1.01%
32-North East Price								
Polling	-	-	943	244	207	202	97.58%	5 2.42%
Provisional	-	-	943	12	10	9	90.00%	1 10.00%
Absentee	-	-	943	4	4	4	100.00%	0 0.00%
Paper	-	-	943	0	0	0	-	0 -
Total	-	-	943	260	221	215	97.29%	6 2.71%
33-North Price								
Polling	-	-	666	264	224	220	98.21%	4 1.79%
Provisional	-	-	666	6	6	5	83.33%	1 16.67%
Absentee	-	-	666	7	7	7	100.00%	0 0.00%
Paper	-	-	666	0	0	0	-	0 -
Total	-	-	666	277	237	232	97.89%	5 2.11%
34-Castle Heights								
Polling	-	-	868	287	233	231	99.14%	2 0.86%
Provisional	-	-	868	8	6	6	100.00%	0 0.00%
Absentee	-	-	868	6	6	5	83.33%	1 16.67%
Paper	-	-	868	0	0	0	-	0 -
Total	-	-	868	301	245	242	98.78%	3 1.22%
36-South County								
Polling	-	-	840	275	214	206	96.26%	8 3.74%
Provisional	-	-	840	4	3	3	100.00%	0 0.00%
Absentee	-	-	840	7	3	3	100.00%	0 0.00%
Paper	-	-	840	0	0	0	-	0 -
Total	-	-	840	286	220	212	96.36%	8 3.64%
37-Spring Glen								
Polling	0	0.00%	-	-	-	-	-	- -
Provisional	0	0.00%	-	-	-	-	-	- -
Absentee	0	0.00%	-	-	-	-	-	- -
Paper	0	-	-	-	-	-	-	- -

Statement of Votes Cast

November 2, 2010

General Election

SOVC For Jurisdiction Wide, All Counters, All Races

Official Results

Date:11/18/10

Time:09:54:51

Page:33 of 99

	STATE HOUSE 67		STATE HOUSE 69						
	Write-In Votes		Reg. Voters	Times Counted	Total Votes	WATKINS (DEM)		Write-In Votes	
Total	0	0.00%	-	-	-	-	-	-	-
38-Carbonville									
Polling	0	0.00%	-	-	-	-	-	-	-
Provisional	0	0.00%	-	-	-	-	-	-	-
Absentee	0	0.00%	-	-	-	-	-	-	-
Paper	0	-	-	-	-	-	-	-	-
Total	0	0.00%	-	-	-	-	-	-	-
39-Westwood									
Polling	0	0.00%	-	-	-	-	-	-	-
Provisional	0	0.00%	-	-	-	-	-	-	-
Absentee	0	0.00%	-	-	-	-	-	-	-
Paper	0	-	-	-	-	-	-	-	-
Total	0	0.00%	-	-	-	-	-	-	-
40-Miller Creek Special									
Polling	-	-	295	101	79	75	94.94%	4	5.06%
Provisional	-	-	295	3	3	3	100.00%	0	0.00%
Absentee	-	-	295	3	3	3	100.00%	0	0.00%
Paper	-	-	295	0	0	0	-	0	-
Total	-	-	295	107	85	81	95.29%	4	4.71%
Total									
Polling	0	0.00%	10723	3426	2804	2755	98.25%	49	1.75%
Provisional	0	0.00%	10723	84	71	67	94.37%	4	5.63%
Absentee	0	0.00%	10723	56	44	43	97.73%	1	2.27%
Paper	0	-	10723	22	19	18	94.74%	1	5.26%
Total	0	0.00%	10723	3588	2938	2883	98.13%	55	1.87%

Statement of Votes Cast
November 2, 2010
General Election
SOVC For Jurisdiction Wide, All Counters, All Races
Official Results

Date:11/18/10
Time:09:54:51
Page:34 of 99

STATE SCHOOL 14									
	Reg. Voters	Times Counted	Total Votes	ALLEN		THAYNE		Write-In Votes	
Jurisdiction Wide									
2-Scofield									
Polling	40	28	19	10	52.63%	9	47.37%	0	0.00%
Provisional	40	0	0	0	-	0	-	0	-
Absentee	40	1	1	0	0.00%	1	100.00%	0	0.00%
Paper	40	0	0	0	-	0	-	0	-
Total	40	29	20	10	50.00%	10	50.00%	0	0.00%
7-East Helper									
Polling	827	226	149	97	65.10%	52	34.90%	0	0.00%
Provisional	827	10	8	6	75.00%	2	25.00%	0	0.00%
Absentee	827	4	3	2	66.67%	1	33.33%	0	0.00%
Paper	827	1	0	0	-	0	-	0	-
Total	827	241	160	105	65.63%	55	34.38%	0	0.00%
15-Wellington South									
Polling	590	215	167	85	50.90%	81	48.50%	1	0.60%
Provisional	590	2	2	1	50.00%	1	50.00%	0	0.00%
Absentee	590	2	2	0	0.00%	2	100.00%	0	0.00%
Paper	590	0	0	0	-	0	-	0	-
Total	590	219	171	86	50.29%	84	49.12%	1	0.58%
16-Indian Hills									
Polling	423	78	61	36	59.02%	24	39.34%	1	1.64%
Provisional	423	0	0	0	-	0	-	0	-
Absentee	423	1	1	1	100.00%	0	0.00%	0	0.00%
Paper	423	0	0	0	-	0	-	0	-
Total	423	79	62	37	59.68%	24	38.71%	1	1.61%
17-East Price									
Polling	1021	254	184	117	63.59%	67	36.41%	0	0.00%
Provisional	1021	13	9	3	33.33%	6	66.67%	0	0.00%
Absentee	1021	1	1	1	100.00%	0	0.00%	0	0.00%
Paper	1021	0	0	0	-	0	-	0	-
Total	1021	268	194	121	62.37%	73	37.63%	0	0.00%
18-South Price									
Polling	723	218	159	117	73.58%	42	26.42%	0	0.00%
Provisional	723	4	4	4	100.00%	0	0.00%	0	0.00%
Absentee	723	2	1	0	0.00%	1	100.00%	0	0.00%
Paper	723	11	9	5	55.56%	4	44.44%	0	0.00%
Total	723	235	173	126	72.83%	47	27.17%	0	0.00%
19-Wellington North									
Polling	578	199	145	85	58.62%	59	40.69%	1	0.69%
Provisional	578	0	0	0	-	0	-	0	-
Absentee	578	7	7	5	71.43%	2	28.57%	0	0.00%
Paper	578	0	0	0	-	0	-	0	-
Total	578	206	152	90	59.21%	61	40.13%	1	0.66%
20-Sunnyside									
Polling	281	81	55	30	54.55%	24	43.64%	1	1.82%
Provisional	281	1	0	0	-	0	-	0	-
Absentee	281	1	1	1	100.00%	0	0.00%	0	0.00%
Paper	281	4	2	2	100.00%	0	0.00%	0	0.00%
Total	281	87	58	33	56.90%	24	41.38%	1	1.72%
21-West Helper									
Polling	891	329	228	158	69.30%	70	30.70%	0	0.00%
Provisional	891	3	3	1	33.33%	2	66.67%	0	0.00%
Absentee	891	6	4	3	75.00%	1	25.00%	0	0.00%
Paper	891	0	0	0	-	0	-	0	-
Total	891	338	235	162	68.94%	73	31.06%	0	0.00%
22-East County									
Polling	750	315	244	124	50.82%	118	48.36%	2	0.82%
Provisional	750	14	8	4	50.00%	4	50.00%	0	0.00%
Absentee	750	2	1	1	100.00%	0	0.00%	0	0.00%
Paper	750	0	0	0	-	0	-	0	-

Statement of Votes Cast
November 2, 2010
General Election
SOVC For Jurisdiction Wide, All Counters, All Races
Official Results

Date:11/18/10
Time:09:54:51
Page:35 of 99

STATE SCHOOL 14										
	Reg. Voters	Times Counted	Total Votes	ALLEN		THAYNE		Write-In Votes		
Total	750	331	253	129	50.99%	122	48.22%	2	0.79%	
25-East Carbon North										
Polling	505	159	105	64	60.95%	41	39.05%	0	0.00%	
Provisional	505	0	0	0	-	0	-	0	-	
Absentee	505	3	3	2	66.67%	1	33.33%	0	0.00%	
Paper	505	5	4	4	100.00%	0	0.00%	0	0.00%	
Total	505	167	112	70	62.50%	42	37.50%	0	0.00%	
26-East Carbon South										
Polling	513	146	97	59	60.82%	38	39.18%	0	0.00%	
Provisional	513	0	0	0	-	0	-	0	-	
Absentee	513	2	2	1	50.00%	1	50.00%	0	0.00%	
Paper	513	2	1	1	100.00%	0	0.00%	0	0.00%	
Total	513	150	100	61	61.00%	39	39.00%	0	0.00%	
27-Fairgrounds										
Polling	270	120	88	55	62.50%	33	37.50%	0	0.00%	
Provisional	270	5	5	3	60.00%	2	40.00%	0	0.00%	
Absentee	270	0	0	0	-	0	-	0	-	
Paper	270	0	0	0	-	0	-	0	-	
Total	270	125	93	58	62.37%	35	37.63%	0	0.00%	
30-Castle Heights North										
Polling	945	365	268	203	75.75%	64	23.88%	1	0.37%	
Provisional	945	5	3	3	100.00%	0	0.00%	0	0.00%	
Absentee	945	3	2	2	100.00%	0	0.00%	0	0.00%	
Paper	945	0	0	0	-	0	-	0	-	
Total	945	373	273	208	76.19%	64	23.44%	1	0.37%	
31-Central Price										
Polling	782	225	159	109	68.55%	49	30.82%	1	0.63%	
Provisional	782	12	8	7	87.50%	1	12.50%	0	0.00%	
Absentee	782	5	2	1	50.00%	1	50.00%	0	0.00%	
Paper	782	0	0	0	-	0	-	0	-	
Total	782	242	169	117	69.23%	51	30.18%	1	0.59%	
32-North East Price										
Polling	943	244	182	129	70.88%	53	29.12%	0	0.00%	
Provisional	943	12	10	7	70.00%	2	20.00%	1	10.00%	
Absentee	943	4	3	3	100.00%	0	0.00%	0	0.00%	
Paper	943	0	0	0	-	0	-	0	-	
Total	943	260	195	139	71.28%	55	28.21%	1	0.51%	
33-North Price										
Polling	666	264	190	130	68.42%	57	30.00%	3	1.58%	
Provisional	666	6	5	2	40.00%	3	60.00%	0	0.00%	
Absentee	666	7	6	6	100.00%	0	0.00%	0	0.00%	
Paper	666	0	0	0	-	0	-	0	-	
Total	666	277	201	138	68.66%	60	29.85%	3	1.49%	
34-Castle Heights										
Polling	868	287	212	133	62.74%	78	36.79%	1	0.47%	
Provisional	868	8	4	3	75.00%	1	25.00%	0	0.00%	
Absentee	868	6	6	3	50.00%	3	50.00%	0	0.00%	
Paper	868	0	0	0	-	0	-	0	-	
Total	868	301	222	139	62.61%	82	36.94%	1	0.45%	
36-South County										
Polling	840	275	192	127	66.15%	65	33.85%	0	0.00%	
Provisional	840	4	3	3	100.00%	0	0.00%	0	0.00%	
Absentee	840	7	3	3	100.00%	0	0.00%	0	0.00%	
Paper	840	0	0	0	-	0	-	0	-	
Total	840	286	198	133	67.17%	65	32.83%	0	0.00%	
37-Spring Glen										
Polling	1019	422	325	225	69.23%	100	30.77%	0	0.00%	
Provisional	1019	8	5	2	40.00%	3	60.00%	0	0.00%	
Absentee	1019	8	4	2	50.00%	2	50.00%	0	0.00%	
Paper	1019	0	0	0	-	0	-	0	-	

Statement of Votes Cast
November 2, 2010
General Election
SOVC For Jurisdiction Wide, All Counters, All Races
Official Results

Date:11/18/10
Time:09:54:51
Page:36 of 99

STATE SCHOOL 14									
	Reg. Voters	Times Counted	Total Votes	ALLEN		THAYNE		Write-In Votes	
Total	1019	438	334	229	68.56%	105	31.44%	0	0.00%
38-Carbonville									
Polling	1038	334	261	174	66.67%	84	32.18%	3	1.15%
Provisional	1038	11	8	4	50.00%	4	50.00%	0	0.00%
Absentee	1038	4	4	1	25.00%	2	50.00%	1	25.00%
Paper	1038	0	0	0	-	0	-	0	-
Total	1038	349	273	179	65.57%	90	32.97%	4	1.47%
39-Westwood									
Polling	753	320	242	150	61.98%	92	38.02%	0	0.00%
Provisional	753	8	8	6	75.00%	2	25.00%	0	0.00%
Absentee	753	13	11	6	54.55%	5	45.45%	0	0.00%
Paper	753	0	0	0	-	0	-	0	-
Total	753	341	261	162	62.07%	99	37.93%	0	0.00%
40-Miller Creek Special									
Polling	295	101	70	34	48.57%	35	50.00%	1	1.43%
Provisional	295	3	2	1	50.00%	1	50.00%	0	0.00%
Absentee	295	3	3	3	100.00%	0	0.00%	0	0.00%
Paper	295	0	0	0	-	0	-	0	-
Total	295	107	75	38	50.67%	36	48.00%	1	1.33%
Total									
Polling	15561	5205	3802	2451	64.47%	1335	35.11%	16	0.42%
Provisional	15561	129	95	60	63.16%	34	35.79%	1	1.05%
Absentee	15561	92	71	47	66.20%	23	32.39%	1	1.41%
Paper	15561	23	16	12	75.00%	4	25.00%	0	0.00%
Total	15561	5449	3984	2570	64.51%	1396	35.04%	18	0.45%

Statement of Votes Cast
November 2, 2010
General Election
SOVC For Jurisdiction Wide, All Counters, All Races
Official Results

Date:11/18/10
Time:09:54:51
Page:37 of 99

	COMMISSION/SURVEYOR							
	Reg. Voters	Times Counted	Total Votes	BLACKBURN (REP)		JONES (DEM)		Write-In Votes
Jurisdiction Wide								
2-Scofield								
Polling	40	28	27	12	44.44%	15	55.56%	0 0.00%
Provisional	40	0	0	0	-	0	-	0 -
Absentee	40	1	1	1	100.00%	0	0.00%	0 0.00%
Paper	40	0	0	0	-	0	-	0 -
Total	40	29	28	13	46.43%	15	53.57%	0 0.00%
7-East Helper								
Polling	827	226	218	68	31.19%	150	68.81%	0 0.00%
Provisional	827	10	10	8	80.00%	2	20.00%	0 0.00%
Absentee	827	4	4	1	25.00%	3	75.00%	0 0.00%
Paper	827	1	1	0	0.00%	1	100.00%	0 0.00%
Total	827	241	233	77	33.05%	156	66.95%	0 0.00%
15-Wellington South								
Polling	590	215	203	93	45.81%	110	54.19%	0 0.00%
Provisional	590	2	2	1	50.00%	1	50.00%	0 0.00%
Absentee	590	2	2	2	100.00%	0	0.00%	0 0.00%
Paper	590	0	0	0	-	0	-	0 -
Total	590	219	207	96	46.38%	111	53.62%	0 0.00%
16-Indian Hills								
Polling	423	78	73	31	42.47%	42	57.53%	0 0.00%
Provisional	423	0	0	0	-	0	-	0 -
Absentee	423	1	1	0	0.00%	1	100.00%	0 0.00%
Paper	423	0	0	0	-	0	-	0 -
Total	423	79	74	31	41.89%	43	58.11%	0 0.00%
17-East Price								
Polling	1021	254	248	87	35.08%	161	64.92%	0 0.00%
Provisional	1021	13	13	7	53.85%	6	46.15%	0 0.00%
Absentee	1021	1	1	1	100.00%	0	0.00%	0 0.00%
Paper	1021	0	0	0	-	0	-	0 -
Total	1021	268	262	95	36.26%	167	63.74%	0 0.00%
18-South Price								
Polling	723	218	210	88	41.90%	121	57.62%	1 0.48%
Provisional	723	4	4	3	75.00%	1	25.00%	0 0.00%
Absentee	723	2	1	0	0.00%	1	100.00%	0 0.00%
Paper	723	11	10	5	50.00%	5	50.00%	0 0.00%
Total	723	235	225	96	42.67%	128	56.89%	1 0.44%
19-Wellington North								
Polling	578	199	193	86	44.56%	107	55.44%	0 0.00%
Provisional	578	0	0	0	-	0	-	0 -
Absentee	578	7	7	7	100.00%	0	0.00%	0 0.00%
Paper	578	0	0	0	-	0	-	0 -
Total	578	206	200	93	46.50%	107	53.50%	0 0.00%
20-Sunnyside								
Polling	281	81	78	30	38.46%	47	60.26%	1 1.28%
Provisional	281	1	1	1	100.00%	0	0.00%	0 0.00%
Absentee	281	1	1	0	0.00%	1	100.00%	0 0.00%
Paper	281	4	4	2	50.00%	2	50.00%	0 0.00%
Total	281	87	84	33	39.29%	50	59.52%	1 1.19%
21-West Helper								
Polling	891	329	320	92	28.75%	228	71.25%	0 0.00%
Provisional	891	3	3	1	33.33%	2	66.67%	0 0.00%
Absentee	891	6	6	1	16.67%	5	83.33%	0 0.00%
Paper	891	0	0	0	-	0	-	0 -
Total	891	338	329	94	28.57%	235	71.43%	0 0.00%
22-East County								
Polling	750	315	302	167	55.30%	133	44.04%	2 0.66%
Provisional	750	14	14	11	78.57%	3	21.43%	0 0.00%
Absentee	750	2	2	1	50.00%	1	50.00%	0 0.00%
Paper	750	0	0	0	-	0	-	0 -

Statement of Votes Cast
November 2, 2010
General Election
SOVC For Jurisdiction Wide, All Counters, All Races
Official Results

Date:11/18/10
Time:09:54:51
Page:38 of 99

	COMMISSION/SURVEYOR							
	Reg. Voters	Times Counted	Total Votes	BLACKBURN (REP)		JONES (DEM)		Write-In Votes
Total	750	331	318	179	56.29%	137	43.08%	2 0.63%
25-East Carbon North								
Polling	505	159	153	54	35.29%	99	64.71%	0 0.00%
Provisional	505	0	0	0	-	0	-	0 -
Absentee	505	3	3	0	0.00%	3	100.00%	0 0.00%
Paper	505	5	5	0	0.00%	5	100.00%	0 0.00%
Total	505	167	161	54	33.54%	107	66.46%	0 0.00%
26-East Carbon South								
Polling	513	146	138	38	27.54%	100	72.46%	0 0.00%
Provisional	513	0	0	0	-	0	-	0 -
Absentee	513	2	2	2	100.00%	0	0.00%	0 0.00%
Paper	513	2	2	1	50.00%	1	50.00%	0 0.00%
Total	513	150	142	41	28.87%	101	71.13%	0 0.00%
27-Fairgrounds								
Polling	270	120	114	58	50.88%	56	49.12%	0 0.00%
Provisional	270	5	5	3	60.00%	2	40.00%	0 0.00%
Absentee	270	0	0	0	-	0	-	0 -
Paper	270	0	0	0	-	0	-	0 -
Total	270	125	119	61	51.26%	58	48.74%	0 0.00%
30-Castle Heights North								
Polling	945	365	349	181	51.86%	168	48.14%	0 0.00%
Provisional	945	5	5	1	20.00%	4	80.00%	0 0.00%
Absentee	945	3	3	0	0.00%	3	100.00%	0 0.00%
Paper	945	0	0	0	-	0	-	0 -
Total	945	373	357	182	50.98%	175	49.02%	0 0.00%
31-Central Price								
Polling	782	225	216	78	36.11%	137	63.43%	1 0.46%
Provisional	782	12	12	7	58.33%	5	41.67%	0 0.00%
Absentee	782	5	5	3	60.00%	2	40.00%	0 0.00%
Paper	782	0	0	0	-	0	-	0 -
Total	782	242	233	88	37.77%	144	61.80%	1 0.43%
32-North East Price								
Polling	943	244	231	91	39.39%	139	60.17%	1 0.43%
Provisional	943	12	11	5	45.45%	6	54.55%	0 0.00%
Absentee	943	4	4	2	50.00%	2	50.00%	0 0.00%
Paper	943	0	0	0	-	0	-	0 -
Total	943	260	246	98	39.84%	147	59.76%	1 0.41%
33-North Price								
Polling	666	264	254	107	42.13%	146	57.48%	1 0.39%
Provisional	666	6	6	3	50.00%	3	50.00%	0 0.00%
Absentee	666	7	7	5	71.43%	2	28.57%	0 0.00%
Paper	666	0	0	0	-	0	-	0 -
Total	666	277	267	115	43.07%	151	56.55%	1 0.37%
34-Castle Heights								
Polling	868	287	278	145	52.16%	132	47.48%	1 0.36%
Provisional	868	8	8	4	50.00%	4	50.00%	0 0.00%
Absentee	868	6	6	4	66.67%	2	33.33%	0 0.00%
Paper	868	0	0	0	-	0	-	0 -
Total	868	301	292	153	52.40%	138	47.26%	1 0.34%
36-South County								
Polling	840	275	261	136	52.11%	125	47.89%	0 0.00%
Provisional	840	4	4	3	75.00%	1	25.00%	0 0.00%
Absentee	840	7	6	2	33.33%	4	66.67%	0 0.00%
Paper	840	0	0	0	-	0	-	0 -
Total	840	286	271	141	52.03%	130	47.97%	0 0.00%
37-Spring Glen								
Polling	1019	422	404	149	36.88%	254	62.87%	1 0.25%
Provisional	1019	8	8	4	50.00%	4	50.00%	0 0.00%
Absentee	1019	8	7	2	28.57%	5	71.43%	0 0.00%
Paper	1019	0	0	0	-	0	-	0 -

Statement of Votes Cast
November 2, 2010
General Election
SOVC For Jurisdiction Wide, All Counters, All Races
Official Results

Date:11/18/10
Time:09:54:51
Page:39 of 99

	COMMISSION/SURVEYOR									
	Reg. Voters	Times Counted	Total Votes	BLACKBURN (REP)		JONES (DEM)		Write-In Votes		
Total	1019	438	419	155	36.99%	263	62.77%	1	0.24%	
38-Carbonville										
Polling	1038	334	326	148	45.40%	177	54.29%	1	0.31%	
Provisional	1038	11	11	8	72.73%	3	27.27%	0	0.00%	
Absentee	1038	4	4	3	75.00%	1	25.00%	0	0.00%	
Paper	1038	0	0	0	-	0	-	0	-	
Total	1038	349	341	159	46.63%	181	53.08%	1	0.29%	
39-Westwood										
Polling	753	320	314	174	55.41%	140	44.59%	0	0.00%	
Provisional	753	8	8	6	75.00%	2	25.00%	0	0.00%	
Absentee	753	13	13	4	30.77%	9	69.23%	0	0.00%	
Paper	753	0	0	0	-	0	-	0	-	
Total	753	341	335	184	54.93%	151	45.07%	0	0.00%	
40-Miller Creek Special										
Polling	295	101	96	59	61.46%	37	38.54%	0	0.00%	
Provisional	295	3	3	3	100.00%	0	0.00%	0	0.00%	
Absentee	295	3	3	2	66.67%	1	33.33%	0	0.00%	
Paper	295	0	0	0	-	0	-	0	-	
Total	295	107	102	64	62.75%	38	37.25%	0	0.00%	
Total										
Polling	15561	5205	5006	2172	43.39%	2824	56.41%	10	0.20%	
Provisional	15561	129	128	79	61.72%	49	38.28%	0	0.00%	
Absentee	15561	92	89	43	48.31%	46	51.69%	0	0.00%	
Paper	15561	23	22	8	36.36%	14	63.64%	0	0.00%	
Total	15561	5449	5245	2302	43.89%	2933	55.92%	10	0.19%	

Statement of Votes Cast
November 2, 2010
General Election
SOVC For Jurisdiction Wide, All Counters, All Races
Official Results

Date:11/18/10
Time:09:54:52
Page:40 of 99

	COMMISSIONER							
	Reg. Voters	Times Counted	Total Votes	PALACIOS (DEM)		POTTER (REP)		Write-In Votes
Jurisdiction Wide								
2-Scofield								
Polling	40	28	27	14	51.85%	13	48.15%	0 0.00%
Provisional	40	0	0	0	-	0	-	0 -
Absentee	40	1	1	0	0.00%	1	100.00%	0 0.00%
Paper	40	0	0	0	-	0	-	0 -
Total	40	29	28	14	50.00%	14	50.00%	0 0.00%
7-East Helper								
Polling	827	226	219	173	79.00%	46	21.00%	0 0.00%
Provisional	827	10	10	3	30.00%	7	70.00%	0 0.00%
Absentee	827	4	4	3	75.00%	1	25.00%	0 0.00%
Paper	827	1	1	1	100.00%	0	0.00%	0 0.00%
Total	827	241	234	180	76.92%	54	23.08%	0 0.00%
15-Wellington South								
Polling	590	215	208	97	46.63%	111	53.37%	0 0.00%
Provisional	590	2	2	2	100.00%	0	0.00%	0 0.00%
Absentee	590	2	2	0	0.00%	2	100.00%	0 0.00%
Paper	590	0	0	0	-	0	-	0 -
Total	590	219	212	99	46.70%	113	53.30%	0 0.00%
16-Indian Hills								
Polling	423	78	74	33	44.59%	41	55.41%	0 0.00%
Provisional	423	0	0	0	-	0	-	0 -
Absentee	423	1	1	1	100.00%	0	0.00%	0 0.00%
Paper	423	0	0	0	-	0	-	0 -
Total	423	79	75	34	45.33%	41	54.67%	0 0.00%
17-East Price								
Polling	1021	254	249	119	47.79%	129	51.81%	1 0.40%
Provisional	1021	13	13	7	53.85%	6	46.15%	0 0.00%
Absentee	1021	1	1	1	100.00%	0	0.00%	0 0.00%
Paper	1021	0	0	0	-	0	-	0 -
Total	1021	268	263	127	48.29%	135	51.33%	1 0.38%
18-South Price								
Polling	723	218	212	113	53.30%	98	46.23%	1 0.47%
Provisional	723	4	4	0	0.00%	4	100.00%	0 0.00%
Absentee	723	2	1	0	0.00%	1	100.00%	0 0.00%
Paper	723	11	11	3	27.27%	8	72.73%	0 0.00%
Total	723	235	228	116	50.88%	111	48.68%	1 0.44%
19-Wellington North								
Polling	578	199	190	93	48.95%	97	51.05%	0 0.00%
Provisional	578	0	0	0	-	0	-	0 -
Absentee	578	7	7	1	14.29%	6	85.71%	0 0.00%
Paper	578	0	0	0	-	0	-	0 -
Total	578	206	197	94	47.72%	103	52.28%	0 0.00%
20-Sunnyside								
Polling	281	81	77	51	66.23%	26	33.77%	0 0.00%
Provisional	281	1	1	0	0.00%	1	100.00%	0 0.00%
Absentee	281	1	1	1	100.00%	0	0.00%	0 0.00%
Paper	281	4	4	2	50.00%	2	50.00%	0 0.00%
Total	281	87	83	54	65.06%	29	34.94%	0 0.00%
21-West Helper								
Polling	891	329	321	249	77.57%	72	22.43%	0 0.00%
Provisional	891	3	3	1	33.33%	2	66.67%	0 0.00%
Absentee	891	6	6	4	66.67%	2	33.33%	0 0.00%
Paper	891	0	0	0	-	0	-	0 -
Total	891	338	330	254	76.97%	76	23.03%	0 0.00%
22-East County								
Polling	750	315	307	111	36.16%	195	63.52%	1 0.33%
Provisional	750	14	14	4	28.57%	10	71.43%	0 0.00%
Absentee	750	2	1	1	100.00%	0	0.00%	0 0.00%
Paper	750	0	0	0	-	0	-	0 -

Statement of Votes Cast
November 2, 2010
General Election
SOVC For Jurisdiction Wide, All Counters, All Races
Official Results

Date:11/18/10
Time:09:54:52
Page:41 of 99

	COMMISSIONER									
	Reg. Voters	Times Counted	Total Votes	PALACIOS (DEM)		POTTER (REP)		Write-In Votes		
Total	750	331	322	116	36.02%	205	63.66%	1	0.31%	
25-East Carbon North										
Polling	505	159	153	96	62.75%	57	37.25%	0	0.00%	
Provisional	505	0	0	0	-	0	-	0	-	
Absentee	505	3	3	2	66.67%	1	33.33%	0	0.00%	
Paper	505	5	5	5	100.00%	0	0.00%	0	0.00%	
Total	505	167	161	103	63.98%	58	36.02%	0	0.00%	
26-East Carbon South										
Polling	513	146	139	96	69.06%	42	30.22%	1	0.72%	
Provisional	513	0	0	0	-	0	-	0	-	
Absentee	513	2	2	0	0.00%	2	100.00%	0	0.00%	
Paper	513	2	2	1	50.00%	1	50.00%	0	0.00%	
Total	513	150	143	97	67.83%	45	31.47%	1	0.70%	
27-Fairgrounds										
Polling	270	120	117	56	47.86%	61	52.14%	0	0.00%	
Provisional	270	5	5	2	40.00%	3	60.00%	0	0.00%	
Absentee	270	0	0	0	-	0	-	0	-	
Paper	270	0	0	0	-	0	-	0	-	
Total	270	125	122	58	47.54%	64	52.46%	0	0.00%	
30-Castle Heights North										
Polling	945	365	361	116	32.13%	245	67.87%	0	0.00%	
Provisional	945	5	5	2	40.00%	3	60.00%	0	0.00%	
Absentee	945	3	3	3	100.00%	0	0.00%	0	0.00%	
Paper	945	0	0	0	-	0	-	0	-	
Total	945	373	369	121	32.79%	248	67.21%	0	0.00%	
31-Central Price										
Polling	782	225	222	119	53.60%	103	46.40%	0	0.00%	
Provisional	782	12	12	7	58.33%	5	41.67%	0	0.00%	
Absentee	782	5	4	1	25.00%	3	75.00%	0	0.00%	
Paper	782	0	0	0	-	0	-	0	-	
Total	782	242	238	127	53.36%	111	46.64%	0	0.00%	
32-North East Price										
Polling	943	244	234	92	39.32%	142	60.68%	0	0.00%	
Provisional	943	12	11	3	27.27%	8	72.73%	0	0.00%	
Absentee	943	4	4	2	50.00%	2	50.00%	0	0.00%	
Paper	943	0	0	0	-	0	-	0	-	
Total	943	260	249	97	38.96%	152	61.04%	0	0.00%	
33-North Price										
Polling	666	264	260	124	47.69%	136	52.31%	0	0.00%	
Provisional	666	6	6	4	66.67%	2	33.33%	0	0.00%	
Absentee	666	7	7	3	42.86%	4	57.14%	0	0.00%	
Paper	666	0	0	0	-	0	-	0	-	
Total	666	277	273	131	47.99%	142	52.01%	0	0.00%	
34-Castle Heights										
Polling	868	287	283	78	27.56%	205	72.44%	0	0.00%	
Provisional	868	8	8	1	12.50%	7	87.50%	0	0.00%	
Absentee	868	6	6	1	16.67%	5	83.33%	0	0.00%	
Paper	868	0	0	0	-	0	-	0	-	
Total	868	301	297	80	26.94%	217	73.06%	0	0.00%	
36-South County										
Polling	840	275	265	128	48.30%	136	51.32%	1	0.38%	
Provisional	840	4	4	1	25.00%	3	75.00%	0	0.00%	
Absentee	840	7	5	2	40.00%	3	60.00%	0	0.00%	
Paper	840	0	0	0	-	0	-	0	-	
Total	840	286	274	131	47.81%	142	51.82%	1	0.36%	
37-Spring Glen										
Polling	1019	422	409	252	61.61%	157	38.39%	0	0.00%	
Provisional	1019	8	7	1	14.29%	6	85.71%	0	0.00%	
Absentee	1019	8	6	3	50.00%	3	50.00%	0	0.00%	
Paper	1019	0	0	0	-	0	-	0	-	

Statement of Votes Cast
November 2, 2010
General Election
SOVC For Jurisdiction Wide, All Counters, All Races
Official Results

Date:11/18/10
Time:09:54:52
Page:42 of 99

	COMMISSIONER							
	Reg. Voters	Times Counted	Total Votes	PALACIOS (DEM)		POTTER (REP)		Write-In Votes
Total	1019	438	422	256	60.66%	166	39.34%	0 0.00%
38-Carbonville								
Polling	1038	334	329	179	54.41%	149	45.29%	1 0.30%
Provisional	1038	11	11	6	54.55%	5	45.45%	0 0.00%
Absentee	1038	4	4	1	25.00%	3	75.00%	0 0.00%
Paper	1038	0	0	0	-	0	-	0 -
Total	1038	349	344	186	54.07%	157	45.64%	1 0.29%
39-Westwood								
Polling	753	320	314	107	34.08%	207	65.92%	0 0.00%
Provisional	753	8	8	1	12.50%	7	87.50%	0 0.00%
Absentee	753	13	13	8	61.54%	5	38.46%	0 0.00%
Paper	753	0	0	0	-	0	-	0 -
Total	753	341	335	116	34.63%	219	65.37%	0 0.00%
40-Miller Creek Special								
Polling	295	101	97	38	39.18%	59	60.82%	0 0.00%
Provisional	295	3	3	1	33.33%	2	66.67%	0 0.00%
Absentee	295	3	3	1	33.33%	2	66.67%	0 0.00%
Paper	295	0	0	0	-	0	-	0 -
Total	295	107	103	40	38.83%	63	61.17%	0 0.00%
Total								
Polling	15561	5205	5067	2534	50.01%	2527	49.87%	6 0.12%
Provisional	15561	129	127	46	36.22%	81	63.78%	0 0.00%
Absentee	15561	92	85	39	45.88%	46	54.12%	0 0.00%
Paper	15561	23	23	12	52.17%	11	47.83%	0 0.00%
Total	15561	5449	5302	2631	49.62%	2665	50.26%	6 0.11%

Statement of Votes Cast
November 2, 2010
General Election
SOVC For Jurisdiction Wide, All Counters, All Races
Official Results

Date:11/18/10
Time:09:54:52
Page:43 of 99

	ASSESSOR					
	Reg. Voters	Times Counted	Total Votes	MEDLEY (DEM)	Write-In Votes	
Jurisdiction Wide						
2-Scofield						
Polling	40	28	19	17 89.47%	2 10.53%	
Provisional	40	0	0	0 -	0 -	
Absentee	40	1	1	1 100.00%	0 0.00%	
Paper	40	0	0	0 -	0 -	
Total	40	29	20	18 90.00%	2 10.00%	
7-East Helper						
Polling	827	226	197	195 98.98%	2 1.02%	
Provisional	827	10	8	8 100.00%	0 0.00%	
Absentee	827	4	3	3 100.00%	0 0.00%	
Paper	827	1	0	0 -	0 -	
Total	827	241	208	206 99.04%	2 0.96%	
15-Wellington South						
Polling	590	215	185	184 99.46%	1 0.54%	
Provisional	590	2	2	2 100.00%	0 0.00%	
Absentee	590	2	0	0 -	0 -	
Paper	590	0	0	0 -	0 -	
Total	590	219	187	186 99.47%	1 0.53%	
16-Indian Hills						
Polling	423	78	67	65 97.01%	2 2.99%	
Provisional	423	0	0	0 -	0 -	
Absentee	423	1	1	1 100.00%	0 0.00%	
Paper	423	0	0	0 -	0 -	
Total	423	79	68	66 97.06%	2 2.94%	
17-East Price						
Polling	1021	254	220	218 99.09%	2 0.91%	
Provisional	1021	13	11	11 100.00%	0 0.00%	
Absentee	1021	1	1	1 100.00%	0 0.00%	
Paper	1021	0	0	0 -	0 -	
Total	1021	268	232	230 99.14%	2 0.86%	
18-South Price						
Polling	723	218	190	189 99.47%	1 0.53%	
Provisional	723	4	4	4 100.00%	0 0.00%	
Absentee	723	2	2	2 100.00%	0 0.00%	
Paper	723	11	9	9 100.00%	0 0.00%	
Total	723	235	205	204 99.51%	1 0.49%	
19-Wellington North						
Polling	578	199	160	159 99.38%	1 0.63%	
Provisional	578	0	0	0 -	0 -	
Absentee	578	7	6	6 100.00%	0 0.00%	
Paper	578	0	0	0 -	0 -	
Total	578	206	166	165 99.40%	1 0.60%	
20-Sunnyside						
Polling	281	81	65	65 100.00%	0 0.00%	
Provisional	281	1	0	0 -	0 -	
Absentee	281	1	1	1 100.00%	0 0.00%	
Paper	281	4	3	3 100.00%	0 0.00%	
Total	281	87	69	69 100.00%	0 0.00%	
21-West Helper						
Polling	891	329	292	291 99.66%	1 0.34%	
Provisional	891	3	2	2 100.00%	0 0.00%	
Absentee	891	6	6	6 100.00%	0 0.00%	
Paper	891	0	0	0 -	0 -	
Total	891	338	300	299 99.67%	1 0.33%	
22-East County						
Polling	750	315	253	250 98.81%	3 1.19%	
Provisional	750	14	10	9 90.00%	1 10.00%	
Absentee	750	2	2	2 100.00%	0 0.00%	
Paper	750	0	0	0 -	0 -	

Statement of Votes Cast
November 2, 2010
General Election
SOVC For Jurisdiction Wide, All Counters, All Races
Official Results

Date:11/18/10
Time:09:54:52
Page:44 of 99

	ASSESSOR						
	Reg. Voters	Times Counted	Total Votes	MEDLEY (DEM)		Write-In Votes	
Total	750	331	265	261	98.49%	4	1.51%
25-East Carbon North							
Polling	505	159	134	131	97.76%	3	2.24%
Provisional	505	0	0	0	-	0	-
Absentee	505	3	2	1	50.00%	1	50.00%
Paper	505	5	5	5	100.00%	0	0.00%
Total	505	167	141	137	97.16%	4	2.84%
26-East Carbon South							
Polling	513	146	116	115	99.14%	1	0.86%
Provisional	513	0	0	0	-	0	-
Absentee	513	2	2	2	100.00%	0	0.00%
Paper	513	2	1	1	100.00%	0	0.00%
Total	513	150	119	118	99.16%	1	0.84%
27-Fairgrounds							
Polling	270	120	93	91	97.85%	2	2.15%
Provisional	270	5	4	4	100.00%	0	0.00%
Absentee	270	0	0	0	-	0	-
Paper	270	0	0	0	-	0	-
Total	270	125	97	95	97.94%	2	2.06%
30-Castle Heights North							
Polling	945	365	292	292	100.00%	0	0.00%
Provisional	945	5	3	3	100.00%	0	0.00%
Absentee	945	3	3	3	100.00%	0	0.00%
Paper	945	0	0	0	-	0	-
Total	945	373	298	298	100.00%	0	0.00%
31-Central Price							
Polling	782	225	192	191	99.48%	1	0.52%
Provisional	782	12	9	9	100.00%	0	0.00%
Absentee	782	5	1	1	100.00%	0	0.00%
Paper	782	0	0	0	-	0	-
Total	782	242	202	201	99.50%	1	0.50%
32-North East Price							
Polling	943	244	213	212	99.53%	1	0.47%
Provisional	943	12	9	8	88.89%	1	11.11%
Absentee	943	4	4	4	100.00%	0	0.00%
Paper	943	0	0	0	-	0	-
Total	943	260	226	224	99.12%	2	0.88%
33-North Price							
Polling	666	264	222	220	99.10%	2	0.90%
Provisional	666	6	6	6	100.00%	0	0.00%
Absentee	666	7	6	6	100.00%	0	0.00%
Paper	666	0	0	0	-	0	-
Total	666	277	234	232	99.15%	2	0.85%
34-Castle Heights							
Polling	868	287	234	233	99.57%	1	0.43%
Provisional	868	8	6	6	100.00%	0	0.00%
Absentee	868	6	6	6	100.00%	0	0.00%
Paper	868	0	0	0	-	0	-
Total	868	301	246	245	99.59%	1	0.41%
36-South County							
Polling	840	275	217	215	99.08%	2	0.92%
Provisional	840	4	3	3	100.00%	0	0.00%
Absentee	840	7	4	2	50.00%	2	50.00%
Paper	840	0	0	0	-	0	-
Total	840	286	224	220	98.21%	4	1.79%
37-Spring Glen							
Polling	1019	422	368	364	98.91%	4	1.09%
Provisional	1019	8	5	5	100.00%	0	0.00%
Absentee	1019	8	5	5	100.00%	0	0.00%
Paper	1019	0	0	0	-	0	-

Statement of Votes Cast
November 2, 2010
General Election
SOVC For Jurisdiction Wide, All Counters, All Races
Official Results

Date:11/18/10
Time:09:54:52
Page:45 of 99

	ASSESSOR						
	Reg. Voters	Times Counted	Total Votes	MEDLEY (DEM)		Write-In Votes	
Total	1019	438	378	374	98.94%	4	1.06%
38-Carbonville							
Polling	1038	334	278	276	99.28%	2	0.72%
Provisional	1038	11	9	9	100.00%	0	0.00%
Absentee	1038	4	3	3	100.00%	0	0.00%
Paper	1038	0	0	0	-	0	-
Total	1038	349	290	288	99.31%	2	0.69%
39-Westwood							
Polling	753	320	266	266	100.00%	0	0.00%
Provisional	753	8	7	7	100.00%	0	0.00%
Absentee	753	13	11	11	100.00%	0	0.00%
Paper	753	0	0	0	-	0	-
Total	753	341	284	284	100.00%	0	0.00%
40-Miller Creek Special							
Polling	295	101	74	73	98.65%	1	1.35%
Provisional	295	3	2	2	100.00%	0	0.00%
Absentee	295	3	3	3	100.00%	0	0.00%
Paper	295	0	0	0	-	0	-
Total	295	107	79	78	98.73%	1	1.27%
Total							
Polling	15561	5205	4347	4312	99.19%	35	0.81%
Provisional	15561	129	100	98	98.00%	2	2.00%
Absentee	15561	92	73	70	95.89%	3	4.11%
Paper	15561	23	18	18	100.00%	0	0.00%
Total	15561	5449	4538	4498	99.12%	40	0.88%

Statement of Votes Cast
November 2, 2010
General Election
SOVC For Jurisdiction Wide, All Counters, All Races
Official Results

Date:11/18/10
Time:09:54:52
Page:46 of 99

	ATTORNEY					
	Reg. Voters	Times Counted	Total Votes	STRATE (DEM)	Write-In Votes	
Jurisdiction Wide						
2-Scofield						
Polling	40	28	21	18 85.71%	3 14.29%	
Provisional	40	0	0	0 -	0 -	
Absentee	40	1	1	1 100.00%	0 0.00%	
Paper	40	0	0	0 -	0 -	
Total	40	29	22	19 86.36%	3 13.64%	
7-East Helper						
Polling	827	226	202	194 96.04%	8 3.96%	
Provisional	827	10	8	8 100.00%	0 0.00%	
Absentee	827	4	3	3 100.00%	0 0.00%	
Paper	827	1	0	0 -	0 -	
Total	827	241	213	205 96.24%	8 3.76%	
15-Wellington South						
Polling	590	215	180	177 98.33%	3 1.67%	
Provisional	590	2	1	1 100.00%	0 0.00%	
Absentee	590	2	0	0 -	0 -	
Paper	590	0	0	0 -	0 -	
Total	590	219	181	178 98.34%	3 1.66%	
16-Indian Hills						
Polling	423	78	66	64 96.97%	2 3.03%	
Provisional	423	0	0	0 -	0 -	
Absentee	423	1	1	1 100.00%	0 0.00%	
Paper	423	0	0	0 -	0 -	
Total	423	79	67	65 97.01%	2 2.99%	
17-East Price						
Polling	1021	254	222	222 100.00%	0 0.00%	
Provisional	1021	13	10	10 100.00%	0 0.00%	
Absentee	1021	1	1	1 100.00%	0 0.00%	
Paper	1021	0	0	0 -	0 -	
Total	1021	268	233	233 100.00%	0 0.00%	
18-South Price						
Polling	723	218	194	193 99.48%	1 0.52%	
Provisional	723	4	4	4 100.00%	0 0.00%	
Absentee	723	2	2	2 100.00%	0 0.00%	
Paper	723	11	9	8 88.89%	1 11.11%	
Total	723	235	209	207 99.04%	2 0.96%	
19-Wellington North						
Polling	578	199	161	161 100.00%	0 0.00%	
Provisional	578	0	0	0 -	0 -	
Absentee	578	7	6	6 100.00%	0 0.00%	
Paper	578	0	0	0 -	0 -	
Total	578	206	167	167 100.00%	0 0.00%	
20-Sunnyside						
Polling	281	81	66	66 100.00%	0 0.00%	
Provisional	281	1	0	0 -	0 -	
Absentee	281	1	1	1 100.00%	0 0.00%	
Paper	281	4	2	2 100.00%	0 0.00%	
Total	281	87	69	69 100.00%	0 0.00%	
21-West Helper						
Polling	891	329	292	290 99.32%	2 0.68%	
Provisional	891	3	2	2 100.00%	0 0.00%	
Absentee	891	6	6	6 100.00%	0 0.00%	
Paper	891	0	0	0 -	0 -	
Total	891	338	300	298 99.33%	2 0.67%	
22-East County						
Polling	750	315	252	249 98.81%	3 1.19%	
Provisional	750	14	10	9 90.00%	1 10.00%	
Absentee	750	2	2	2 100.00%	0 0.00%	
Paper	750	0	0	0 -	0 -	

Statement of Votes Cast
November 2, 2010
General Election
SOVC For Jurisdiction Wide, All Counters, All Races
Official Results

Date:11/18/10
Time:09:54:52
Page:47 of 99

	ATTORNEY						
	Reg. Voters	Times Counted	Total Votes	STRATE (DEM)		Write-In Votes	
Total	750	331	264	260	98.48%	4	1.52%
25-East Carbon North							
Polling	505	159	133	131	98.50%	2	1.50%
Provisional	505	0	0	0	-	0	-
Absentee	505	3	2	2	100.00%	0	0.00%
Paper	505	5	5	5	100.00%	0	0.00%
Total	505	167	140	138	98.57%	2	1.43%
26-East Carbon South							
Polling	513	146	121	118	97.52%	3	2.48%
Provisional	513	0	0	0	-	0	-
Absentee	513	2	2	2	100.00%	0	0.00%
Paper	513	2	1	1	100.00%	0	0.00%
Total	513	150	124	121	97.58%	3	2.42%
27-Fairgrounds							
Polling	270	120	96	95	98.96%	1	1.04%
Provisional	270	5	4	4	100.00%	0	0.00%
Absentee	270	0	0	0	-	0	-
Paper	270	0	0	0	-	0	-
Total	270	125	100	99	99.00%	1	1.00%
30-Castle Heights North							
Polling	945	365	305	305	100.00%	0	0.00%
Provisional	945	5	3	3	100.00%	0	0.00%
Absentee	945	3	3	3	100.00%	0	0.00%
Paper	945	0	0	0	-	0	-
Total	945	373	311	311	100.00%	0	0.00%
31-Central Price							
Polling	782	225	190	189	99.47%	1	0.53%
Provisional	782	12	9	9	100.00%	0	0.00%
Absentee	782	5	1	1	100.00%	0	0.00%
Paper	782	0	0	0	-	0	-
Total	782	242	200	199	99.50%	1	0.50%
32-North East Price							
Polling	943	244	212	208	98.11%	4	1.89%
Provisional	943	12	9	9	100.00%	0	0.00%
Absentee	943	4	4	4	100.00%	0	0.00%
Paper	943	0	0	0	-	0	-
Total	943	260	225	221	98.22%	4	1.78%
33-North Price							
Polling	666	264	223	220	98.65%	3	1.35%
Provisional	666	6	6	6	100.00%	0	0.00%
Absentee	666	7	6	6	100.00%	0	0.00%
Paper	666	0	0	0	-	0	-
Total	666	277	235	232	98.72%	3	1.28%
34-Castle Heights							
Polling	868	287	239	237	99.16%	2	0.84%
Provisional	868	8	6	6	100.00%	0	0.00%
Absentee	868	6	6	5	83.33%	1	16.67%
Paper	868	0	0	0	-	0	-
Total	868	301	251	248	98.80%	3	1.20%
36-South County							
Polling	840	275	219	217	99.09%	2	0.91%
Provisional	840	4	3	3	100.00%	0	0.00%
Absentee	840	7	4	4	100.00%	0	0.00%
Paper	840	0	0	0	-	0	-
Total	840	286	226	224	99.12%	2	0.88%
37-Spring Glen							
Polling	1019	422	374	370	98.93%	4	1.07%
Provisional	1019	8	6	6	100.00%	0	0.00%
Absentee	1019	8	8	8	100.00%	0	0.00%
Paper	1019	0	0	0	-	0	-

Statement of Votes Cast

November 2, 2010

General Election

SOVC For Jurisdiction Wide, All Counters, All Races

Official Results

Date:11/18/10

Time:09:54:52

Page:48 of 99

ATTORNEY							
	Reg. Voters	Times Counted	Total Votes	STRATE (DEM)		Write-In Votes	
Total	1019	438	388	384	98.97%	4	1.03%
38-Carbonville							
Polling	1038	334	286	281	98.25%	5	1.75%
Provisional	1038	11	9	9	100.00%	0	0.00%
Absentee	1038	4	2	2	100.00%	0	0.00%
Paper	1038	0	0	0	-	0	-
Total	1038	349	297	292	98.32%	5	1.68%
39-Westwood							
Polling	753	320	268	267	99.63%	1	0.37%
Provisional	753	8	7	7	100.00%	0	0.00%
Absentee	753	13	11	11	100.00%	0	0.00%
Paper	753	0	0	0	-	0	-
Total	753	341	286	285	99.65%	1	0.35%
40-Miller Creek Special							
Polling	295	101	74	73	98.65%	1	1.35%
Provisional	295	3	2	1	50.00%	1	50.00%
Absentee	295	3	3	3	100.00%	0	0.00%
Paper	295	0	0	0	-	0	-
Total	295	107	79	77	97.47%	2	2.53%
Total							
Polling	15561	5205	4396	4345	98.84%	51	1.16%
Provisional	15561	129	99	97	97.98%	2	2.02%
Absentee	15561	92	75	74	98.67%	1	1.33%
Paper	15561	23	17	16	94.12%	1	5.88%
Total	15561	5449	4587	4532	98.80%	55	1.20%

Statement of Votes Cast

November 2, 2010

General Election

SOVC For Jurisdiction Wide, All Counters, All Races

Official Results

Date:11/18/10

Time:09:54:52

Page:49 of 99

	CLERK/AUDITOR					
	Reg. Voters	Times Counted	Total Votes	PERO (DEM)	Write-In Votes	
Jurisdiction Wide						
2-Scofield						
Polling	40	28	21	19 90.48%	2 9.52%	
Provisional	40	0	0	0 -	0 -	
Absentee	40	1	1	1 100.00%	0 0.00%	
Paper	40	0	0	0 -	0 -	
Total	40	29	22	20 90.91%	2 9.09%	
7-East Helper						
Polling	827	226	203	200 98.52%	3 1.48%	
Provisional	827	10	8	8 100.00%	0 0.00%	
Absentee	827	4	3	3 100.00%	0 0.00%	
Paper	827	1	0	0 -	0 -	
Total	827	241	214	211 98.60%	3 1.40%	
15-Wellington South						
Polling	590	215	182	182 100.00%	0 0.00%	
Provisional	590	2	2	2 100.00%	0 0.00%	
Absentee	590	2	0	0 -	0 -	
Paper	590	0	0	0 -	0 -	
Total	590	219	184	184 100.00%	0 0.00%	
16-Indian Hills						
Polling	423	78	67	67 100.00%	0 0.00%	
Provisional	423	0	0	0 -	0 -	
Absentee	423	1	1	1 100.00%	0 0.00%	
Paper	423	0	0	0 -	0 -	
Total	423	79	68	68 100.00%	0 0.00%	
17-East Price						
Polling	1021	254	224	223 99.55%	1 0.45%	
Provisional	1021	13	12	12 100.00%	0 0.00%	
Absentee	1021	1	1	1 100.00%	0 0.00%	
Paper	1021	0	0	0 -	0 -	
Total	1021	268	237	236 99.58%	1 0.42%	
18-South Price						
Polling	723	218	194	194 100.00%	0 0.00%	
Provisional	723	4	4	4 100.00%	0 0.00%	
Absentee	723	2	2	2 100.00%	0 0.00%	
Paper	723	11	9	9 100.00%	0 0.00%	
Total	723	235	209	209 100.00%	0 0.00%	
19-Wellington North						
Polling	578	199	159	159 100.00%	0 0.00%	
Provisional	578	0	0	0 -	0 -	
Absentee	578	7	6	6 100.00%	0 0.00%	
Paper	578	0	0	0 -	0 -	
Total	578	206	165	165 100.00%	0 0.00%	
20-Sunnyside						
Polling	281	81	67	67 100.00%	0 0.00%	
Provisional	281	1	0	0 -	0 -	
Absentee	281	1	1	1 100.00%	0 0.00%	
Paper	281	4	2	2 100.00%	0 0.00%	
Total	281	87	70	70 100.00%	0 0.00%	
21-West Helper						
Polling	891	329	295	293 99.32%	2 0.68%	
Provisional	891	3	2	2 100.00%	0 0.00%	
Absentee	891	6	6	6 100.00%	0 0.00%	
Paper	891	0	0	0 -	0 -	
Total	891	338	303	301 99.34%	2 0.66%	
22-East County						
Polling	750	315	253	251 99.21%	2 0.79%	
Provisional	750	14	10	9 90.00%	1 10.00%	
Absentee	750	2	2	2 100.00%	0 0.00%	
Paper	750	0	0	0 -	0 -	

Statement of Votes Cast
November 2, 2010
General Election
SOVC For Jurisdiction Wide, All Counters, All Races
Official Results

Date:11/18/10
Time:09:54:53
Page:50 of 99

	CLERK/AUDITOR						
	Reg. Voters	Times Counted	Total Votes	PERO (DEM)		Write-In Votes	
Total	750	331	265	262	98.87%	3	1.13%
25-East Carbon North							
Polling	505	159	136	134	98.53%	2	1.47%
Provisional	505	0	0	0	-	0	-
Absentee	505	3	2	2	100.00%	0	0.00%
Paper	505	5	5	5	100.00%	0	0.00%
Total	505	167	143	141	98.60%	2	1.40%
26-East Carbon South							
Polling	513	146	120	119	99.17%	1	0.83%
Provisional	513	0	0	0	-	0	-
Absentee	513	2	2	2	100.00%	0	0.00%
Paper	513	2	1	1	100.00%	0	0.00%
Total	513	150	123	122	99.19%	1	0.81%
27-Fairgrounds							
Polling	270	120	98	98	100.00%	0	0.00%
Provisional	270	5	4	4	100.00%	0	0.00%
Absentee	270	0	0	0	-	0	-
Paper	270	0	0	0	-	0	-
Total	270	125	102	102	100.00%	0	0.00%
30-Castle Heights North							
Polling	945	365	303	302	99.67%	1	0.33%
Provisional	945	5	3	3	100.00%	0	0.00%
Absentee	945	3	3	3	100.00%	0	0.00%
Paper	945	0	0	0	-	0	-
Total	945	373	309	308	99.68%	1	0.32%
31-Central Price							
Polling	782	225	192	191	99.48%	1	0.52%
Provisional	782	12	9	9	100.00%	0	0.00%
Absentee	782	5	1	1	100.00%	0	0.00%
Paper	782	0	0	0	-	0	-
Total	782	242	202	201	99.50%	1	0.50%
32-North East Price							
Polling	943	244	214	212	99.07%	2	0.93%
Provisional	943	12	9	8	88.89%	1	11.11%
Absentee	943	4	4	4	100.00%	0	0.00%
Paper	943	0	0	0	-	0	-
Total	943	260	227	224	98.68%	3	1.32%
33-North Price							
Polling	666	264	222	219	98.65%	3	1.35%
Provisional	666	6	6	6	100.00%	0	0.00%
Absentee	666	7	6	6	100.00%	0	0.00%
Paper	666	0	0	0	-	0	-
Total	666	277	234	231	98.72%	3	1.28%
34-Castle Heights							
Polling	868	287	233	231	99.14%	2	0.86%
Provisional	868	8	6	6	100.00%	0	0.00%
Absentee	868	6	6	6	100.00%	0	0.00%
Paper	868	0	0	0	-	0	-
Total	868	301	245	243	99.18%	2	0.82%
36-South County							
Polling	840	275	218	216	99.08%	2	0.92%
Provisional	840	4	3	3	100.00%	0	0.00%
Absentee	840	7	3	3	100.00%	0	0.00%
Paper	840	0	0	0	-	0	-
Total	840	286	224	222	99.11%	2	0.89%
37-Spring Glen							
Polling	1019	422	380	378	99.47%	2	0.53%
Provisional	1019	8	6	6	100.00%	0	0.00%
Absentee	1019	8	8	8	100.00%	0	0.00%
Paper	1019	0	0	0	-	0	-

Statement of Votes Cast

November 2, 2010

General Election

SOVC For Jurisdiction Wide, All Counters, All Races

Official Results

Date:11/18/10

Time:09:54:53

Page:51 of 99

CLERK/AUDITOR

	Reg. Voters	Times Counted	Total Votes	PERO (DEM)	Write-In Votes
Total	1019	438	394	392 99.49%	2 0.51%
38-Carbonville					
Polling	1038	334	289	286 98.96%	3 1.04%
Provisional	1038	11	9	9 100.00%	0 0.00%
Absentee	1038	4	2	2 100.00%	0 0.00%
Paper	1038	0	0	0 -	0 -
Total	1038	349	300	297 99.00%	3 1.00%
39-Westwood					
Polling	753	320	266	263 98.87%	3 1.13%
Provisional	753	8	7	7 100.00%	0 0.00%
Absentee	753	13	12	12 100.00%	0 0.00%
Paper	753	0	0	0 -	0 -
Total	753	341	285	282 98.95%	3 1.05%
40-Miller Creek Special					
Polling	295	101	74	73 98.65%	1 1.35%
Provisional	295	3	1	1 100.00%	0 0.00%
Absentee	295	3	3	2 66.67%	1 33.33%
Paper	295	0	0	0 -	0 -
Total	295	107	78	76 97.44%	2 2.56%
Total					
Polling	15561	5205	4410	4377 99.25%	33 0.75%
Provisional	15561	129	101	99 98.02%	2 1.98%
Absentee	15561	92	75	74 98.67%	1 1.33%
Paper	15561	23	17	17 100.00%	0 0.00%
Total	15561	5449	4603	4567 99.22%	36 0.78%

Statement of Votes Cast

November 2, 2010

General Election

SOVC For Jurisdiction Wide, All Counters, All Races

Official Results

Date:11/18/10

Time:09:54:53

Page:52 of 99

	RECORDER					
	Reg. Voters	Times Counted	Total Votes	BARNETT (DEM)	Write-In Votes	
Jurisdiction Wide						
2-Scofield						
Polling	40	28	18	16 88.89%	2 11.11%	
Provisional	40	0	0	0 -	0 -	
Absentee	40	1	1	1 100.00%	0 0.00%	
Paper	40	0	0	0 -	0 -	
Total	40	29	19	17 89.47%	2 10.53%	
7-East Helper						
Polling	827	226	201	200 99.50%	1 0.50%	
Provisional	827	10	8	8 100.00%	0 0.00%	
Absentee	827	4	4	4 100.00%	0 0.00%	
Paper	827	1	0	0 -	0 -	
Total	827	241	213	212 99.53%	1 0.47%	
15-Wellington South						
Polling	590	215	183	183 100.00%	0 0.00%	
Provisional	590	2	2	2 100.00%	0 0.00%	
Absentee	590	2	2	2 100.00%	0 0.00%	
Paper	590	0	0	0 -	0 -	
Total	590	219	187	187 100.00%	0 0.00%	
16-Indian Hills						
Polling	423	78	65	63 96.92%	2 3.08%	
Provisional	423	0	0	0 -	0 -	
Absentee	423	1	1	1 100.00%	0 0.00%	
Paper	423	0	0	0 -	0 -	
Total	423	79	66	64 96.97%	2 3.03%	
17-East Price						
Polling	1021	254	218	213 97.71%	5 2.29%	
Provisional	1021	13	10	10 100.00%	0 0.00%	
Absentee	1021	1	1	1 100.00%	0 0.00%	
Paper	1021	0	0	0 -	0 -	
Total	1021	268	229	224 97.82%	5 2.18%	
18-South Price						
Polling	723	218	190	188 98.95%	2 1.05%	
Provisional	723	4	4	4 100.00%	0 0.00%	
Absentee	723	2	2	2 100.00%	0 0.00%	
Paper	723	11	10	10 100.00%	0 0.00%	
Total	723	235	206	204 99.03%	2 0.97%	
19-Wellington North						
Polling	578	199	163	161 98.77%	2 1.23%	
Provisional	578	0	0	0 -	0 -	
Absentee	578	7	6	6 100.00%	0 0.00%	
Paper	578	0	0	0 -	0 -	
Total	578	206	169	167 98.82%	2 1.18%	
20-Sunnyside						
Polling	281	81	66	66 100.00%	0 0.00%	
Provisional	281	1	0	0 -	0 -	
Absentee	281	1	1	1 100.00%	0 0.00%	
Paper	281	4	3	3 100.00%	0 0.00%	
Total	281	87	70	70 100.00%	0 0.00%	
21-West Helper						
Polling	891	329	285	285 100.00%	0 0.00%	
Provisional	891	3	2	2 100.00%	0 0.00%	
Absentee	891	6	5	5 100.00%	0 0.00%	
Paper	891	0	0	0 -	0 -	
Total	891	338	292	292 100.00%	0 0.00%	
22-East County						
Polling	750	315	255	252 98.82%	3 1.18%	
Provisional	750	14	10	9 90.00%	1 10.00%	
Absentee	750	2	2	2 100.00%	0 0.00%	
Paper	750	0	0	0 -	0 -	

Statement of Votes Cast
November 2, 2010
General Election
SOVC For Jurisdiction Wide, All Counters, All Races
Official Results

Date:11/18/10
Time:09:54:53
Page:53 of 99

	RECORDER						
	Reg. Voters	Times Counted	Total Votes	BARNETT (DEM)		Write-In Votes	
Total	750	331	267	263	98.50%	4	1.50%
25-East Carbon North							
Polling	505	159	135	133	98.52%	2	1.48%
Provisional	505	0	0	0	-	0	-
Absentee	505	3	2	2	100.00%	0	0.00%
Paper	505	5	5	5	100.00%	0	0.00%
Total	505	167	142	140	98.59%	2	1.41%
26-East Carbon South							
Polling	513	146	119	118	99.16%	1	0.84%
Provisional	513	0	0	0	-	0	-
Absentee	513	2	2	2	100.00%	0	0.00%
Paper	513	2	1	1	100.00%	0	0.00%
Total	513	150	122	121	99.18%	1	0.82%
27-Fairgrounds							
Polling	270	120	93	89	95.70%	4	4.30%
Provisional	270	5	3	3	100.00%	0	0.00%
Absentee	270	0	0	0	-	0	-
Paper	270	0	0	0	-	0	-
Total	270	125	96	92	95.83%	4	4.17%
30-Castle Heights North							
Polling	945	365	297	296	99.66%	1	0.34%
Provisional	945	5	3	3	100.00%	0	0.00%
Absentee	945	3	3	3	100.00%	0	0.00%
Paper	945	0	0	0	-	0	-
Total	945	373	303	302	99.67%	1	0.33%
31-Central Price							
Polling	782	225	189	186	98.41%	3	1.59%
Provisional	782	12	9	9	100.00%	0	0.00%
Absentee	782	5	1	1	100.00%	0	0.00%
Paper	782	0	0	0	-	0	-
Total	782	242	199	196	98.49%	3	1.51%
32-North East Price							
Polling	943	244	207	205	99.03%	2	0.97%
Provisional	943	12	9	8	88.89%	1	11.11%
Absentee	943	4	4	4	100.00%	0	0.00%
Paper	943	0	0	0	-	0	-
Total	943	260	220	217	98.64%	3	1.36%
33-North Price							
Polling	666	264	212	207	97.64%	5	2.36%
Provisional	666	6	6	6	100.00%	0	0.00%
Absentee	666	7	6	6	100.00%	0	0.00%
Paper	666	0	0	0	-	0	-
Total	666	277	224	219	97.77%	5	2.23%
34-Castle Heights							
Polling	868	287	233	228	97.85%	5	2.15%
Provisional	868	8	6	6	100.00%	0	0.00%
Absentee	868	6	6	6	100.00%	0	0.00%
Paper	868	0	0	0	-	0	-
Total	868	301	245	240	97.96%	5	2.04%
36-South County							
Polling	840	275	219	217	99.09%	2	0.91%
Provisional	840	4	3	3	100.00%	0	0.00%
Absentee	840	7	3	3	100.00%	0	0.00%
Paper	840	0	0	0	-	0	-
Total	840	286	225	223	99.11%	2	0.89%
37-Spring Glen							
Polling	1019	422	373	371	99.46%	2	0.54%
Provisional	1019	8	6	6	100.00%	0	0.00%
Absentee	1019	8	6	6	100.00%	0	0.00%
Paper	1019	0	0	0	-	0	-

Statement of Votes Cast

November 2, 2010

General Election

SOVC For Jurisdiction Wide, All Counters, All Races

Official Results

Date:11/18/10

Time:09:54:53

Page:54 of 99

	RECORDER						
	Reg. Voters	Times Counted	Total Votes	BARNETT (DEM)		Write-In Votes	
Total	1019	438	385	383	99.48%	2	0.52%
38-Carbonville							
Polling	1038	334	278	274	98.56%	4	1.44%
Provisional	1038	11	9	9	100.00%	0	0.00%
Absentee	1038	4	3	3	100.00%	0	0.00%
Paper	1038	0	0	0	-	0	-
Total	1038	349	290	286	98.62%	4	1.38%
39-Westwood							
Polling	753	320	268	268	100.00%	0	0.00%
Provisional	753	8	6	6	100.00%	0	0.00%
Absentee	753	13	11	11	100.00%	0	0.00%
Paper	753	0	0	0	-	0	-
Total	753	341	285	285	100.00%	0	0.00%
40-Miller Creek Special							
Polling	295	101	74	74	100.00%	0	0.00%
Provisional	295	3	2	2	100.00%	0	0.00%
Absentee	295	3	3	3	100.00%	0	0.00%
Paper	295	0	0	0	-	0	-
Total	295	107	79	79	100.00%	0	0.00%
Total							
Polling	15561	5205	4341	4293	98.89%	48	1.11%
Provisional	15561	129	98	96	97.96%	2	2.04%
Absentee	15561	92	75	75	100.00%	0	0.00%
Paper	15561	23	19	19	100.00%	0	0.00%
Total	15561	5449	4533	4483	98.90%	50	1.10%

Statement of Votes Cast
November 2, 2010
General Election
SOVC For Jurisdiction Wide, All Counters, All Races
Official Results

Date:11/18/10
Time:09:54:53
Page:55 of 99

	SHERIFF							
	Reg. Voters	Times Counted	Total Votes	CORDOVA (DEM)		RADLEY (REP)		Write-In Votes
Jurisdiction Wide								
2-Scofield								
Polling	40	28	27	11	40.74%	16	59.26%	0 0.00%
Provisional	40	0	0	0	-	0	-	0 -
Absentee	40	1	1	1	100.00%	0	0.00%	0 0.00%
Paper	40	0	0	0	-	0	-	0 -
Total	40	29	28	12	42.86%	16	57.14%	0 0.00%
7-East Helper								
Polling	827	226	217	146	67.28%	69	31.80%	2 0.92%
Provisional	827	10	10	6	60.00%	4	40.00%	0 0.00%
Absentee	827	4	4	3	75.00%	1	25.00%	0 0.00%
Paper	827	1	0	0	-	0	-	0 -
Total	827	241	231	155	67.10%	74	32.03%	2 0.87%
15-Wellington South								
Polling	590	215	211	96	45.50%	115	54.50%	0 0.00%
Provisional	590	2	2	0	0.00%	2	100.00%	0 0.00%
Absentee	590	2	2	0	0.00%	2	100.00%	0 0.00%
Paper	590	0	0	0	-	0	-	0 -
Total	590	219	215	96	44.65%	119	55.35%	0 0.00%
16-Indian Hills								
Polling	423	78	75	41	54.67%	34	45.33%	0 0.00%
Provisional	423	0	0	0	-	0	-	0 -
Absentee	423	1	1	1	100.00%	0	0.00%	0 0.00%
Paper	423	0	0	0	-	0	-	0 -
Total	423	79	76	42	55.26%	34	44.74%	0 0.00%
17-East Price								
Polling	1021	254	247	156	63.16%	90	36.44%	1 0.40%
Provisional	1021	13	13	5	38.46%	8	61.54%	0 0.00%
Absentee	1021	1	1	1	100.00%	0	0.00%	0 0.00%
Paper	1021	0	0	0	-	0	-	0 -
Total	1021	268	261	162	62.07%	98	37.55%	1 0.38%
18-South Price								
Polling	723	218	214	143	66.82%	71	33.18%	0 0.00%
Provisional	723	4	4	1	25.00%	3	75.00%	0 0.00%
Absentee	723	2	2	2	100.00%	0	0.00%	0 0.00%
Paper	723	11	11	9	81.82%	2	18.18%	0 0.00%
Total	723	235	231	155	67.10%	76	32.90%	0 0.00%
19-Wellington North								
Polling	578	199	192	93	48.44%	99	51.56%	0 0.00%
Provisional	578	0	0	0	-	0	-	0 -
Absentee	578	7	7	3	42.86%	4	57.14%	0 0.00%
Paper	578	0	0	0	-	0	-	0 -
Total	578	206	199	96	48.24%	103	51.76%	0 0.00%
20-Sunnyside								
Polling	281	81	78	50	64.10%	28	35.90%	0 0.00%
Provisional	281	1	0	0	-	0	-	0 -
Absentee	281	1	1	1	100.00%	0	0.00%	0 0.00%
Paper	281	4	4	2	50.00%	2	50.00%	0 0.00%
Total	281	87	83	53	63.86%	30	36.14%	0 0.00%
21-West Helper								
Polling	891	329	320	223	69.69%	97	30.31%	0 0.00%
Provisional	891	3	3	1	33.33%	2	66.67%	0 0.00%
Absentee	891	6	6	5	83.33%	1	16.67%	0 0.00%
Paper	891	0	0	0	-	0	-	0 -
Total	891	338	329	229	69.60%	100	30.40%	0 0.00%
22-East County								
Polling	750	315	310	121	39.03%	188	60.65%	1 0.32%
Provisional	750	14	14	6	42.86%	8	57.14%	0 0.00%
Absentee	750	2	2	1	50.00%	1	50.00%	0 0.00%
Paper	750	0	0	0	-	0	-	0 -

Statement of Votes Cast
November 2, 2010
General Election
SOVC For Jurisdiction Wide, All Counters, All Races
Official Results

Date:11/18/10
Time:09:54:53
Page:56 of 99

	SHERIFF									
	Reg. Voters	Times Counted	Total Votes	CORDOVA (DEM)		RADLEY (REP)		Write-In Votes		
Total	750	331	326	128	39.26%	197	60.43%	1	0.31%	
25-East Carbon North										
Polling	505	159	155	102	65.81%	53	34.19%	0	0.00%	
Provisional	505	0	0	0	-	0	-	0	-	
Absentee	505	3	3	3	100.00%	0	0.00%	0	0.00%	
Paper	505	5	5	4	80.00%	1	20.00%	0	0.00%	
Total	505	167	163	109	66.87%	54	33.13%	0	0.00%	
26-East Carbon South										
Polling	513	146	138	95	68.84%	43	31.16%	0	0.00%	
Provisional	513	0	0	0	-	0	-	0	-	
Absentee	513	2	2	2	100.00%	0	0.00%	0	0.00%	
Paper	513	2	2	1	50.00%	1	50.00%	0	0.00%	
Total	513	150	142	98	69.01%	44	30.99%	0	0.00%	
27-Fairgrounds										
Polling	270	120	118	68	57.63%	50	42.37%	0	0.00%	
Provisional	270	5	5	4	80.00%	1	20.00%	0	0.00%	
Absentee	270	0	0	0	-	0	-	0	-	
Paper	270	0	0	0	-	0	-	0	-	
Total	270	125	123	72	58.54%	51	41.46%	0	0.00%	
30-Castle Heights North										
Polling	945	365	359	185	51.53%	174	48.47%	0	0.00%	
Provisional	945	5	5	1	20.00%	4	80.00%	0	0.00%	
Absentee	945	3	3	3	100.00%	0	0.00%	0	0.00%	
Paper	945	0	0	0	-	0	-	0	-	
Total	945	373	367	189	51.50%	178	48.50%	0	0.00%	
31-Central Price										
Polling	782	225	222	149	67.12%	73	32.88%	0	0.00%	
Provisional	782	12	12	7	58.33%	5	41.67%	0	0.00%	
Absentee	782	5	5	2	40.00%	3	60.00%	0	0.00%	
Paper	782	0	0	0	-	0	-	0	-	
Total	782	242	239	158	66.11%	81	33.89%	0	0.00%	
32-North East Price										
Polling	943	244	240	128	53.33%	112	46.67%	0	0.00%	
Provisional	943	12	11	6	54.55%	5	45.45%	0	0.00%	
Absentee	943	4	4	1	25.00%	3	75.00%	0	0.00%	
Paper	943	0	0	0	-	0	-	0	-	
Total	943	260	255	135	52.94%	120	47.06%	0	0.00%	
33-North Price										
Polling	666	264	261	165	63.22%	96	36.78%	0	0.00%	
Provisional	666	6	6	4	66.67%	2	33.33%	0	0.00%	
Absentee	666	7	7	2	28.57%	5	71.43%	0	0.00%	
Paper	666	0	0	0	-	0	-	0	-	
Total	666	277	274	171	62.41%	103	37.59%	0	0.00%	
34-Castle Heights										
Polling	868	287	284	130	45.77%	152	53.52%	2	0.70%	
Provisional	868	8	8	2	25.00%	6	75.00%	0	0.00%	
Absentee	868	6	6	3	50.00%	3	50.00%	0	0.00%	
Paper	868	0	0	0	-	0	-	0	-	
Total	868	301	298	135	45.30%	161	54.03%	2	0.67%	
36-South County										
Polling	840	275	270	148	54.81%	122	45.19%	0	0.00%	
Provisional	840	4	4	1	25.00%	3	75.00%	0	0.00%	
Absentee	840	7	7	5	71.43%	2	28.57%	0	0.00%	
Paper	840	0	0	0	-	0	-	0	-	
Total	840	286	281	154	54.80%	127	45.20%	0	0.00%	
37-Spring Glen										
Polling	1019	422	418	259	61.96%	159	38.04%	0	0.00%	
Provisional	1019	8	7	2	28.57%	5	71.43%	0	0.00%	
Absentee	1019	8	8	5	62.50%	3	37.50%	0	0.00%	
Paper	1019	0	0	0	-	0	-	0	-	

Statement of Votes Cast
November 2, 2010
General Election
SOVC For Jurisdiction Wide, All Counters, All Races
Official Results

Date:11/18/10
Time:09:54:53
Page:57 of 99

	SHERIFF							
	Reg. Voters	Times Counted	Total Votes	CORDOVA (DEM)		RADLEY (REP)		Write-In Votes
Total	1019	438	433	266	61.43%	167	38.57%	0 0.00%
38-Carbonville								
Polling	1038	334	334	186	55.69%	148	44.31%	0 0.00%
Provisional	1038	11	11	7	63.64%	4	36.36%	0 0.00%
Absentee	1038	4	3	2	66.67%	0	0.00%	1 33.33%
Paper	1038	0	0	0	-	0	-	0 -
Total	1038	349	348	195	56.03%	152	43.68%	1 0.29%
39-Westwood								
Polling	753	320	320	173	54.06%	147	45.94%	0 0.00%
Provisional	753	8	8	3	37.50%	5	62.50%	0 0.00%
Absentee	753	13	13	10	76.92%	3	23.08%	0 0.00%
Paper	753	0	0	0	-	0	-	0 -
Total	753	341	341	186	54.55%	155	45.45%	0 0.00%
40-Miller Creek Special								
Polling	295	101	97	37	38.14%	60	61.86%	0 0.00%
Provisional	295	3	3	2	66.67%	1	33.33%	0 0.00%
Absentee	295	3	3	1	33.33%	2	66.67%	0 0.00%
Paper	295	0	0	0	-	0	-	0 -
Total	295	107	103	40	38.83%	63	61.17%	0 0.00%
Total								
Polling	15561	5205	5107	2905	56.88%	2196	43.00%	6 0.12%
Provisional	15561	129	126	58	46.03%	68	53.97%	0 0.00%
Absentee	15561	92	91	57	62.64%	33	36.26%	1 1.10%
Paper	15561	23	22	16	72.73%	6	27.27%	0 0.00%
Total	15561	5449	5346	3036	56.79%	2303	43.08%	7 0.13%

Statement of Votes Cast

November 2, 2010

General Election

SOVC For Jurisdiction Wide, All Counters, All Races

Official Results

Date:11/18/10

Time:09:54:53

Page:58 of 99

	TREASURER						
	Reg. Voters	Times Counted	Total Votes	GRAHAM (DEM)		Write-In Votes	
Jurisdiction Wide							
2-Scofield							
Polling	40	28	18	17	94.44%	1	5.56%
Provisional	40	0	0	0	-	0	-
Absentee	40	1	1	1	100.00%	0	0.00%
Paper	40	0	0	0	-	0	-
Total	40	29	19	18	94.74%	1	5.26%
7-East Helper							
Polling	827	226	200	199	99.50%	1	0.50%
Provisional	827	10	8	8	100.00%	0	0.00%
Absentee	827	4	4	4	100.00%	0	0.00%
Paper	827	1	0	0	-	0	-
Total	827	241	212	211	99.53%	1	0.47%
15-Wellington South							
Polling	590	215	183	183	100.00%	0	0.00%
Provisional	590	2	2	2	100.00%	0	0.00%
Absentee	590	2	0	0	-	0	-
Paper	590	0	0	0	-	0	-
Total	590	219	185	185	100.00%	0	0.00%
16-Indian Hills							
Polling	423	78	67	66	98.51%	1	1.49%
Provisional	423	0	0	0	-	0	-
Absentee	423	1	1	1	100.00%	0	0.00%
Paper	423	0	0	0	-	0	-
Total	423	79	68	67	98.53%	1	1.47%
17-East Price							
Polling	1021	254	225	225	100.00%	0	0.00%
Provisional	1021	13	9	9	100.00%	0	0.00%
Absentee	1021	1	1	1	100.00%	0	0.00%
Paper	1021	0	0	0	-	0	-
Total	1021	268	235	235	100.00%	0	0.00%
18-South Price							
Polling	723	218	193	193	100.00%	0	0.00%
Provisional	723	4	4	4	100.00%	0	0.00%
Absentee	723	2	1	1	100.00%	0	0.00%
Paper	723	11	11	11	100.00%	0	0.00%
Total	723	235	209	209	100.00%	0	0.00%
19-Wellington North							
Polling	578	199	159	159	100.00%	0	0.00%
Provisional	578	0	0	0	-	0	-
Absentee	578	7	6	6	100.00%	0	0.00%
Paper	578	0	0	0	-	0	-
Total	578	206	165	165	100.00%	0	0.00%
20-Sunnyside							
Polling	281	81	66	66	100.00%	0	0.00%
Provisional	281	1	0	0	-	0	-
Absentee	281	1	1	1	100.00%	0	0.00%
Paper	281	4	3	3	100.00%	0	0.00%
Total	281	87	70	70	100.00%	0	0.00%
21-West Helper							
Polling	891	329	294	294	100.00%	0	0.00%
Provisional	891	3	2	2	100.00%	0	0.00%
Absentee	891	6	6	6	100.00%	0	0.00%
Paper	891	0	0	0	-	0	-
Total	891	338	302	302	100.00%	0	0.00%
22-East County							
Polling	750	315	256	255	99.61%	1	0.39%
Provisional	750	14	9	9	100.00%	0	0.00%
Absentee	750	2	2	2	100.00%	0	0.00%
Paper	750	0	0	0	-	0	-

Statement of Votes Cast
November 2, 2010
General Election
SOVC For Jurisdiction Wide, All Counters, All Races
Official Results

Date:11/18/10
Time:09:54:54
Page:59 of 99

	TREASURER					
	Reg. Voters	Times Counted	Total Votes	GRAHAM (DEM)	Write-In Votes	
Total	750	331	267	266 99.63%	1	0.37%
25-East Carbon North						
Polling	505	159	138	137 99.28%	1	0.72%
Provisional	505	0	0	0 -	0	-
Absentee	505	3	2	2 100.00%	0	0.00%
Paper	505	5	5	5 100.00%	0	0.00%
Total	505	167	145	144 99.31%	1	0.69%
26-East Carbon South						
Polling	513	146	120	118 98.33%	2	1.67%
Provisional	513	0	0	0 -	0	-
Absentee	513	2	2	2 100.00%	0	0.00%
Paper	513	2	1	1 100.00%	0	0.00%
Total	513	150	123	121 98.37%	2	1.63%
27-Fairgrounds						
Polling	270	120	94	93 98.94%	1	1.06%
Provisional	270	5	4	4 100.00%	0	0.00%
Absentee	270	0	0	0 -	0	-
Paper	270	0	0	0 -	0	-
Total	270	125	98	97 98.98%	1	1.02%
30-Castle Heights North						
Polling	945	365	303	303 100.00%	0	0.00%
Provisional	945	5	3	3 100.00%	0	0.00%
Absentee	945	3	3	3 100.00%	0	0.00%
Paper	945	0	0	0 -	0	-
Total	945	373	309	309 100.00%	0	0.00%
31-Central Price						
Polling	782	225	194	192 98.97%	2	1.03%
Provisional	782	12	9	9 100.00%	0	0.00%
Absentee	782	5	1	1 100.00%	0	0.00%
Paper	782	0	0	0 -	0	-
Total	782	242	204	202 99.02%	2	0.98%
32-North East Price						
Polling	943	244	213	213 100.00%	0	0.00%
Provisional	943	12	9	8 88.89%	1	11.11%
Absentee	943	4	4	4 100.00%	0	0.00%
Paper	943	0	0	0 -	0	-
Total	943	260	226	225 99.56%	1	0.44%
33-North Price						
Polling	666	264	222	220 99.10%	2	0.90%
Provisional	666	6	6	6 100.00%	0	0.00%
Absentee	666	7	6	6 100.00%	0	0.00%
Paper	666	0	0	0 -	0	-
Total	666	277	234	232 99.15%	2	0.85%
34-Castle Heights						
Polling	868	287	235	233 99.15%	2	0.85%
Provisional	868	8	6	6 100.00%	0	0.00%
Absentee	868	6	6	6 100.00%	0	0.00%
Paper	868	0	0	0 -	0	-
Total	868	301	247	245 99.19%	2	0.81%
36-South County						
Polling	840	275	225	224 99.56%	1	0.44%
Provisional	840	4	3	3 100.00%	0	0.00%
Absentee	840	7	5	5 100.00%	0	0.00%
Paper	840	0	0	0 -	0	-
Total	840	286	233	232 99.57%	1	0.43%
37-Spring Glen						
Polling	1019	422	373	372 99.73%	1	0.27%
Provisional	1019	8	5	5 100.00%	0	0.00%
Absentee	1019	8	6	6 100.00%	0	0.00%
Paper	1019	0	0	0 -	0	-

Statement of Votes Cast

November 2, 2010

General Election

SOVC For Jurisdiction Wide, All Counters, All Races

Official Results

Date:11/18/10

Time:09:54:54

Page:60 of 99

TREASURER							
	Reg. Voters	Times Counted	Total Votes	GRAHAM (DEM)		Write-In Votes	
Total	1019	438	384	383	99.74%	1	0.26%
38-Carbonville							
Polling	1038	334	286	285	99.65%	1	0.35%
Provisional	1038	11	9	9	100.00%	0	0.00%
Absentee	1038	4	3	3	100.00%	0	0.00%
Paper	1038	0	0	0	-	0	-
Total	1038	349	298	297	99.66%	1	0.34%
39-Westwood							
Polling	753	320	269	269	100.00%	0	0.00%
Provisional	753	8	7	7	100.00%	0	0.00%
Absentee	753	13	11	11	100.00%	0	0.00%
Paper	753	0	0	0	-	0	-
Total	753	341	287	287	100.00%	0	0.00%
40-Miller Creek Special							
Polling	295	101	73	72	98.63%	1	1.37%
Provisional	295	3	1	1	100.00%	0	0.00%
Absentee	295	3	3	3	100.00%	0	0.00%
Paper	295	0	0	0	-	0	-
Total	295	107	77	76	98.70%	1	1.30%
Total							
Polling	15561	5205	4406	4388	99.59%	18	0.41%
Provisional	15561	129	96	95	98.96%	1	1.04%
Absentee	15561	92	75	75	100.00%	0	0.00%
Paper	15561	23	20	20	100.00%	0	0.00%
Total	15561	5449	4597	4578	99.59%	19	0.41%

Statement of Votes Cast

November 2, 2010

General Election

SOVC For Jurisdiction Wide, All Counters, All Races

Official Results

Date:11/18/10

Time:09:54:54

Page:61 of 99

SCHOOL BOARD 4

	Reg. Voters	Times Counted	Total Votes	WOODWARD	Write-In Votes
Jurisdiction Wide					
2-Scofield					
Polling	-	-	-	-	-
Provisional	-	-	-	-	-
Absentee	-	-	-	-	-
Paper	-	-	-	-	-
Total	-	-	-	-	-
7-East Helper					
Polling	-	-	-	-	-
Provisional	-	-	-	-	-
Absentee	-	-	-	-	-
Paper	-	-	-	-	-
Total	-	-	-	-	-
15-Wellington South					
Polling	-	-	-	-	-
Provisional	-	-	-	-	-
Absentee	-	-	-	-	-
Paper	-	-	-	-	-
Total	-	-	-	-	-
16-Indian Hills					
Polling	-	-	-	-	-
Provisional	-	-	-	-	-
Absentee	-	-	-	-	-
Paper	-	-	-	-	-
Total	-	-	-	-	-
17-East Price					
Polling	-	-	-	-	-
Provisional	-	-	-	-	-
Absentee	-	-	-	-	-
Paper	-	-	-	-	-
Total	-	-	-	-	-
18-South Price					
Polling	-	-	-	-	-
Provisional	-	-	-	-	-
Absentee	-	-	-	-	-
Paper	-	-	-	-	-
Total	-	-	-	-	-
19-Wellington North					
Polling	-	-	-	-	-
Provisional	-	-	-	-	-
Absentee	-	-	-	-	-
Paper	-	-	-	-	-
Total	-	-	-	-	-
20-Sunnyside					
Polling	-	-	-	-	-
Provisional	-	-	-	-	-
Absentee	-	-	-	-	-
Paper	-	-	-	-	-
Total	-	-	-	-	-
21-West Helper					
Polling	-	-	-	-	-
Provisional	-	-	-	-	-
Absentee	-	-	-	-	-
Paper	-	-	-	-	-
Total	-	-	-	-	-
22-East County					
Polling	-	-	-	-	-
Provisional	-	-	-	-	-
Absentee	-	-	-	-	-
Paper	-	-	-	-	-

Statement of Votes Cast

November 2, 2010

General Election

SOVC For Jurisdiction Wide, All Counters, All Races

Official Results

Date:11/18/10

Time:09:54:54

Page:62 of 99

SCHOOL BOARD 4								
	Reg. Voters	Times Counted	Total Votes	WOODWARD		Write-In Votes		
Total	-	-	-	-	-	-	-	-
25-East Carbon North								
Polling	-	-	-	-	-	-	-	-
Provisional	-	-	-	-	-	-	-	-
Absentee	-	-	-	-	-	-	-	-
Paper	-	-	-	-	-	-	-	-
Total	-	-	-	-	-	-	-	-
26-East Carbon South								
Polling	-	-	-	-	-	-	-	-
Provisional	-	-	-	-	-	-	-	-
Absentee	-	-	-	-	-	-	-	-
Paper	-	-	-	-	-	-	-	-
Total	-	-	-	-	-	-	-	-
27-Fairgrounds								
Polling	-	-	-	-	-	-	-	-
Provisional	-	-	-	-	-	-	-	-
Absentee	-	-	-	-	-	-	-	-
Paper	-	-	-	-	-	-	-	-
Total	-	-	-	-	-	-	-	-
30-Castle Heights North								
Polling	945	365	299	297	99.33%	2	0.67%	-
Provisional	945	5	4	4	100.00%	0	0.00%	-
Absentee	945	3	2	2	100.00%	0	0.00%	-
Paper	945	0	0	0	-	0	-	-
Total	945	373	305	303	99.34%	2	0.66%	-
31-Central Price								
Polling	-	-	-	-	-	-	-	-
Provisional	-	-	-	-	-	-	-	-
Absentee	-	-	-	-	-	-	-	-
Paper	-	-	-	-	-	-	-	-
Total	-	-	-	-	-	-	-	-
32-North East Price								
Polling	943	244	199	198	99.50%	1	0.50%	-
Provisional	943	12	9	9	100.00%	0	0.00%	-
Absentee	943	4	4	4	100.00%	0	0.00%	-
Paper	943	0	0	0	-	0	-	-
Total	943	260	212	211	99.53%	1	0.47%	-
33-North Price								
Polling	666	264	215	212	98.60%	3	1.40%	-
Provisional	666	6	5	5	100.00%	0	0.00%	-
Absentee	666	7	6	6	100.00%	0	0.00%	-
Paper	666	0	0	0	-	0	-	-
Total	666	277	226	223	98.67%	3	1.33%	-
34-Castle Heights								
Polling	868	287	237	236	99.58%	1	0.42%	-
Provisional	868	8	6	6	100.00%	0	0.00%	-
Absentee	868	6	6	6	100.00%	0	0.00%	-
Paper	868	0	0	0	-	0	-	-
Total	868	301	249	248	99.60%	1	0.40%	-
36-South County								
Polling	-	-	-	-	-	-	-	-
Provisional	-	-	-	-	-	-	-	-
Absentee	-	-	-	-	-	-	-	-
Paper	-	-	-	-	-	-	-	-
Total	-	-	-	-	-	-	-	-
37-Spring Glen								
Polling	-	-	-	-	-	-	-	-
Provisional	-	-	-	-	-	-	-	-
Absentee	-	-	-	-	-	-	-	-
Paper	-	-	-	-	-	-	-	-

Statement of Votes Cast

November 2, 2010

General Election

SOVC For Jurisdiction Wide, All Counters, All Races

Official Results

Date:11/18/10

Time:09:54:54

Page:63 of 99

SCHOOL BOARD 4							
	Reg. Voters	Times Counted	Total Votes	WOODWARD		Write-In Votes	
Total	-	-	-	-	-	-	-
38-Carbonville							
Polling	-	-	-	-	-	-	-
Provisional	-	-	-	-	-	-	-
Absentee	-	-	-	-	-	-	-
Paper	-	-	-	-	-	-	-
Total	-	-	-	-	-	-	-
39-Westwood							
Polling	-	-	-	-	-	-	-
Provisional	-	-	-	-	-	-	-
Absentee	-	-	-	-	-	-	-
Paper	-	-	-	-	-	-	-
Total	-	-	-	-	-	-	-
40-Miller Creek Special							
Polling	-	-	-	-	-	-	-
Provisional	-	-	-	-	-	-	-
Absentee	-	-	-	-	-	-	-
Paper	-	-	-	-	-	-	-
Total	-	-	-	-	-	-	-
Total							
Polling	3422	1160	950	943	99.26%	7	0.74%
Provisional	3422	31	24	24	100.00%	0	0.00%
Absentee	3422	20	18	18	100.00%	0	0.00%
Paper	3422	0	0	0	-	0	-
Total	3422	1211	992	985	99.29%	7	0.71%

Statement of Votes Cast

November 2, 2010

General Election

SOVC For Jurisdiction Wide, All Counters, All Races

Official Results

Date:11/18/10

Time:09:54:54

Page:64 of 99

SCHOOL BOARD 5								
	Reg. Voters	Times Counted	Total Votes	MCCOURT		Write-In Votes		
Jurisdiction Wide								
2-Scofield								
Polling	-	-	-	-	-	-	-	-
Provisional	-	-	-	-	-	-	-	-
Absentee	-	-	-	-	-	-	-	-
Paper	-	-	-	-	-	-	-	-
Total	-	-	-	-	-	-	-	-
7-East Helper								
Polling	-	-	-	-	-	-	-	-
Provisional	-	-	-	-	-	-	-	-
Absentee	-	-	-	-	-	-	-	-
Paper	-	-	-	-	-	-	-	-
Total	-	-	-	-	-	-	-	-
15-Wellington South								
Polling	590	215	190	190	100.00%	0	0.00%	-
Provisional	590	2	2	2	100.00%	0	0.00%	-
Absentee	590	2	2	2	100.00%	0	0.00%	-
Paper	590	0	0	0	-	0	-	-
Total	590	219	194	194	100.00%	0	0.00%	-
16-Indian Hills								
Polling	-	-	-	-	-	-	-	-
Provisional	-	-	-	-	-	-	-	-
Absentee	-	-	-	-	-	-	-	-
Paper	-	-	-	-	-	-	-	-
Total	-	-	-	-	-	-	-	-
17-East Price								
Polling	-	-	-	-	-	-	-	-
Provisional	-	-	-	-	-	-	-	-
Absentee	-	-	-	-	-	-	-	-
Paper	-	-	-	-	-	-	-	-
Total	-	-	-	-	-	-	-	-
18-South Price								
Polling	-	-	-	-	-	-	-	-
Provisional	-	-	-	-	-	-	-	-
Absentee	-	-	-	-	-	-	-	-
Paper	-	-	-	-	-	-	-	-
Total	-	-	-	-	-	-	-	-
19-Wellington North								
Polling	578	199	162	160	98.77%	2	1.23%	-
Provisional	578	0	0	0	-	0	-	-
Absentee	578	7	7	7	100.00%	0	0.00%	-
Paper	578	0	0	0	-	0	-	-
Total	578	206	169	167	98.82%	2	1.18%	-
20-Sunnyside								
Polling	281	81	63	62	98.41%	1	1.59%	-
Provisional	281	1	0	0	-	0	-	-
Absentee	281	1	1	1	100.00%	0	0.00%	-
Paper	281	4	3	3	100.00%	0	0.00%	-
Total	281	87	67	66	98.51%	1	1.49%	-
21-West Helper								
Polling	-	-	-	-	-	-	-	-
Provisional	-	-	-	-	-	-	-	-
Absentee	-	-	-	-	-	-	-	-
Paper	-	-	-	-	-	-	-	-
Total	-	-	-	-	-	-	-	-
22-East County								
Polling	750	315	265	264	99.62%	1	0.38%	-
Provisional	750	14	10	10	100.00%	0	0.00%	-
Absentee	750	2	2	2	100.00%	0	0.00%	-
Paper	750	0	0	0	-	0	-	-

Statement of Votes Cast

November 2, 2010

General Election

SOVC For Jurisdiction Wide, All Counters, All Races

Official Results

Date:11/18/10

Time:09:54:54

Page:65 of 99

SCHOOL BOARD 5								
	Reg. Voters	Times Counted	Total Votes	MCCOURT		Write-In Votes		
Total	750	331	277	276	99.64%	1	0.36%	
25-East Carbon North								
Polling	505	159	125	125	100.00%	0	0.00%	
Provisional	505	0	0	0	-	0	-	
Absentee	505	3	1	1	100.00%	0	0.00%	
Paper	505	5	5	5	100.00%	0	0.00%	
Total	505	167	131	131	100.00%	0	0.00%	
26-East Carbon South								
Polling	513	146	104	103	99.04%	1	0.96%	
Provisional	513	0	0	0	-	0	-	
Absentee	513	2	2	2	100.00%	0	0.00%	
Paper	513	2	2	2	100.00%	0	0.00%	
Total	513	150	108	107	99.07%	1	0.93%	
27-Fairgrounds								
Polling	-	-	-	-	-	-	-	
Provisional	-	-	-	-	-	-	-	
Absentee	-	-	-	-	-	-	-	
Paper	-	-	-	-	-	-	-	
Total	-	-	-	-	-	-	-	
30-Castle Heights North								
Polling	-	-	-	-	-	-	-	
Provisional	-	-	-	-	-	-	-	
Absentee	-	-	-	-	-	-	-	
Paper	-	-	-	-	-	-	-	
Total	-	-	-	-	-	-	-	
31-Central Price								
Polling	-	-	-	-	-	-	-	
Provisional	-	-	-	-	-	-	-	
Absentee	-	-	-	-	-	-	-	
Paper	-	-	-	-	-	-	-	
Total	-	-	-	-	-	-	-	
32-North East Price								
Polling	-	-	-	-	-	-	-	
Provisional	-	-	-	-	-	-	-	
Absentee	-	-	-	-	-	-	-	
Paper	-	-	-	-	-	-	-	
Total	-	-	-	-	-	-	-	
33-North Price								
Polling	-	-	-	-	-	-	-	
Provisional	-	-	-	-	-	-	-	
Absentee	-	-	-	-	-	-	-	
Paper	-	-	-	-	-	-	-	
Total	-	-	-	-	-	-	-	
34-Castle Heights								
Polling	-	-	-	-	-	-	-	
Provisional	-	-	-	-	-	-	-	
Absentee	-	-	-	-	-	-	-	
Paper	-	-	-	-	-	-	-	
Total	-	-	-	-	-	-	-	
36-South County								
Polling	-	-	-	-	-	-	-	
Provisional	-	-	-	-	-	-	-	
Absentee	-	-	-	-	-	-	-	
Paper	-	-	-	-	-	-	-	
Total	-	-	-	-	-	-	-	
37-Spring Glen								
Polling	-	-	-	-	-	-	-	
Provisional	-	-	-	-	-	-	-	
Absentee	-	-	-	-	-	-	-	
Paper	-	-	-	-	-	-	-	

Statement of Votes Cast

November 2, 2010

General Election

SOVC For Jurisdiction Wide, All Counters, All Races

Official Results

Date:11/18/10

Time:09:54:54

Page:66 of 99

SCHOOL BOARD 5

	Reg. Voters	Times Counted	Total Votes	MCCOURT	Write-In Votes
Total	-	-	-	-	-
38-Carbonville					
Polling	-	-	-	-	-
Provisional	-	-	-	-	-
Absentee	-	-	-	-	-
Paper	-	-	-	-	-
Total	-	-	-	-	-
39-Westwood					
Polling	-	-	-	-	-
Provisional	-	-	-	-	-
Absentee	-	-	-	-	-
Paper	-	-	-	-	-
Total	-	-	-	-	-
40-Miller Creek Special					
Polling	-	-	-	-	-
Provisional	-	-	-	-	-
Absentee	-	-	-	-	-
Paper	-	-	-	-	-
Total	-	-	-	-	-
Total					
Polling	3217	1115	909	904 99.45%	5 0.55%
Provisional	3217	17	12	12 100.00%	0 0.00%
Absentee	3217	17	15	15 100.00%	0 0.00%
Paper	3217	11	10	10 100.00%	0 0.00%
Total	3217	1160	946	941 99.47%	5 0.53%

Statement of Votes Cast
November 2, 2010
General Election
SOVC For Jurisdiction Wide, All Counters, All Races
Official Results

Date:11/18/10
Time:09:54:54
Page:67 of 99

	THORNE					
	Reg. Voters	Times Counted	Total Votes	YES	NO	
Jurisdiction Wide						
2-Scofield						
Polling	40	28	26	19 73.08%	7 26.92%	
Provisional	40	0	0	0 -	0 -	
Absentee	40	1	1	1 100.00%	0 0.00%	
Paper	40	0	0	0 -	0 -	
Total	40	29	27	20 74.07%	7 25.93%	
7-East Helper						
Polling	827	226	190	153 80.53%	37 19.47%	
Provisional	827	10	9	7 77.78%	2 22.22%	
Absentee	827	4	4	3 75.00%	1 25.00%	
Paper	827	1	1	1 100.00%	0 0.00%	
Total	827	241	204	164 80.39%	40 19.61%	
15-Wellington South						
Polling	590	215	193	163 84.46%	30 15.54%	
Provisional	590	2	2	2 100.00%	0 0.00%	
Absentee	590	2	2	1 50.00%	1 50.00%	
Paper	590	0	0	0 -	0 -	
Total	590	219	197	166 84.26%	31 15.74%	
16-Indian Hills						
Polling	423	78	70	57 81.43%	13 18.57%	
Provisional	423	0	0	0 -	0 -	
Absentee	423	1	1	1 100.00%	0 0.00%	
Paper	423	0	0	0 -	0 -	
Total	423	79	71	58 81.69%	13 18.31%	
17-East Price						
Polling	1021	254	212	182 85.85%	30 14.15%	
Provisional	1021	13	9	7 77.78%	2 22.22%	
Absentee	1021	1	1	1 100.00%	0 0.00%	
Paper	1021	0	0	0 -	0 -	
Total	1021	268	222	190 85.59%	32 14.41%	
18-South Price						
Polling	723	218	200	170 85.00%	30 15.00%	
Provisional	723	4	4	3 75.00%	1 25.00%	
Absentee	723	2	2	2 100.00%	0 0.00%	
Paper	723	11	9	4 44.44%	5 55.56%	
Total	723	235	215	179 83.26%	36 16.74%	
19-Wellington North						
Polling	578	199	166	133 80.12%	33 19.88%	
Provisional	578	0	0	0 -	0 -	
Absentee	578	7	7	7 100.00%	0 0.00%	
Paper	578	0	0	0 -	0 -	
Total	578	206	173	140 80.92%	33 19.08%	
20-Sunnyside						
Polling	281	81	66	54 81.82%	12 18.18%	
Provisional	281	1	0	0 -	0 -	
Absentee	281	1	1	0 0.00%	1 100.00%	
Paper	281	4	3	2 66.67%	1 33.33%	
Total	281	87	70	56 80.00%	14 20.00%	
21-West Helper						
Polling	891	329	286	242 84.62%	44 15.38%	
Provisional	891	3	3	2 66.67%	1 33.33%	
Absentee	891	6	6	5 83.33%	1 16.67%	
Paper	891	0	0	0 -	0 -	
Total	891	338	295	249 84.41%	46 15.59%	
22-East County						
Polling	750	315	281	222 79.00%	59 21.00%	
Provisional	750	14	12	10 83.33%	2 16.67%	
Absentee	750	2	2	2 100.00%	0 0.00%	
Paper	750	0	0	0 -	0 -	

Statement of Votes Cast
November 2, 2010
General Election
SOVC For Jurisdiction Wide, All Counters, All Races
Official Results

Date:11/18/10
Time:09:54:55
Page:68 of 99

	THORNE						
	Reg. Voters	Times Counted	Total Votes	YES		NO	
Total	750	331	295	234	79.32%	61	20.68%
25-East Carbon North							
Polling	505	159	130	108	83.08%	22	16.92%
Provisional	505	0	0	0	-	0	-
Absentee	505	3	3	2	66.67%	1	33.33%
Paper	505	5	4	4	100.00%	0	0.00%
Total	505	167	137	114	83.21%	23	16.79%
26-East Carbon South							
Polling	513	146	120	97	80.83%	23	19.17%
Provisional	513	0	0	0	-	0	-
Absentee	513	2	2	2	100.00%	0	0.00%
Paper	513	2	2	2	100.00%	0	0.00%
Total	513	150	124	101	81.45%	23	18.55%
27-Fairgrounds							
Polling	270	120	103	85	82.52%	18	17.48%
Provisional	270	5	4	4	100.00%	0	0.00%
Absentee	270	0	0	0	-	0	-
Paper	270	0	0	0	-	0	-
Total	270	125	107	89	83.18%	18	16.82%
30-Castle Heights North							
Polling	945	365	312	271	86.86%	41	13.14%
Provisional	945	5	4	4	100.00%	0	0.00%
Absentee	945	3	3	2	66.67%	1	33.33%
Paper	945	0	0	0	-	0	-
Total	945	373	319	277	86.83%	42	13.17%
31-Central Price							
Polling	782	225	194	168	86.60%	26	13.40%
Provisional	782	12	9	8	88.89%	1	11.11%
Absentee	782	5	2	2	100.00%	0	0.00%
Paper	782	0	0	0	-	0	-
Total	782	242	205	178	86.83%	27	13.17%
32-North East Price							
Polling	943	244	209	178	85.17%	31	14.83%
Provisional	943	12	10	7	70.00%	3	30.00%
Absentee	943	4	3	3	100.00%	0	0.00%
Paper	943	0	0	0	-	0	-
Total	943	260	222	188	84.68%	34	15.32%
33-North Price							
Polling	666	264	236	202	85.59%	34	14.41%
Provisional	666	6	5	4	80.00%	1	20.00%
Absentee	666	7	6	6	100.00%	0	0.00%
Paper	666	0	0	0	-	0	-
Total	666	277	247	212	85.83%	35	14.17%
34-Castle Heights							
Polling	868	287	247	209	84.62%	38	15.38%
Provisional	868	8	7	6	85.71%	1	14.29%
Absentee	868	6	6	4	66.67%	2	33.33%
Paper	868	0	0	0	-	0	-
Total	868	301	260	219	84.23%	41	15.77%
36-South County							
Polling	840	275	234	201	85.90%	33	14.10%
Provisional	840	4	3	2	66.67%	1	33.33%
Absentee	840	7	5	5	100.00%	0	0.00%
Paper	840	0	0	0	-	0	-
Total	840	286	242	208	85.95%	34	14.05%
37-Spring Glen							
Polling	1019	422	375	319	85.07%	56	14.93%
Provisional	1019	8	5	5	100.00%	0	0.00%
Absentee	1019	8	8	7	87.50%	1	12.50%
Paper	1019	0	0	0	-	0	-

Statement of Votes Cast
November 2, 2010
General Election
SOVC For Jurisdiction Wide, All Counters, All Races
Official Results

Date:11/18/10
Time:09:54:55
Page:69 of 99

THORNE								
	Reg. Voters	Times Counted	Total Votes	YES		NO		
Total	1019	438	388	331	85.31%	57	14.69%	
38-Carbonville								
Polling	1038	334	297	247	83.16%	50	16.84%	
Provisional	1038	11	11	10	90.91%	1	9.09%	
Absentee	1038	4	4	3	75.00%	1	25.00%	
Paper	1038	0	0	0	-	0	-	
Total	1038	349	312	260	83.33%	52	16.67%	
39-Westwood								
Polling	753	320	281	244	86.83%	37	13.17%	
Provisional	753	8	7	7	100.00%	0	0.00%	
Absentee	753	13	11	10	90.91%	1	9.09%	
Paper	753	0	0	0	-	0	-	
Total	753	341	299	261	87.29%	38	12.71%	
40-Miller Creek Special								
Polling	295	101	83	64	77.11%	19	22.89%	
Provisional	295	3	3	2	66.67%	1	33.33%	
Absentee	295	3	3	3	100.00%	0	0.00%	
Paper	295	0	0	0	-	0	-	
Total	295	107	89	69	77.53%	20	22.47%	
Total								
Polling	15561	5205	4511	3788	83.97%	723	16.03%	
Provisional	15561	129	107	90	84.11%	17	15.89%	
Absentee	15561	92	83	72	86.75%	11	13.25%	
Paper	15561	23	19	13	68.42%	6	31.58%	
Total	15561	5449	4720	3963	83.96%	757	16.04%	

Statement of Votes Cast
November 2, 2010
General Election
SOVC For Jurisdiction Wide, All Counters, All Races
Official Results

Date:11/18/10
Time:09:54:55
Page:70 of 99

	HARMOND					
	Reg. Voters	Times Counted	Total Votes	YES	NO	
Jurisdiction Wide						
2-Scofield						
Polling	40	28	27	18 66.67%	9 33.33%	
Provisional	40	0	0	0 -	0 -	
Absentee	40	1	1	1 100.00%	0 0.00%	
Paper	40	0	0	0 -	0 -	
Total	40	29	28	19 67.86%	9 32.14%	
7-East Helper						
Polling	827	226	201	170 84.58%	31 15.42%	
Provisional	827	10	9	7 77.78%	2 22.22%	
Absentee	827	4	4	4 100.00%	0 0.00%	
Paper	827	1	1	1 100.00%	0 0.00%	
Total	827	241	215	182 84.65%	33 15.35%	
15-Wellington South						
Polling	590	215	198	168 84.85%	30 15.15%	
Provisional	590	2	2	2 100.00%	0 0.00%	
Absentee	590	2	2	1 50.00%	1 50.00%	
Paper	590	0	0	0 -	0 -	
Total	590	219	202	171 84.65%	31 15.35%	
16-Indian Hills						
Polling	423	78	73	61 83.56%	12 16.44%	
Provisional	423	0	0	0 -	0 -	
Absentee	423	1	1	1 100.00%	0 0.00%	
Paper	423	0	0	0 -	0 -	
Total	423	79	74	62 83.78%	12 16.22%	
17-East Price						
Polling	1021	254	227	200 88.11%	27 11.89%	
Provisional	1021	13	11	9 81.82%	2 18.18%	
Absentee	1021	1	1	1 100.00%	0 0.00%	
Paper	1021	0	0	0 -	0 -	
Total	1021	268	239	210 87.87%	29 12.13%	
18-South Price						
Polling	723	218	203	175 86.21%	28 13.79%	
Provisional	723	4	4	4 100.00%	0 0.00%	
Absentee	723	2	2	2 100.00%	0 0.00%	
Paper	723	11	11	7 63.64%	4 36.36%	
Total	723	235	220	188 85.45%	32 14.55%	
19-Wellington North						
Polling	578	199	187	163 87.17%	24 12.83%	
Provisional	578	0	0	0 -	0 -	
Absentee	578	7	7	7 100.00%	0 0.00%	
Paper	578	0	0	0 -	0 -	
Total	578	206	194	170 87.63%	24 12.37%	
20-Sunnyside						
Polling	281	81	73	64 87.67%	9 12.33%	
Provisional	281	1	0	0 -	0 -	
Absentee	281	1	1	1 100.00%	0 0.00%	
Paper	281	4	3	2 66.67%	1 33.33%	
Total	281	87	77	67 87.01%	10 12.99%	
21-West Helper						
Polling	891	329	299	251 83.95%	48 16.05%	
Provisional	891	3	2	1 50.00%	1 50.00%	
Absentee	891	6	6	5 83.33%	1 16.67%	
Paper	891	0	0	0 -	0 -	
Total	891	338	307	257 83.71%	50 16.29%	
22-East County						
Polling	750	315	303	251 82.84%	52 17.16%	
Provisional	750	14	14	11 78.57%	3 21.43%	
Absentee	750	2	1	1 100.00%	0 0.00%	
Paper	750	0	0	0 -	0 -	

Statement of Votes Cast
November 2, 2010
General Election
SOVC For Jurisdiction Wide, All Counters, All Races
Official Results

Date:11/18/10
Time:09:54:55
Page:71 of 99

	HARMOND						
	Reg. Voters	Times Counted	Total Votes	YES		NO	
Total	750	331	318	263	82.70%	55	17.30%
25-East Carbon North							
Polling	505	159	146	121	82.88%	25	17.12%
Provisional	505	0	0	0	-	0	-
Absentee	505	3	3	3	100.00%	0	0.00%
Paper	505	5	4	3	75.00%	1	25.00%
Total	505	167	153	127	83.01%	26	16.99%
26-East Carbon South							
Polling	513	146	130	112	86.15%	18	13.85%
Provisional	513	0	0	0	-	0	-
Absentee	513	2	2	2	100.00%	0	0.00%
Paper	513	2	2	2	100.00%	0	0.00%
Total	513	150	134	116	86.57%	18	13.43%
27-Fairgrounds							
Polling	270	120	110	103	93.64%	7	6.36%
Provisional	270	5	4	4	100.00%	0	0.00%
Absentee	270	0	0	0	-	0	-
Paper	270	0	0	0	-	0	-
Total	270	125	114	107	93.86%	7	6.14%
30-Castle Heights North							
Polling	945	365	340	317	93.24%	23	6.76%
Provisional	945	5	4	3	75.00%	1	25.00%
Absentee	945	3	3	3	100.00%	0	0.00%
Paper	945	0	0	0	-	0	-
Total	945	373	347	323	93.08%	24	6.92%
31-Central Price							
Polling	782	225	204	178	87.25%	26	12.75%
Provisional	782	12	9	8	88.89%	1	11.11%
Absentee	782	5	3	3	100.00%	0	0.00%
Paper	782	0	0	0	-	0	-
Total	782	242	216	189	87.50%	27	12.50%
32-North East Price							
Polling	943	244	229	201	87.77%	28	12.23%
Provisional	943	12	10	7	70.00%	3	30.00%
Absentee	943	4	4	4	100.00%	0	0.00%
Paper	943	0	0	0	-	0	-
Total	943	260	243	212	87.24%	31	12.76%
33-North Price							
Polling	666	264	250	227	90.80%	23	9.20%
Provisional	666	6	5	4	80.00%	1	20.00%
Absentee	666	7	6	6	100.00%	0	0.00%
Paper	666	0	0	0	-	0	-
Total	666	277	261	237	90.80%	24	9.20%
34-Castle Heights							
Polling	868	287	267	227	85.02%	40	14.98%
Provisional	868	8	7	7	100.00%	0	0.00%
Absentee	868	6	6	6	100.00%	0	0.00%
Paper	868	0	0	0	-	0	-
Total	868	301	280	240	85.71%	40	14.29%
36-South County							
Polling	840	275	251	226	90.04%	25	9.96%
Provisional	840	4	3	3	100.00%	0	0.00%
Absentee	840	7	5	5	100.00%	0	0.00%
Paper	840	0	0	0	-	0	-
Total	840	286	259	234	90.35%	25	9.65%
37-Spring Glen							
Polling	1019	422	399	350	87.72%	49	12.28%
Provisional	1019	8	6	6	100.00%	0	0.00%
Absentee	1019	8	8	7	87.50%	1	12.50%
Paper	1019	0	0	0	-	0	-

Statement of Votes Cast
November 2, 2010
General Election
SOVC For Jurisdiction Wide, All Counters, All Races
Official Results

Date:11/18/10
Time:09:54:55
Page:72 of 99

HARMOND								
	Reg. Voters	Times Counted	Total Votes	YES		NO		
Total	1019	438	413	363	87.89%	50	12.11%	
38-Carbonville								
Polling	1038	334	310	268	86.45%	42	13.55%	
Provisional	1038	11	11	11	100.00%	0	0.00%	
Absentee	1038	4	4	3	75.00%	1	25.00%	
Paper	1038	0	0	0	-	0	-	
Total	1038	349	325	282	86.77%	43	13.23%	
39-Westwood								
Polling	753	320	293	265	90.44%	28	9.56%	
Provisional	753	8	7	7	100.00%	0	0.00%	
Absentee	753	13	13	12	92.31%	1	7.69%	
Paper	753	0	0	0	-	0	-	
Total	753	341	313	284	90.73%	29	9.27%	
40-Miller Creek Special								
Polling	295	101	86	64	74.42%	22	25.58%	
Provisional	295	3	3	2	66.67%	1	33.33%	
Absentee	295	3	3	3	100.00%	0	0.00%	
Paper	295	0	0	0	-	0	-	
Total	295	107	92	69	75.00%	23	25.00%	
Total								
Polling	15561	5205	4806	4180	86.97%	626	13.03%	
Provisional	15561	129	111	96	86.49%	15	13.51%	
Absentee	15561	92	86	81	94.19%	5	5.81%	
Paper	15561	23	21	15	71.43%	6	28.57%	
Total	15561	5449	5024	4372	87.02%	652	12.98%	

Statement of Votes Cast
November 2, 2010
General Election
SOVC For Jurisdiction Wide, All Counters, All Races
Official Results

Date:11/18/10
Time:09:54:55
Page:73 of 99

	THOMAS					
	Reg. Voters	Times Counted	Total Votes	YES	NO	
Jurisdiction Wide						
2-Scofield						
Polling	40	28	27	18 66.67%	9 33.33%	
Provisional	40	0	0	0 -	0 -	
Absentee	40	1	1	1 100.00%	0 0.00%	
Paper	40	0	0	0 -	0 -	
Total	40	29	28	19 67.86%	9 32.14%	
7-East Helper						
Polling	827	226	192	146 76.04%	46 23.96%	
Provisional	827	10	9	8 88.89%	1 11.11%	
Absentee	827	4	4	4 100.00%	0 0.00%	
Paper	827	1	1	1 100.00%	0 0.00%	
Total	827	241	206	159 77.18%	47 22.82%	
15-Wellington South						
Polling	590	215	190	167 87.89%	23 12.11%	
Provisional	590	2	2	2 100.00%	0 0.00%	
Absentee	590	2	2	1 50.00%	1 50.00%	
Paper	590	0	0	0 -	0 -	
Total	590	219	194	170 87.63%	24 12.37%	
16-Indian Hills						
Polling	423	78	76	63 82.89%	13 17.11%	
Provisional	423	0	0	0 -	0 -	
Absentee	423	1	1	1 100.00%	0 0.00%	
Paper	423	0	0	0 -	0 -	
Total	423	79	77	64 83.12%	13 16.88%	
17-East Price						
Polling	1021	254	220	189 85.91%	31 14.09%	
Provisional	1021	13	11	9 81.82%	2 18.18%	
Absentee	1021	1	1	1 100.00%	0 0.00%	
Paper	1021	0	0	0 -	0 -	
Total	1021	268	232	199 85.78%	33 14.22%	
18-South Price						
Polling	723	218	202	170 84.16%	32 15.84%	
Provisional	723	4	4	4 100.00%	0 0.00%	
Absentee	723	2	2	2 100.00%	0 0.00%	
Paper	723	11	11	6 54.55%	5 45.45%	
Total	723	235	219	182 83.11%	37 16.89%	
19-Wellington North						
Polling	578	199	180	149 82.78%	31 17.22%	
Provisional	578	0	0	0 -	0 -	
Absentee	578	7	7	7 100.00%	0 0.00%	
Paper	578	0	0	0 -	0 -	
Total	578	206	187	156 83.42%	31 16.58%	
20-Sunnyside						
Polling	281	81	70	58 82.86%	12 17.14%	
Provisional	281	1	0	0 -	0 -	
Absentee	281	1	1	1 100.00%	0 0.00%	
Paper	281	4	3	3 100.00%	0 0.00%	
Total	281	87	74	62 83.78%	12 16.22%	
21-West Helper						
Polling	891	329	296	249 84.12%	47 15.88%	
Provisional	891	3	2	1 50.00%	1 50.00%	
Absentee	891	6	5	5 100.00%	0 0.00%	
Paper	891	0	0	0 -	0 -	
Total	891	338	303	255 84.16%	48 15.84%	
22-East County						
Polling	750	315	294	240 81.63%	54 18.37%	
Provisional	750	14	12	8 66.67%	4 33.33%	
Absentee	750	2	2	2 100.00%	0 0.00%	
Paper	750	0	0	0 -	0 -	

Statement of Votes Cast
November 2, 2010
General Election
SOVC For Jurisdiction Wide, All Counters, All Races
Official Results

Date:11/18/10
Time:09:54:55
Page:74 of 99

	THOMAS							
	Reg. Voters	Times Counted	Total Votes	YES		NO		
Total	750	331	308	250	81.17%	58	18.83%	
25-East Carbon North								
Polling	505	159	142	125	88.03%	17	11.97%	
Provisional	505	0	0	0	-	0	-	
Absentee	505	3	3	3	100.00%	0	0.00%	
Paper	505	5	5	5	100.00%	0	0.00%	
Total	505	167	150	133	88.67%	17	11.33%	
26-East Carbon South								
Polling	513	146	126	108	85.71%	18	14.29%	
Provisional	513	0	0	0	-	0	-	
Absentee	513	2	2	2	100.00%	0	0.00%	
Paper	513	2	2	1	50.00%	1	50.00%	
Total	513	150	130	111	85.38%	19	14.62%	
27-Fairgrounds								
Polling	270	120	111	95	85.59%	16	14.41%	
Provisional	270	5	4	4	100.00%	0	0.00%	
Absentee	270	0	0	0	-	0	-	
Paper	270	0	0	0	-	0	-	
Total	270	125	115	99	86.09%	16	13.91%	
30-Castle Heights North								
Polling	945	365	316	285	90.19%	31	9.81%	
Provisional	945	5	4	3	75.00%	1	25.00%	
Absentee	945	3	3	2	66.67%	1	33.33%	
Paper	945	0	0	0	-	0	-	
Total	945	373	323	290	89.78%	33	10.22%	
31-Central Price								
Polling	782	225	203	175	86.21%	28	13.79%	
Provisional	782	12	8	7	87.50%	1	12.50%	
Absentee	782	5	3	3	100.00%	0	0.00%	
Paper	782	0	0	0	-	0	-	
Total	782	242	214	185	86.45%	29	13.55%	
32-North East Price								
Polling	943	244	218	183	83.94%	35	16.06%	
Provisional	943	12	10	8	80.00%	2	20.00%	
Absentee	943	4	4	4	100.00%	0	0.00%	
Paper	943	0	0	0	-	0	-	
Total	943	260	232	195	84.05%	37	15.95%	
33-North Price								
Polling	666	264	243	210	86.42%	33	13.58%	
Provisional	666	6	5	4	80.00%	1	20.00%	
Absentee	666	7	6	5	83.33%	1	16.67%	
Paper	666	0	0	0	-	0	-	
Total	666	277	254	219	86.22%	35	13.78%	
34-Castle Heights								
Polling	868	287	261	221	84.67%	40	15.33%	
Provisional	868	8	7	6	85.71%	1	14.29%	
Absentee	868	6	6	5	83.33%	1	16.67%	
Paper	868	0	0	0	-	0	-	
Total	868	301	274	232	84.67%	42	15.33%	
36-South County								
Polling	840	275	239	203	84.94%	36	15.06%	
Provisional	840	4	3	3	100.00%	0	0.00%	
Absentee	840	7	5	5	100.00%	0	0.00%	
Paper	840	0	0	0	-	0	-	
Total	840	286	247	211	85.43%	36	14.57%	
37-Spring Glen								
Polling	1019	422	393	336	85.50%	57	14.50%	
Provisional	1019	8	5	4	80.00%	1	20.00%	
Absentee	1019	8	8	7	87.50%	1	12.50%	
Paper	1019	0	0	0	-	0	-	

Statement of Votes Cast
November 2, 2010
General Election
SOVC For Jurisdiction Wide, All Counters, All Races
Official Results

Date:11/18/10
Time:09:54:55
Page:75 of 99

THOMAS								
	Reg. Voters	Times Counted	Total Votes	YES		NO		
Total	1019	438	406	347	85.47%	59	14.53%	
38-Carbonville								
Polling	1038	334	309	257	83.17%	52	16.83%	
Provisional	1038	11	11	10	90.91%	1	9.09%	
Absentee	1038	4	4	3	75.00%	1	25.00%	
Paper	1038	0	0	0	-	0	-	
Total	1038	349	324	270	83.33%	54	16.67%	
39-Westwood								
Polling	753	320	294	256	87.07%	38	12.93%	
Provisional	753	8	7	7	100.00%	0	0.00%	
Absentee	753	13	12	12	100.00%	0	0.00%	
Paper	753	0	0	0	-	0	-	
Total	753	341	313	275	87.86%	38	12.14%	
40-Miller Creek Special								
Polling	295	101	88	66	75.00%	22	25.00%	
Provisional	295	3	3	2	66.67%	1	33.33%	
Absentee	295	3	3	3	100.00%	0	0.00%	
Paper	295	0	0	0	-	0	-	
Total	295	107	94	71	75.53%	23	24.47%	
Total								
Polling	15561	5205	4690	3969	84.63%	721	15.37%	
Provisional	15561	129	107	90	84.11%	17	15.89%	
Absentee	15561	92	85	79	92.94%	6	7.06%	
Paper	15561	23	22	16	72.73%	6	27.27%	
Total	15561	5449	4904	4154	84.71%	750	15.29%	

Statement of Votes Cast
November 2, 2010
General Election
SOVC For Jurisdiction Wide, All Counters, All Races
Official Results

Date:11/18/10
Time:09:54:55
Page:76 of 99

STORRS-COUNTY							
	Reg. Voters	Times Counted	Total Votes	YES		NO	
Jurisdiction Wide							
2-Scofield							
Polling	40	28	27	14	51.85%	13	48.15%
Provisional	40	0	0	0	-	0	-
Absentee	40	1	1	1	100.00%	0	0.00%
Paper	40	0	0	0	-	0	-
Total	40	29	28	15	53.57%	13	46.43%
7-East Helper							
Polling	827	226	197	139	70.56%	58	29.44%
Provisional	827	10	10	6	60.00%	4	40.00%
Absentee	827	4	4	4	100.00%	0	0.00%
Paper	827	1	1	1	100.00%	0	0.00%
Total	827	241	212	150	70.75%	62	29.25%
15-Wellington South							
Polling	590	215	200	153	76.50%	47	23.50%
Provisional	590	2	2	0	0.00%	2	100.00%
Absentee	590	2	2	1	50.00%	1	50.00%
Paper	590	0	0	0	-	0	-
Total	590	219	204	154	75.49%	50	24.51%
16-Indian Hills							
Polling	423	78	78	52	66.67%	26	33.33%
Provisional	423	0	0	0	-	0	-
Absentee	423	1	1	1	100.00%	0	0.00%
Paper	423	0	0	0	-	0	-
Total	423	79	79	53	67.09%	26	32.91%
17-East Price							
Polling	1021	254	229	174	75.98%	55	24.02%
Provisional	1021	13	12	10	83.33%	2	16.67%
Absentee	1021	1	1	1	100.00%	0	0.00%
Paper	1021	0	0	0	-	0	-
Total	1021	268	242	185	76.45%	57	23.55%
18-South Price							
Polling	723	218	211	159	75.36%	52	24.64%
Provisional	723	4	4	4	100.00%	0	0.00%
Absentee	723	2	2	2	100.00%	0	0.00%
Paper	723	11	11	6	54.55%	5	45.45%
Total	723	235	228	171	75.00%	57	25.00%
19-Wellington North							
Polling	578	199	186	143	76.88%	43	23.12%
Provisional	578	0	0	0	-	0	-
Absentee	578	7	7	7	100.00%	0	0.00%
Paper	578	0	0	0	-	0	-
Total	578	206	193	150	77.72%	43	22.28%
20-Sunnyside							
Polling	281	81	73	51	69.86%	22	30.14%
Provisional	281	1	0	0	-	0	-
Absentee	281	1	1	0	0.00%	1	100.00%
Paper	281	4	3	3	100.00%	0	0.00%
Total	281	87	77	54	70.13%	23	29.87%
21-West Helper							
Polling	891	329	301	234	77.74%	67	22.26%
Provisional	891	3	2	1	50.00%	1	50.00%
Absentee	891	6	6	5	83.33%	1	16.67%
Paper	891	0	0	0	-	0	-
Total	891	338	309	240	77.67%	69	22.33%
22-East County							
Polling	750	315	304	215	70.72%	89	29.28%
Provisional	750	14	14	7	50.00%	7	50.00%
Absentee	750	2	2	2	100.00%	0	0.00%
Paper	750	0	0	0	-	0	-

Statement of Votes Cast
November 2, 2010
General Election
SOVC For Jurisdiction Wide, All Counters, All Races
Official Results

Date:11/18/10
Time:09:54:56
Page:77 of 99

STORRS-COUNTY								
	Reg. Voters	Times Counted	Total Votes	YES		NO		
Total	750	331	320	224	70.00%	96	30.00%	
25-East Carbon North								
Polling	505	159	146	115	78.77%	31	21.23%	
Provisional	505	0	0	0	-	0	-	
Absentee	505	3	3	3	100.00%	0	0.00%	
Paper	505	5	5	4	80.00%	1	20.00%	
Total	505	167	154	122	79.22%	32	20.78%	
26-East Carbon South								
Polling	513	146	128	104	81.25%	24	18.75%	
Provisional	513	0	0	0	-	0	-	
Absentee	513	2	2	2	100.00%	0	0.00%	
Paper	513	2	2	1	50.00%	1	50.00%	
Total	513	150	132	107	81.06%	25	18.94%	
27-Fairgrounds								
Polling	270	120	112	84	75.00%	28	25.00%	
Provisional	270	5	4	3	75.00%	1	25.00%	
Absentee	270	0	0	0	-	0	-	
Paper	270	0	0	0	-	0	-	
Total	270	125	116	87	75.00%	29	25.00%	
30-Castle Heights North								
Polling	945	365	334	276	82.63%	58	17.37%	
Provisional	945	5	4	3	75.00%	1	25.00%	
Absentee	945	3	3	3	100.00%	0	0.00%	
Paper	945	0	0	0	-	0	-	
Total	945	373	341	282	82.70%	59	17.30%	
31-Central Price								
Polling	782	225	211	179	84.83%	32	15.17%	
Provisional	782	12	9	8	88.89%	1	11.11%	
Absentee	782	5	3	3	100.00%	0	0.00%	
Paper	782	0	0	0	-	0	-	
Total	782	242	223	190	85.20%	33	14.80%	
32-North East Price								
Polling	943	244	228	175	76.75%	53	23.25%	
Provisional	943	12	10	6	60.00%	4	40.00%	
Absentee	943	4	4	4	100.00%	0	0.00%	
Paper	943	0	0	0	-	0	-	
Total	943	260	242	185	76.45%	57	23.55%	
33-North Price								
Polling	666	264	251	204	81.27%	47	18.73%	
Provisional	666	6	5	3	60.00%	2	40.00%	
Absentee	666	7	7	4	57.14%	3	42.86%	
Paper	666	0	0	0	-	0	-	
Total	666	277	263	211	80.23%	52	19.77%	
34-Castle Heights								
Polling	868	287	270	221	81.85%	49	18.15%	
Provisional	868	8	7	7	100.00%	0	0.00%	
Absentee	868	6	6	4	66.67%	2	33.33%	
Paper	868	0	0	0	-	0	-	
Total	868	301	283	232	81.98%	51	18.02%	
36-South County								
Polling	840	275	251	204	81.27%	47	18.73%	
Provisional	840	4	3	2	66.67%	1	33.33%	
Absentee	840	7	6	4	66.67%	2	33.33%	
Paper	840	0	0	0	-	0	-	
Total	840	286	260	210	80.77%	50	19.23%	
37-Spring Glen								
Polling	1019	422	400	320	80.00%	80	20.00%	
Provisional	1019	8	6	6	100.00%	0	0.00%	
Absentee	1019	8	8	7	87.50%	1	12.50%	
Paper	1019	0	0	0	-	0	-	

Statement of Votes Cast

November 2, 2010

General Election

SOVC For Jurisdiction Wide, All Counters, All Races

Official Results

Date:11/18/10

Time:09:54:56

Page:78 of 99

STORRS-COUNTY								
	Reg. Voters	Times Counted	Total Votes	YES		NO		
Total	1019	438	414	333	80.43%	81	19.57%	
38-Carbonville								
Polling	1038	334	315	216	68.57%	99	31.43%	
Provisional	1038	11	11	11	100.00%	0	0.00%	
Absentee	1038	4	4	3	75.00%	1	25.00%	
Paper	1038	0	0	0	-	0	-	
Total	1038	349	330	230	69.70%	100	30.30%	
39-Westwood								
Polling	753	320	299	244	81.61%	55	18.39%	
Provisional	753	8	7	7	100.00%	0	0.00%	
Absentee	753	13	12	11	91.67%	1	8.33%	
Paper	753	0	0	0	-	0	-	
Total	753	341	318	262	82.39%	56	17.61%	
40-Miller Creek Special								
Polling	295	101	94	60	63.83%	34	36.17%	
Provisional	295	3	3	2	66.67%	1	33.33%	
Absentee	295	3	3	3	100.00%	0	0.00%	
Paper	295	0	0	0	-	0	-	
Total	295	107	100	65	65.00%	35	35.00%	
Total								
Polling	15561	5205	4845	3736	77.11%	1109	22.89%	
Provisional	15561	129	113	86	76.11%	27	23.89%	
Absentee	15561	92	88	75	85.23%	13	14.77%	
Paper	15561	23	22	15	68.18%	7	31.82%	
Total	15561	5449	5068	3912	77.19%	1156	22.81%	

Statement of Votes Cast
November 2, 2010
General Election
SOVC For Jurisdiction Wide, All Counters, All Races
Official Results

Date:11/18/10
Time:09:54:56
Page:79 of 99

STORRS-WELLINGTON							
	Reg. Voters	Times Counted	Total Votes	YES		NO	
Jurisdiction Wide							
2-Scofield							
Polling	40	28	26	16	61.54%	10	38.46%
Provisional	40	0	0	0	-	0	-
Absentee	40	1	1	1	100.00%	0	0.00%
Paper	40	0	0	0	-	0	-
Total	40	29	27	17	62.96%	10	37.04%
7-East Helper							
Polling	827	226	194	139	71.65%	55	28.35%
Provisional	827	10	10	6	60.00%	4	40.00%
Absentee	827	4	4	4	100.00%	0	0.00%
Paper	827	1	1	1	100.00%	0	0.00%
Total	827	241	209	150	71.77%	59	28.23%
15-Wellington South							
Polling	590	215	199	152	76.38%	47	23.62%
Provisional	590	2	2	0	0.00%	2	100.00%
Absentee	590	2	2	1	50.00%	1	50.00%
Paper	590	0	0	0	-	0	-
Total	590	219	203	153	75.37%	50	24.63%
16-Indian Hills							
Polling	423	78	75	49	65.33%	26	34.67%
Provisional	423	0	0	0	-	0	-
Absentee	423	1	1	1	100.00%	0	0.00%
Paper	423	0	0	0	-	0	-
Total	423	79	76	50	65.79%	26	34.21%
17-East Price							
Polling	1021	254	225	167	74.22%	58	25.78%
Provisional	1021	13	12	10	83.33%	2	16.67%
Absentee	1021	1	1	1	100.00%	0	0.00%
Paper	1021	0	0	0	-	0	-
Total	1021	268	238	178	74.79%	60	25.21%
18-South Price							
Polling	723	218	203	154	75.86%	49	24.14%
Provisional	723	4	4	4	100.00%	0	0.00%
Absentee	723	2	2	2	100.00%	0	0.00%
Paper	723	11	10	5	50.00%	5	50.00%
Total	723	235	219	165	75.34%	54	24.66%
19-Wellington North							
Polling	578	199	188	141	75.00%	47	25.00%
Provisional	578	0	0	0	-	0	-
Absentee	578	7	7	7	100.00%	0	0.00%
Paper	578	0	0	0	-	0	-
Total	578	206	195	148	75.90%	47	24.10%
20-Sunnyside							
Polling	281	81	72	52	72.22%	20	27.78%
Provisional	281	1	0	0	-	0	-
Absentee	281	1	1	0	0.00%	1	100.00%
Paper	281	4	3	3	100.00%	0	0.00%
Total	281	87	76	55	72.37%	21	27.63%
21-West Helper							
Polling	891	329	296	227	76.69%	69	23.31%
Provisional	891	3	2	1	50.00%	1	50.00%
Absentee	891	6	5	4	80.00%	1	20.00%
Paper	891	0	0	0	-	0	-
Total	891	338	303	232	76.57%	71	23.43%
22-East County							
Polling	750	315	302	212	70.20%	90	29.80%
Provisional	750	14	14	8	57.14%	6	42.86%
Absentee	750	2	2	2	100.00%	0	0.00%
Paper	750	0	0	0	-	0	-

Statement of Votes Cast
November 2, 2010
General Election
SOVC For Jurisdiction Wide, All Counters, All Races
Official Results

Date:11/18/10
Time:09:54:56
Page:80 of 99

STORRS-WELLINGTON									
	Reg. Voters	Times Counted	Total Votes	YES		NO			
Total	750	331	318	222	69.81%	96	30.19%		
25-East Carbon North									
Polling	505	159	141	116	82.27%	25	17.73%		
Provisional	505	0	0	0	-	0	-		
Absentee	505	3	2	2	100.00%	0	0.00%		
Paper	505	5	5	2	40.00%	3	60.00%		
Total	505	167	148	120	81.08%	28	18.92%		
26-East Carbon South									
Polling	513	146	128	97	75.78%	31	24.22%		
Provisional	513	0	0	0	-	0	-		
Absentee	513	2	2	2	100.00%	0	0.00%		
Paper	513	2	2	1	50.00%	1	50.00%		
Total	513	150	132	100	75.76%	32	24.24%		
27-Fairgrounds									
Polling	270	120	110	83	75.45%	27	24.55%		
Provisional	270	5	4	3	75.00%	1	25.00%		
Absentee	270	0	0	0	-	0	-		
Paper	270	0	0	0	-	0	-		
Total	270	125	114	86	75.44%	28	24.56%		
30-Castle Heights North									
Polling	945	365	326	269	82.52%	57	17.48%		
Provisional	945	5	4	3	75.00%	1	25.00%		
Absentee	945	3	3	3	100.00%	0	0.00%		
Paper	945	0	0	0	-	0	-		
Total	945	373	333	275	82.58%	58	17.42%		
31-Central Price									
Polling	782	225	208	172	82.69%	36	17.31%		
Provisional	782	12	8	7	87.50%	1	12.50%		
Absentee	782	5	3	3	100.00%	0	0.00%		
Paper	782	0	0	0	-	0	-		
Total	782	242	219	182	83.11%	37	16.89%		
32-North East Price									
Polling	943	244	218	168	77.06%	50	22.94%		
Provisional	943	12	10	6	60.00%	4	40.00%		
Absentee	943	4	4	4	100.00%	0	0.00%		
Paper	943	0	0	0	-	0	-		
Total	943	260	232	178	76.72%	54	23.28%		
33-North Price									
Polling	666	264	243	195	80.25%	48	19.75%		
Provisional	666	6	5	4	80.00%	1	20.00%		
Absentee	666	7	7	6	85.71%	1	14.29%		
Paper	666	0	0	0	-	0	-		
Total	666	277	255	205	80.39%	50	19.61%		
34-Castle Heights									
Polling	868	287	267	219	82.02%	48	17.98%		
Provisional	868	8	8	6	75.00%	2	25.00%		
Absentee	868	6	6	4	66.67%	2	33.33%		
Paper	868	0	0	0	-	0	-		
Total	868	301	281	229	81.49%	52	18.51%		
36-South County									
Polling	840	275	246	197	80.08%	49	19.92%		
Provisional	840	4	3	2	66.67%	1	33.33%		
Absentee	840	7	6	4	66.67%	2	33.33%		
Paper	840	0	0	0	-	0	-		
Total	840	286	255	203	79.61%	52	20.39%		
37-Spring Glen									
Polling	1019	422	391	315	80.56%	76	19.44%		
Provisional	1019	8	6	6	100.00%	0	0.00%		
Absentee	1019	8	8	7	87.50%	1	12.50%		
Paper	1019	0	0	0	-	0	-		

Statement of Votes Cast

November 2, 2010

General Election

SOVC For Jurisdiction Wide, All Counters, All Races

Official Results

Date:11/18/10

Time:09:54:56

Page:81 of 99

STORRS-WELLINGTON								
	Reg. Voters	Times Counted	Total Votes	YES		NO		
Total	1019	438	405	328	80.99%	77	19.01%	
38-Carbonville								
Polling	1038	334	307	210	68.40%	97	31.60%	
Provisional	1038	11	11	11	100.00%	0	0.00%	
Absentee	1038	4	4	2	50.00%	2	50.00%	
Paper	1038	0	0	0	-	0	-	
Total	1038	349	322	223	69.25%	99	30.75%	
39-Westwood								
Polling	753	320	297	242	81.48%	55	18.52%	
Provisional	753	8	7	7	100.00%	0	0.00%	
Absentee	753	13	12	11	91.67%	1	8.33%	
Paper	753	0	0	0	-	0	-	
Total	753	341	316	260	82.28%	56	17.72%	
40-Miller Creek Special								
Polling	295	101	93	60	64.52%	33	35.48%	
Provisional	295	3	3	2	66.67%	1	33.33%	
Absentee	295	3	3	3	100.00%	0	0.00%	
Paper	295	0	0	0	-	0	-	
Total	295	107	99	65	65.66%	34	34.34%	
Total								
Polling	15561	5205	4755	3652	76.80%	1103	23.20%	
Provisional	15561	129	113	86	76.11%	27	23.89%	
Absentee	15561	92	86	74	86.05%	12	13.95%	
Paper	15561	23	21	12	57.14%	9	42.86%	
Total	15561	5449	4975	3824	76.86%	1151	23.14%	

Statement of Votes Cast
November 2, 2010
General Election
SOVC For Jurisdiction Wide, All Counters, All Races
Official Results

Date:11/18/10
Time:09:54:56
Page:82 of 99

MURDOCK-E.C.								
	Reg. Voters	Times Counted	Total Votes	YES		NO		
Jurisdiction Wide								
2-Scofield								
Polling	40	28	23	13	56.52%	10	43.48%	
Provisional	40	0	0	0	-	0	-	
Absentee	40	1	1	1	100.00%	0	0.00%	
Paper	40	0	0	0	-	0	-	
Total	40	29	24	14	58.33%	10	41.67%	
7-East Helper								
Polling	827	226	200	158	79.00%	42	21.00%	
Provisional	827	10	9	7	77.78%	2	22.22%	
Absentee	827	4	4	4	100.00%	0	0.00%	
Paper	827	1	1	1	100.00%	0	0.00%	
Total	827	241	214	170	79.44%	44	20.56%	
15-Wellington South								
Polling	590	215	192	167	86.98%	25	13.02%	
Provisional	590	2	2	2	100.00%	0	0.00%	
Absentee	590	2	2	1	50.00%	1	50.00%	
Paper	590	0	0	0	-	0	-	
Total	590	219	196	170	86.73%	26	13.27%	
16-Indian Hills								
Polling	423	78	75	60	80.00%	15	20.00%	
Provisional	423	0	0	0	-	0	-	
Absentee	423	1	1	1	100.00%	0	0.00%	
Paper	423	0	0	0	-	0	-	
Total	423	79	76	61	80.26%	15	19.74%	
17-East Price								
Polling	1021	254	219	187	85.39%	32	14.61%	
Provisional	1021	13	10	8	80.00%	2	20.00%	
Absentee	1021	1	1	1	100.00%	0	0.00%	
Paper	1021	0	0	0	-	0	-	
Total	1021	268	230	196	85.22%	34	14.78%	
18-South Price								
Polling	723	218	204	173	84.80%	31	15.20%	
Provisional	723	4	4	3	75.00%	1	25.00%	
Absentee	723	2	2	2	100.00%	0	0.00%	
Paper	723	11	10	7	70.00%	3	30.00%	
Total	723	235	220	185	84.09%	35	15.91%	
19-Wellington North								
Polling	578	199	175	148	84.57%	27	15.43%	
Provisional	578	0	0	0	-	0	-	
Absentee	578	7	7	7	100.00%	0	0.00%	
Paper	578	0	0	0	-	0	-	
Total	578	206	182	155	85.16%	27	14.84%	
20-Sunnyside								
Polling	281	81	74	54	72.97%	20	27.03%	
Provisional	281	1	0	0	-	0	-	
Absentee	281	1	1	1	100.00%	0	0.00%	
Paper	281	4	3	3	100.00%	0	0.00%	
Total	281	87	78	58	74.36%	20	25.64%	
21-West Helper								
Polling	891	329	302	255	84.44%	47	15.56%	
Provisional	891	3	3	2	66.67%	1	33.33%	
Absentee	891	6	5	5	100.00%	0	0.00%	
Paper	891	0	0	0	-	0	-	
Total	891	338	310	262	84.52%	48	15.48%	
22-East County								
Polling	750	315	288	242	84.03%	46	15.97%	
Provisional	750	14	13	10	76.92%	3	23.08%	
Absentee	750	2	2	2	100.00%	0	0.00%	
Paper	750	0	0	0	-	0	-	

Statement of Votes Cast
November 2, 2010
General Election
SOVC For Jurisdiction Wide, All Counters, All Races
Official Results

Date:11/18/10
Time:09:54:56
Page:83 of 99

MURDOCK-E.C.								
	Reg. Voters	Times Counted	Total Votes	YES		NO		
Total	750	331	303	254	83.83%	49	16.17%	
25-East Carbon North								
Polling	505	159	146	112	76.71%	34	23.29%	
Provisional	505	0	0	0	-	0	-	
Absentee	505	3	2	1	50.00%	1	50.00%	
Paper	505	5	4	4	100.00%	0	0.00%	
Total	505	167	152	117	76.97%	35	23.03%	
26-East Carbon South								
Polling	513	146	131	101	77.10%	30	22.90%	
Provisional	513	0	0	0	-	0	-	
Absentee	513	2	2	2	100.00%	0	0.00%	
Paper	513	2	2	2	100.00%	0	0.00%	
Total	513	150	135	105	77.78%	30	22.22%	
27-Fairgrounds								
Polling	270	120	105	90	85.71%	15	14.29%	
Provisional	270	5	4	4	100.00%	0	0.00%	
Absentee	270	0	0	0	-	0	-	
Paper	270	0	0	0	-	0	-	
Total	270	125	109	94	86.24%	15	13.76%	
30-Castle Heights North								
Polling	945	365	309	268	86.73%	41	13.27%	
Provisional	945	5	4	3	75.00%	1	25.00%	
Absentee	945	3	3	2	66.67%	1	33.33%	
Paper	945	0	0	0	-	0	-	
Total	945	373	316	273	86.39%	43	13.61%	
31-Central Price								
Polling	782	225	203	171	84.24%	32	15.76%	
Provisional	782	12	9	9	100.00%	0	0.00%	
Absentee	782	5	2	2	100.00%	0	0.00%	
Paper	782	0	0	0	-	0	-	
Total	782	242	214	182	85.05%	32	14.95%	
32-North East Price								
Polling	943	244	212	178	83.96%	34	16.04%	
Provisional	943	12	10	8	80.00%	2	20.00%	
Absentee	943	4	4	4	100.00%	0	0.00%	
Paper	943	0	0	0	-	0	-	
Total	943	260	226	190	84.07%	36	15.93%	
33-North Price								
Polling	666	264	233	202	86.70%	31	13.30%	
Provisional	666	6	5	4	80.00%	1	20.00%	
Absentee	666	7	6	3	50.00%	3	50.00%	
Paper	666	0	0	0	-	0	-	
Total	666	277	244	209	85.66%	35	14.34%	
34-Castle Heights								
Polling	868	287	260	222	85.38%	38	14.62%	
Provisional	868	8	8	6	75.00%	2	25.00%	
Absentee	868	6	6	3	50.00%	3	50.00%	
Paper	868	0	0	0	-	0	-	
Total	868	301	274	231	84.31%	43	15.69%	
36-South County								
Polling	840	275	240	211	87.92%	29	12.08%	
Provisional	840	4	3	3	100.00%	0	0.00%	
Absentee	840	7	6	4	66.67%	2	33.33%	
Paper	840	0	0	0	-	0	-	
Total	840	286	249	218	87.55%	31	12.45%	
37-Spring Glen								
Polling	1019	422	392	334	85.20%	58	14.80%	
Provisional	1019	8	6	5	83.33%	1	16.67%	
Absentee	1019	8	7	5	71.43%	2	28.57%	
Paper	1019	0	0	0	-	0	-	

Statement of Votes Cast
November 2, 2010
General Election
SOVC For Jurisdiction Wide, All Counters, All Races
Official Results

Date:11/18/10
Time:09:54:56
Page:84 of 99

MURDOCK-E.C.								
	Reg. Voters	Times Counted	Total Votes	YES		NO		
Total	1019	438	405	344	84.94%	61	15.06%	
38-Carbonville								
Polling	1038	334	302	249	82.45%	53	17.55%	
Provisional	1038	11	11	11	100.00%	0	0.00%	
Absentee	1038	4	4	2	50.00%	2	50.00%	
Paper	1038	0	0	0	-	0	-	
Total	1038	349	317	262	82.65%	55	17.35%	
39-Westwood								
Polling	753	320	292	248	84.93%	44	15.07%	
Provisional	753	8	7	7	100.00%	0	0.00%	
Absentee	753	13	12	11	91.67%	1	8.33%	
Paper	753	0	0	0	-	0	-	
Total	753	341	311	266	85.53%	45	14.47%	
40-Miller Creek Special								
Polling	295	101	90	71	78.89%	19	21.11%	
Provisional	295	3	3	2	66.67%	1	33.33%	
Absentee	295	3	3	3	100.00%	0	0.00%	
Paper	295	0	0	0	-	0	-	
Total	295	107	96	76	79.17%	20	20.83%	
Total								
Polling	15561	5205	4667	3914	83.87%	753	16.13%	
Provisional	15561	129	111	94	84.68%	17	15.32%	
Absentee	15561	92	83	67	80.72%	16	19.28%	
Paper	15561	23	20	17	85.00%	3	15.00%	
Total	15561	5449	4881	4092	83.84%	789	16.16%	

Statement of Votes Cast
November 2, 2010
General Election
SOVC For Jurisdiction Wide, All Counters, All Races
Official Results

Date:11/18/10
Time:09:54:56
Page:85 of 99

MURDOCK-HELPER							
	Reg. Voters	Times Counted	Total Votes	YES		NO	
Jurisdiction Wide							
2-Scofield							
Polling	40	28	23	14	60.87%	9	39.13%
Provisional	40	0	0	0	-	0	-
Absentee	40	1	1	1	100.00%	0	0.00%
Paper	40	0	0	0	-	0	-
Total	40	29	24	15	62.50%	9	37.50%
7-East Helper							
Polling	827	226	204	156	76.47%	48	23.53%
Provisional	827	10	9	7	77.78%	2	22.22%
Absentee	827	4	4	4	100.00%	0	0.00%
Paper	827	1	1	1	100.00%	0	0.00%
Total	827	241	218	168	77.06%	50	22.94%
15-Wellington South							
Polling	590	215	191	165	86.39%	26	13.61%
Provisional	590	2	2	2	100.00%	0	0.00%
Absentee	590	2	2	1	50.00%	1	50.00%
Paper	590	0	0	0	-	0	-
Total	590	219	195	168	86.15%	27	13.85%
16-Indian Hills							
Polling	423	78	75	57	76.00%	18	24.00%
Provisional	423	0	0	0	-	0	-
Absentee	423	1	1	1	100.00%	0	0.00%
Paper	423	0	0	0	-	0	-
Total	423	79	76	58	76.32%	18	23.68%
17-East Price							
Polling	1021	254	220	187	85.00%	33	15.00%
Provisional	1021	13	10	8	80.00%	2	20.00%
Absentee	1021	1	1	1	100.00%	0	0.00%
Paper	1021	0	0	0	-	0	-
Total	1021	268	231	196	84.85%	35	15.15%
18-South Price							
Polling	723	218	198	165	83.33%	33	16.67%
Provisional	723	4	4	3	75.00%	1	25.00%
Absentee	723	2	2	2	100.00%	0	0.00%
Paper	723	11	10	7	70.00%	3	30.00%
Total	723	235	214	177	82.71%	37	17.29%
19-Wellington North							
Polling	578	199	176	148	84.09%	28	15.91%
Provisional	578	0	0	0	-	0	-
Absentee	578	7	7	7	100.00%	0	0.00%
Paper	578	0	0	0	-	0	-
Total	578	206	183	155	84.70%	28	15.30%
20-Sunnyside							
Polling	281	81	73	54	73.97%	19	26.03%
Provisional	281	1	0	0	-	0	-
Absentee	281	1	1	1	100.00%	0	0.00%
Paper	281	4	3	3	100.00%	0	0.00%
Total	281	87	77	58	75.32%	19	24.68%
21-West Helper							
Polling	891	329	307	252	82.08%	55	17.92%
Provisional	891	3	3	2	66.67%	1	33.33%
Absentee	891	6	6	6	100.00%	0	0.00%
Paper	891	0	0	0	-	0	-
Total	891	338	316	260	82.28%	56	17.72%
22-East County							
Polling	750	315	289	238	82.35%	51	17.65%
Provisional	750	14	13	10	76.92%	3	23.08%
Absentee	750	2	2	2	100.00%	0	0.00%
Paper	750	0	0	0	-	0	-

Statement of Votes Cast
November 2, 2010
General Election
SOVC For Jurisdiction Wide, All Counters, All Races
Official Results

Date:11/18/10
Time:09:54:56
Page:86 of 99

MURDOCK-HELPER								
	Reg. Voters	Times Counted	Total Votes	YES		NO		
Total	750	331	304	250	82.24%	54	17.76%	
25-East Carbon North								
Polling	505	159	142	111	78.17%	31	21.83%	
Provisional	505	0	0	0	-	0	-	
Absentee	505	3	3	3	100.00%	0	0.00%	
Paper	505	5	4	4	100.00%	0	0.00%	
Total	505	167	149	118	79.19%	31	20.81%	
26-East Carbon South								
Polling	513	146	126	100	79.37%	26	20.63%	
Provisional	513	0	0	0	-	0	-	
Absentee	513	2	2	2	100.00%	0	0.00%	
Paper	513	2	2	2	100.00%	0	0.00%	
Total	513	150	130	104	80.00%	26	20.00%	
27-Fairgrounds								
Polling	270	120	103	87	84.47%	16	15.53%	
Provisional	270	5	4	4	100.00%	0	0.00%	
Absentee	270	0	0	0	-	0	-	
Paper	270	0	0	0	-	0	-	
Total	270	125	107	91	85.05%	16	14.95%	
30-Castle Heights North								
Polling	945	365	313	272	86.90%	41	13.10%	
Provisional	945	5	4	3	75.00%	1	25.00%	
Absentee	945	3	3	2	66.67%	1	33.33%	
Paper	945	0	0	0	-	0	-	
Total	945	373	320	277	86.56%	43	13.44%	
31-Central Price								
Polling	782	225	202	170	84.16%	32	15.84%	
Provisional	782	12	8	7	87.50%	1	12.50%	
Absentee	782	5	3	3	100.00%	0	0.00%	
Paper	782	0	0	0	-	0	-	
Total	782	242	213	180	84.51%	33	15.49%	
32-North East Price								
Polling	943	244	212	177	83.49%	35	16.51%	
Provisional	943	12	10	8	80.00%	2	20.00%	
Absentee	943	4	4	4	100.00%	0	0.00%	
Paper	943	0	0	0	-	0	-	
Total	943	260	226	189	83.63%	37	16.37%	
33-North Price								
Polling	666	264	235	200	85.11%	35	14.89%	
Provisional	666	6	5	4	80.00%	1	20.00%	
Absentee	666	7	6	3	50.00%	3	50.00%	
Paper	666	0	0	0	-	0	-	
Total	666	277	246	207	84.15%	39	15.85%	
34-Castle Heights								
Polling	868	287	260	221	85.00%	39	15.00%	
Provisional	868	8	8	6	75.00%	2	25.00%	
Absentee	868	6	6	2	33.33%	4	66.67%	
Paper	868	0	0	0	-	0	-	
Total	868	301	274	229	83.58%	45	16.42%	
36-South County								
Polling	840	275	240	210	87.50%	30	12.50%	
Provisional	840	4	3	3	100.00%	0	0.00%	
Absentee	840	7	6	4	66.67%	2	33.33%	
Paper	840	0	0	0	-	0	-	
Total	840	286	249	217	87.15%	32	12.85%	
37-Spring Glen								
Polling	1019	422	395	340	86.08%	55	13.92%	
Provisional	1019	8	6	5	83.33%	1	16.67%	
Absentee	1019	8	7	5	71.43%	2	28.57%	
Paper	1019	0	0	0	-	0	-	

Statement of Votes Cast

November 2, 2010

General Election

SOVC For Jurisdiction Wide, All Counters, All Races

Official Results

Date:11/18/10

Time:09:54:57

Page:87 of 99

MURDOCK-HELPER								
	Reg. Voters	Times Counted	Total Votes	YES		NO		
Total	1019	438	408	350	85.78%	58	14.22%	
38-Carbonville								
Polling	1038	334	305	251	82.30%	54	17.70%	
Provisional	1038	11	11	11	100.00%	0	0.00%	
Absentee	1038	4	4	2	50.00%	2	50.00%	
Paper	1038	0	0	0	-	0	-	
Total	1038	349	320	264	82.50%	56	17.50%	
39-Westwood								
Polling	753	320	290	244	84.14%	46	15.86%	
Provisional	753	8	7	6	85.71%	1	14.29%	
Absentee	753	13	12	11	91.67%	1	8.33%	
Paper	753	0	0	0	-	0	-	
Total	753	341	309	261	84.47%	48	15.53%	
40-Miller Creek Special								
Polling	295	101	89	69	77.53%	20	22.47%	
Provisional	295	3	3	2	66.67%	1	33.33%	
Absentee	295	3	3	3	100.00%	0	0.00%	
Paper	295	0	0	0	-	0	-	
Total	295	107	95	74	77.89%	21	22.11%	
Total								
Polling	15561	5205	4668	3888	83.29%	780	16.71%	
Provisional	15561	129	110	91	82.73%	19	17.27%	
Absentee	15561	92	86	70	81.40%	16	18.60%	
Paper	15561	23	20	17	85.00%	3	15.00%	
Total	15561	5449	4884	4066	83.25%	818	16.75%	

Statement of Votes Cast
November 2, 2010
General Election
SOVC For Jurisdiction Wide, All Counters, All Races
Official Results

Date:11/18/10
Time:09:54:57
Page:88 of 99

	AMENDMENT A						
	Reg. Voters	Times Counted	Total Votes	For		Against	
Jurisdiction Wide							
2-Scofield							
Polling	40	28	25	11	44.00%	14	56.00%
Provisional	40	0	0	0	-	0	-
Absentee	40	1	1	1	100.00%	0	0.00%
Paper	40	0	0	0	-	0	-
Total	40	29	26	12	46.15%	14	53.85%
7-East Helper							
Polling	827	226	203	123	60.59%	80	39.41%
Provisional	827	10	8	5	62.50%	3	37.50%
Absentee	827	4	3	3	100.00%	0	0.00%
Paper	827	1	1	0	0.00%	1	100.00%
Total	827	241	215	131	60.93%	84	39.07%
15-Wellington South							
Polling	590	215	199	120	60.30%	79	39.70%
Provisional	590	2	2	1	50.00%	1	50.00%
Absentee	590	2	2	2	100.00%	0	0.00%
Paper	590	0	0	0	-	0	-
Total	590	219	203	123	60.59%	80	39.41%
16-Indian Hills							
Polling	423	78	75	49	65.33%	26	34.67%
Provisional	423	0	0	0	-	0	-
Absentee	423	1	1	1	100.00%	0	0.00%
Paper	423	0	0	0	-	0	-
Total	423	79	76	50	65.79%	26	34.21%
17-East Price							
Polling	1021	254	231	141	61.04%	90	38.96%
Provisional	1021	13	8	6	75.00%	2	25.00%
Absentee	1021	1	1	0	0.00%	1	100.00%
Paper	1021	0	0	0	-	0	-
Total	1021	268	240	147	61.25%	93	38.75%
18-South Price							
Polling	723	218	198	120	60.61%	78	39.39%
Provisional	723	4	4	4	100.00%	0	0.00%
Absentee	723	2	2	2	100.00%	0	0.00%
Paper	723	11	10	6	60.00%	4	40.00%
Total	723	235	214	132	61.68%	82	38.32%
19-Wellington North							
Polling	578	199	187	109	58.29%	78	41.71%
Provisional	578	0	0	0	-	0	-
Absentee	578	7	6	5	83.33%	1	16.67%
Paper	578	0	0	0	-	0	-
Total	578	206	193	114	59.07%	79	40.93%
20-Sunnyside							
Polling	281	81	74	41	55.41%	33	44.59%
Provisional	281	1	0	0	-	0	-
Absentee	281	1	1	0	0.00%	1	100.00%
Paper	281	4	4	2	50.00%	2	50.00%
Total	281	87	79	43	54.43%	36	45.57%
21-West Helper							
Polling	891	329	294	167	56.80%	127	43.20%
Provisional	891	3	3	2	66.67%	1	33.33%
Absentee	891	6	3	1	33.33%	2	66.67%
Paper	891	0	0	0	-	0	-
Total	891	338	300	170	56.67%	130	43.33%
22-East County							
Polling	750	315	302	181	59.93%	121	40.07%
Provisional	750	14	11	4	36.36%	7	63.64%
Absentee	750	2	1	0	0.00%	1	100.00%
Paper	750	0	0	0	-	0	-

Statement of Votes Cast
November 2, 2010
General Election
SOVC For Jurisdiction Wide, All Counters, All Races
Official Results

Date:11/18/10
Time:09:54:57
Page:89 of 99

	AMENDMENT A							
	Reg. Voters	Times Counted	Total Votes	For		Against		
Total	750	331	314	185	58.92%	129	41.08%	
25-East Carbon North								
Polling	505	159	141	88	62.41%	53	37.59%	
Provisional	505	0	0	0	-	0	-	
Absentee	505	3	2	1	50.00%	1	50.00%	
Paper	505	5	5	2	40.00%	3	60.00%	
Total	505	167	148	91	61.49%	57	38.51%	
26-East Carbon South								
Polling	513	146	127	86	67.72%	41	32.28%	
Provisional	513	0	0	0	-	0	-	
Absentee	513	2	2	2	100.00%	0	0.00%	
Paper	513	2	2	2	100.00%	0	0.00%	
Total	513	150	131	90	68.70%	41	31.30%	
27-Fairgrounds								
Polling	270	120	110	63	57.27%	47	42.73%	
Provisional	270	5	5	4	80.00%	1	20.00%	
Absentee	270	0	0	0	-	0	-	
Paper	270	0	0	0	-	0	-	
Total	270	125	115	67	58.26%	48	41.74%	
30-Castle Heights North								
Polling	945	365	324	210	64.81%	114	35.19%	
Provisional	945	5	5	2	40.00%	3	60.00%	
Absentee	945	3	3	2	66.67%	1	33.33%	
Paper	945	0	0	0	-	0	-	
Total	945	373	332	214	64.46%	118	35.54%	
31-Central Price								
Polling	782	225	205	137	66.83%	68	33.17%	
Provisional	782	12	10	9	90.00%	1	10.00%	
Absentee	782	5	4	2	50.00%	2	50.00%	
Paper	782	0	0	0	-	0	-	
Total	782	242	219	148	67.58%	71	32.42%	
32-North East Price								
Polling	943	244	219	141	64.38%	78	35.62%	
Provisional	943	12	11	6	54.55%	5	45.45%	
Absentee	943	4	4	2	50.00%	2	50.00%	
Paper	943	0	0	0	-	0	-	
Total	943	260	234	149	63.68%	85	36.32%	
33-North Price								
Polling	666	264	243	144	59.26%	99	40.74%	
Provisional	666	6	5	4	80.00%	1	20.00%	
Absentee	666	7	7	4	57.14%	3	42.86%	
Paper	666	0	0	0	-	0	-	
Total	666	277	255	152	59.61%	103	40.39%	
34-Castle Heights								
Polling	868	287	267	167	62.55%	100	37.45%	
Provisional	868	8	7	4	57.14%	3	42.86%	
Absentee	868	6	6	2	33.33%	4	66.67%	
Paper	868	0	0	0	-	0	-	
Total	868	301	280	173	61.79%	107	38.21%	
36-South County								
Polling	840	275	244	137	56.15%	107	43.85%	
Provisional	840	4	4	3	75.00%	1	25.00%	
Absentee	840	7	7	1	14.29%	6	85.71%	
Paper	840	0	0	0	-	0	-	
Total	840	286	255	141	55.29%	114	44.71%	
37-Spring Glen								
Polling	1019	422	394	235	59.64%	159	40.36%	
Provisional	1019	8	7	2	28.57%	5	71.43%	
Absentee	1019	8	5	3	60.00%	2	40.00%	
Paper	1019	0	0	0	-	0	-	

Statement of Votes Cast

November 2, 2010

General Election

SOVC For Jurisdiction Wide, All Counters, All Races

Official Results

Date:11/18/10

Time:09:54:57

Page:90 of 99

AMENDMENT A								
	Reg. Voters	Times Counted	Total Votes	For		Against		
Total	1019	438	406	240	59.11%	166	40.89%	
38-Carbonville								
Polling	1038	334	315	182	57.78%	133	42.22%	
Provisional	1038	11	10	8	80.00%	2	20.00%	
Absentee	1038	4	4	3	75.00%	1	25.00%	
Paper	1038	0	0	0	-	0	-	
Total	1038	349	329	193	58.66%	136	41.34%	
39-Westwood								
Polling	753	320	285	163	57.19%	122	42.81%	
Provisional	753	8	6	3	50.00%	3	50.00%	
Absentee	753	13	7	4	57.14%	3	42.86%	
Paper	753	0	0	0	-	0	-	
Total	753	341	298	170	57.05%	128	42.95%	
40-Miller Creek Special								
Polling	295	101	88	63	71.59%	25	28.41%	
Provisional	295	3	3	1	33.33%	2	66.67%	
Absentee	295	3	3	2	66.67%	1	33.33%	
Paper	295	0	0	0	-	0	-	
Total	295	107	94	66	70.21%	28	29.79%	
Total								
Polling	15561	5205	4750	2878	60.59%	1872	39.41%	
Provisional	15561	129	109	68	62.39%	41	37.61%	
Absentee	15561	92	75	43	57.33%	32	42.67%	
Paper	15561	23	22	12	54.55%	10	45.45%	
Total	15561	5449	4956	3001	60.55%	1955	39.45%	

Statement of Votes Cast
November 2, 2010
General Election
SOVC For Jurisdiction Wide, All Counters, All Races
Official Results

Date:11/18/10
Time:09:54:57
Page:91 of 99

	AMENDMENT B						
	Reg. Voters	Times Counted	Total Votes	For		Against	
Jurisdiction Wide							
2-Scofield							
Polling	40	28	26	24	92.31%	2	7.69%
Provisional	40	0	0	0	-	0	-
Absentee	40	1	1	1	100.00%	0	0.00%
Paper	40	0	0	0	-	0	-
Total	40	29	27	25	92.59%	2	7.41%
7-East Helper							
Polling	827	226	208	173	83.17%	35	16.83%
Provisional	827	10	9	7	77.78%	2	22.22%
Absentee	827	4	3	3	100.00%	0	0.00%
Paper	827	1	1	0	0.00%	1	100.00%
Total	827	241	221	183	82.81%	38	17.19%
15-Wellington South							
Polling	590	215	200	160	80.00%	40	20.00%
Provisional	590	2	2	2	100.00%	0	0.00%
Absentee	590	2	2	0	0.00%	2	100.00%
Paper	590	0	0	0	-	0	-
Total	590	219	204	162	79.41%	42	20.59%
16-Indian Hills							
Polling	423	78	77	62	80.52%	15	19.48%
Provisional	423	0	0	0	-	0	-
Absentee	423	1	1	0	0.00%	1	100.00%
Paper	423	0	0	0	-	0	-
Total	423	79	78	62	79.49%	16	20.51%
17-East Price							
Polling	1021	254	233	175	75.11%	58	24.89%
Provisional	1021	13	10	7	70.00%	3	30.00%
Absentee	1021	1	1	0	0.00%	1	100.00%
Paper	1021	0	0	0	-	0	-
Total	1021	268	244	182	74.59%	62	25.41%
18-South Price							
Polling	723	218	205	172	83.90%	33	16.10%
Provisional	723	4	4	3	75.00%	1	25.00%
Absentee	723	2	2	2	100.00%	0	0.00%
Paper	723	11	10	10	100.00%	0	0.00%
Total	723	235	221	187	84.62%	34	15.38%
19-Wellington North							
Polling	578	199	190	146	76.84%	44	23.16%
Provisional	578	0	0	0	-	0	-
Absentee	578	7	7	5	71.43%	2	28.57%
Paper	578	0	0	0	-	0	-
Total	578	206	197	151	76.65%	46	23.35%
20-Sunnyside							
Polling	281	81	75	59	78.67%	16	21.33%
Provisional	281	1	1	1	100.00%	0	0.00%
Absentee	281	1	1	1	100.00%	0	0.00%
Paper	281	4	4	4	100.00%	0	0.00%
Total	281	87	81	65	80.25%	16	19.75%
21-West Helper							
Polling	891	329	298	233	78.19%	65	21.81%
Provisional	891	3	3	1	33.33%	2	66.67%
Absentee	891	6	3	3	100.00%	0	0.00%
Paper	891	0	0	0	-	0	-
Total	891	338	304	237	77.96%	67	22.04%
22-East County							
Polling	750	315	304	232	76.32%	72	23.68%
Provisional	750	14	12	10	83.33%	2	16.67%
Absentee	750	2	2	2	100.00%	0	0.00%
Paper	750	0	0	0	-	0	-

Statement of Votes Cast

November 2, 2010

General Election

SOVC For Jurisdiction Wide, All Counters, All Races

Official Results

Date:11/18/10

Time:09:54:57

Page:92 of 99

AMENDMENT B								
	Reg. Voters	Times Counted	Total Votes	For		Against		
Total	750	331	318	244	76.73%	74	23.27%	
25-East Carbon North								
Polling	505	159	144	118	81.94%	26	18.06%	
Provisional	505	0	0	0	-	0	-	
Absentee	505	3	3	2	66.67%	1	33.33%	
Paper	505	5	5	3	60.00%	2	40.00%	
Total	505	167	152	123	80.92%	29	19.08%	
26-East Carbon South								
Polling	513	146	128	95	74.22%	33	25.78%	
Provisional	513	0	0	0	-	0	-	
Absentee	513	2	2	2	100.00%	0	0.00%	
Paper	513	2	2	2	100.00%	0	0.00%	
Total	513	150	132	99	75.00%	33	25.00%	
27-Fairgrounds								
Polling	270	120	112	91	81.25%	21	18.75%	
Provisional	270	5	5	4	80.00%	1	20.00%	
Absentee	270	0	0	0	-	0	-	
Paper	270	0	0	0	-	0	-	
Total	270	125	117	95	81.20%	22	18.80%	
30-Castle Heights North								
Polling	945	365	335	285	85.07%	50	14.93%	
Provisional	945	5	5	4	80.00%	1	20.00%	
Absentee	945	3	3	3	100.00%	0	0.00%	
Paper	945	0	0	0	-	0	-	
Total	945	373	343	292	85.13%	51	14.87%	
31-Central Price								
Polling	782	225	208	174	83.65%	34	16.35%	
Provisional	782	12	10	9	90.00%	1	10.00%	
Absentee	782	5	4	4	100.00%	0	0.00%	
Paper	782	0	0	0	-	0	-	
Total	782	242	222	187	84.23%	35	15.77%	
32-North East Price								
Polling	943	244	229	192	83.84%	37	16.16%	
Provisional	943	12	11	11	100.00%	0	0.00%	
Absentee	943	4	4	2	50.00%	2	50.00%	
Paper	943	0	0	0	-	0	-	
Total	943	260	244	205	84.02%	39	15.98%	
33-North Price								
Polling	666	264	247	206	83.40%	41	16.60%	
Provisional	666	6	6	5	83.33%	1	16.67%	
Absentee	666	7	7	7	100.00%	0	0.00%	
Paper	666	0	0	0	-	0	-	
Total	666	277	260	218	83.85%	42	16.15%	
34-Castle Heights								
Polling	868	287	274	231	84.31%	43	15.69%	
Provisional	868	8	8	6	75.00%	2	25.00%	
Absentee	868	6	6	6	100.00%	0	0.00%	
Paper	868	0	0	0	-	0	-	
Total	868	301	288	243	84.38%	45	15.63%	
36-South County								
Polling	840	275	250	205	82.00%	45	18.00%	
Provisional	840	4	4	4	100.00%	0	0.00%	
Absentee	840	7	6	5	83.33%	1	16.67%	
Paper	840	0	0	0	-	0	-	
Total	840	286	260	214	82.31%	46	17.69%	
37-Spring Glen								
Polling	1019	422	398	327	82.16%	71	17.84%	
Provisional	1019	8	7	6	85.71%	1	14.29%	
Absentee	1019	8	8	5	62.50%	3	37.50%	
Paper	1019	0	0	0	-	0	-	

Statement of Votes Cast
November 2, 2010
General Election
SOVC For Jurisdiction Wide, All Counters, All Races
Official Results

Date:11/18/10
Time:09:54:57
Page:93 of 99

AMENDMENT B								
	Reg. Voters	Times Counted	Total Votes	For		Against		
Total	1019	438	413	338	81.84%	75	18.16%	
38-Carbonville								
Polling	1038	334	316	253	80.06%	63	19.94%	
Provisional	1038	11	11	11	100.00%	0	0.00%	
Absentee	1038	4	4	4	100.00%	0	0.00%	
Paper	1038	0	0	0	-	0	-	
Total	1038	349	331	268	80.97%	63	19.03%	
39-Westwood								
Polling	753	320	295	251	85.08%	44	14.92%	
Provisional	753	8	7	6	85.71%	1	14.29%	
Absentee	753	13	9	7	77.78%	2	22.22%	
Paper	753	0	0	0	-	0	-	
Total	753	341	311	264	84.89%	47	15.11%	
40-Miller Creek Special								
Polling	295	101	90	71	78.89%	19	21.11%	
Provisional	295	3	3	3	100.00%	0	0.00%	
Absentee	295	3	3	3	100.00%	0	0.00%	
Paper	295	0	0	0	-	0	-	
Total	295	107	96	77	80.21%	19	19.79%	
Total								
Polling	15561	5205	4842	3935	81.27%	907	18.73%	
Provisional	15561	129	118	100	84.75%	18	15.25%	
Absentee	15561	92	82	67	81.71%	15	18.29%	
Paper	15561	23	22	19	86.36%	3	13.64%	
Total	15561	5449	5064	4121	81.38%	943	18.62%	

Statement of Votes Cast
November 2, 2010
General Election
SOVC For Jurisdiction Wide, All Counters, All Races
Official Results

Date:11/18/10
Time:09:54:57
Page:94 of 99

	AMENDMENT C					
	Reg. Voters	Times Counted	Total Votes	For	Against	
Jurisdiction Wide						
2-Scofield						
Polling	40	28	26	11 42.31%	15 57.69%	
Provisional	40	0	0	0 -	0 -	
Absentee	40	1	1	0 0.00%	1 100.00%	
Paper	40	0	0	0 -	0 -	
Total	40	29	27	11 40.74%	16 59.26%	
7-East Helper						
Polling	827	226	212	107 50.47%	105 49.53%	
Provisional	827	10	9	3 33.33%	6 66.67%	
Absentee	827	4	3	1 33.33%	2 66.67%	
Paper	827	1	0	0 -	0 -	
Total	827	241	224	111 49.55%	113 50.45%	
15-Wellington South						
Polling	590	215	199	95 47.74%	104 52.26%	
Provisional	590	2	2	1 50.00%	1 50.00%	
Absentee	590	2	2	0 0.00%	2 100.00%	
Paper	590	0	0	0 -	0 -	
Total	590	219	203	96 47.29%	107 52.71%	
16-Indian Hills						
Polling	423	78	75	46 61.33%	29 38.67%	
Provisional	423	0	0	0 -	0 -	
Absentee	423	1	1	1 100.00%	0 0.00%	
Paper	423	0	0	0 -	0 -	
Total	423	79	76	47 61.84%	29 38.16%	
17-East Price						
Polling	1021	254	231	134 58.01%	97 41.99%	
Provisional	1021	13	10	7 70.00%	3 30.00%	
Absentee	1021	1	1	1 100.00%	0 0.00%	
Paper	1021	0	0	0 -	0 -	
Total	1021	268	242	142 58.68%	100 41.32%	
18-South Price						
Polling	723	218	204	121 59.31%	83 40.69%	
Provisional	723	4	4	2 50.00%	2 50.00%	
Absentee	723	2	2	2 100.00%	0 0.00%	
Paper	723	11	10	6 60.00%	4 40.00%	
Total	723	235	220	131 59.55%	89 40.45%	
19-Wellington North						
Polling	578	199	187	85 45.45%	102 54.55%	
Provisional	578	0	0	0 -	0 -	
Absentee	578	7	7	6 85.71%	1 14.29%	
Paper	578	0	0	0 -	0 -	
Total	578	206	194	91 46.91%	103 53.09%	
20-Sunnyside						
Polling	281	81	75	38 50.67%	37 49.33%	
Provisional	281	1	1	1 100.00%	0 0.00%	
Absentee	281	1	1	1 100.00%	0 0.00%	
Paper	281	4	4	4 100.00%	0 0.00%	
Total	281	87	81	44 54.32%	37 45.68%	
21-West Helper						
Polling	891	329	299	131 43.81%	168 56.19%	
Provisional	891	3	3	1 33.33%	2 66.67%	
Absentee	891	6	3	2 66.67%	1 33.33%	
Paper	891	0	0	0 -	0 -	
Total	891	338	305	134 43.93%	171 56.07%	
22-East County						
Polling	750	315	303	144 47.52%	159 52.48%	
Provisional	750	14	11	5 45.45%	6 54.55%	
Absentee	750	2	1	0 0.00%	1 100.00%	
Paper	750	0	0	0 -	0 -	

Statement of Votes Cast
November 2, 2010
General Election
SOVC For Jurisdiction Wide, All Counters, All Races
Official Results

Date:11/18/10
Time:09:54:57
Page:95 of 99

	AMENDMENT C						
	Reg. Voters	Times Counted	Total Votes	For		Against	
Total	750	331	315	149	47.30%	166	52.70%
25-East Carbon North							
Polling	505	159	143	68	47.55%	75	52.45%
Provisional	505	0	0	0	-	0	-
Absentee	505	3	3	1	33.33%	2	66.67%
Paper	505	5	5	2	40.00%	3	60.00%
Total	505	167	151	71	47.02%	80	52.98%
26-East Carbon South							
Polling	513	146	127	71	55.91%	56	44.09%
Provisional	513	0	0	0	-	0	-
Absentee	513	2	2	1	50.00%	1	50.00%
Paper	513	2	2	1	50.00%	1	50.00%
Total	513	150	131	73	55.73%	58	44.27%
27-Fairgrounds							
Polling	270	120	108	65	60.19%	43	39.81%
Provisional	270	5	5	3	60.00%	2	40.00%
Absentee	270	0	0	0	-	0	-
Paper	270	0	0	0	-	0	-
Total	270	125	113	68	60.18%	45	39.82%
30-Castle Heights North							
Polling	945	365	334	192	57.49%	142	42.51%
Provisional	945	5	5	0	0.00%	5	100.00%
Absentee	945	3	3	1	33.33%	2	66.67%
Paper	945	0	0	0	-	0	-
Total	945	373	342	193	56.43%	149	43.57%
31-Central Price							
Polling	782	225	209	110	52.63%	99	47.37%
Provisional	782	12	10	9	90.00%	1	10.00%
Absentee	782	5	4	3	75.00%	1	25.00%
Paper	782	0	0	0	-	0	-
Total	782	242	223	122	54.71%	101	45.29%
32-North East Price							
Polling	943	244	221	124	56.11%	97	43.89%
Provisional	943	12	11	4	36.36%	7	63.64%
Absentee	943	4	3	2	66.67%	1	33.33%
Paper	943	0	0	0	-	0	-
Total	943	260	235	130	55.32%	105	44.68%
33-North Price							
Polling	666	264	245	134	54.69%	111	45.31%
Provisional	666	6	6	4	66.67%	2	33.33%
Absentee	666	7	6	3	50.00%	3	50.00%
Paper	666	0	0	0	-	0	-
Total	666	277	257	141	54.86%	116	45.14%
34-Castle Heights							
Polling	868	287	272	156	57.35%	116	42.65%
Provisional	868	8	8	4	50.00%	4	50.00%
Absentee	868	6	6	5	83.33%	1	16.67%
Paper	868	0	0	0	-	0	-
Total	868	301	286	165	57.69%	121	42.31%
36-South County							
Polling	840	275	247	135	54.66%	112	45.34%
Provisional	840	4	4	3	75.00%	1	25.00%
Absentee	840	7	6	1	16.67%	5	83.33%
Paper	840	0	0	0	-	0	-
Total	840	286	257	139	54.09%	118	45.91%
37-Spring Glen							
Polling	1019	422	408	224	54.90%	184	45.10%
Provisional	1019	8	7	3	42.86%	4	57.14%
Absentee	1019	8	7	4	57.14%	3	42.86%
Paper	1019	0	0	0	-	0	-

Statement of Votes Cast
November 2, 2010
General Election
SOVC For Jurisdiction Wide, All Counters, All Races
Official Results

Date:11/18/10
Time:09:54:58
Page:96 of 99

AMENDMENT C								
	Reg. Voters	Times Counted	Total Votes	For		Against		
Total	1019	438	422	231	54.74%	191	45.26%	
38-Carbonville								
Polling	1038	334	322	165	51.24%	157	48.76%	
Provisional	1038	11	10	8	80.00%	2	20.00%	
Absentee	1038	4	4	0	0.00%	4	100.00%	
Paper	1038	0	0	0	-	0	-	
Total	1038	349	336	173	51.49%	163	48.51%	
39-Westwood								
Polling	753	320	296	158	53.38%	138	46.62%	
Provisional	753	8	6	4	66.67%	2	33.33%	
Absentee	753	13	10	4	40.00%	6	60.00%	
Paper	753	0	0	0	-	0	-	
Total	753	341	312	166	53.21%	146	46.79%	
40-Miller Creek Special								
Polling	295	101	89	47	52.81%	42	47.19%	
Provisional	295	3	3	1	33.33%	2	66.67%	
Absentee	295	3	3	2	66.67%	1	33.33%	
Paper	295	0	0	0	-	0	-	
Total	295	107	95	50	52.63%	45	47.37%	
Total								
Polling	15561	5205	4832	2561	53.00%	2271	47.00%	
Provisional	15561	129	115	63	54.78%	52	45.22%	
Absentee	15561	92	79	41	51.90%	38	48.10%	
Paper	15561	23	21	13	61.90%	8	38.10%	
Total	15561	5449	5047	2678	53.06%	2369	46.94%	

Statement of Votes Cast
November 2, 2010
General Election
SOVC For Jurisdiction Wide, All Counters, All Races
Official Results

Date:11/18/10
Time:09:54:58
Page:97 of 99

	AMENDMENT D						
	Reg. Voters	Times Counted	Total Votes	For		Against	
Jurisdiction Wide							
2-Scofield							
Polling	40	28	26	16	61.54%	10	38.46%
Provisional	40	0	0	0	-	0	-
Absentee	40	1	1	0	0.00%	1	100.00%
Paper	40	0	0	0	-	0	-
Total	40	29	27	16	59.26%	11	40.74%
7-East Helper							
Polling	827	226	206	143	69.42%	63	30.58%
Provisional	827	10	9	7	77.78%	2	22.22%
Absentee	827	4	3	2	66.67%	1	33.33%
Paper	827	1	0	0	-	0	-
Total	827	241	218	152	69.72%	66	30.28%
15-Wellington South							
Polling	590	215	198	117	59.09%	81	40.91%
Provisional	590	2	2	2	100.00%	0	0.00%
Absentee	590	2	2	2	100.00%	0	0.00%
Paper	590	0	0	0	-	0	-
Total	590	219	202	121	59.90%	81	40.10%
16-Indian Hills							
Polling	423	78	75	52	69.33%	23	30.67%
Provisional	423	0	0	0	-	0	-
Absentee	423	1	1	1	100.00%	0	0.00%
Paper	423	0	0	0	-	0	-
Total	423	79	76	53	69.74%	23	30.26%
17-East Price							
Polling	1021	254	235	162	68.94%	73	31.06%
Provisional	1021	13	9	2	22.22%	7	77.78%
Absentee	1021	1	0	0	-	0	-
Paper	1021	0	0	0	-	0	-
Total	1021	268	244	164	67.21%	80	32.79%
18-South Price							
Polling	723	218	201	137	68.16%	64	31.84%
Provisional	723	4	4	4	100.00%	0	0.00%
Absentee	723	2	2	2	100.00%	0	0.00%
Paper	723	11	10	8	80.00%	2	20.00%
Total	723	235	217	151	69.59%	66	30.41%
19-Wellington North							
Polling	578	199	189	125	66.14%	64	33.86%
Provisional	578	0	0	0	-	0	-
Absentee	578	7	7	5	71.43%	2	28.57%
Paper	578	0	0	0	-	0	-
Total	578	206	196	130	66.33%	66	33.67%
20-Sunnyside							
Polling	281	81	74	50	67.57%	24	32.43%
Provisional	281	1	1	1	100.00%	0	0.00%
Absentee	281	1	1	1	100.00%	0	0.00%
Paper	281	4	4	2	50.00%	2	50.00%
Total	281	87	80	54	67.50%	26	32.50%
21-West Helper							
Polling	891	329	294	207	70.41%	87	29.59%
Provisional	891	3	3	1	33.33%	2	66.67%
Absentee	891	6	3	3	100.00%	0	0.00%
Paper	891	0	0	0	-	0	-
Total	891	338	300	211	70.33%	89	29.67%
22-East County							
Polling	750	315	302	184	60.93%	118	39.07%
Provisional	750	14	11	8	72.73%	3	27.27%
Absentee	750	2	2	2	100.00%	0	0.00%
Paper	750	0	0	0	-	0	-

Statement of Votes Cast
November 2, 2010
General Election
SOVC For Jurisdiction Wide, All Counters, All Races
Official Results

Date:11/18/10
Time:09:54:58
Page:98 of 99

	AMENDMENT D							
	Reg. Voters	Times Counted	Total Votes	For		Against		
Total	750	331	315	194	61.59%	121	38.41%	
25-East Carbon North								
Polling	505	159	143	107	74.83%	36	25.17%	
Provisional	505	0	0	0	-	0	-	
Absentee	505	3	3	2	66.67%	1	33.33%	
Paper	505	5	5	4	80.00%	1	20.00%	
Total	505	167	151	113	74.83%	38	25.17%	
26-East Carbon South								
Polling	513	146	127	93	73.23%	34	26.77%	
Provisional	513	0	0	0	-	0	-	
Absentee	513	2	2	1	50.00%	1	50.00%	
Paper	513	2	2	2	100.00%	0	0.00%	
Total	513	150	131	96	73.28%	35	26.72%	
27-Fairgrounds								
Polling	270	120	107	73	68.22%	34	31.78%	
Provisional	270	5	5	4	80.00%	1	20.00%	
Absentee	270	0	0	0	-	0	-	
Paper	270	0	0	0	-	0	-	
Total	270	125	112	77	68.75%	35	31.25%	
30-Castle Heights North								
Polling	945	365	331	252	76.13%	79	23.87%	
Provisional	945	5	4	4	100.00%	0	0.00%	
Absentee	945	3	3	2	66.67%	1	33.33%	
Paper	945	0	0	0	-	0	-	
Total	945	373	338	258	76.33%	80	23.67%	
31-Central Price								
Polling	782	225	208	152	73.08%	56	26.92%	
Provisional	782	12	9	6	66.67%	3	33.33%	
Absentee	782	5	3	3	100.00%	0	0.00%	
Paper	782	0	0	0	-	0	-	
Total	782	242	220	161	73.18%	59	26.82%	
32-North East Price								
Polling	943	244	223	165	73.99%	58	26.01%	
Provisional	943	12	11	9	81.82%	2	18.18%	
Absentee	943	4	4	4	100.00%	0	0.00%	
Paper	943	0	0	0	-	0	-	
Total	943	260	238	178	74.79%	60	25.21%	
33-North Price								
Polling	666	264	244	184	75.41%	60	24.59%	
Provisional	666	6	5	4	80.00%	1	20.00%	
Absentee	666	7	6	4	66.67%	2	33.33%	
Paper	666	0	0	0	-	0	-	
Total	666	277	255	192	75.29%	63	24.71%	
34-Castle Heights								
Polling	868	287	268	192	71.64%	76	28.36%	
Provisional	868	8	8	6	75.00%	2	25.00%	
Absentee	868	6	6	5	83.33%	1	16.67%	
Paper	868	0	0	0	-	0	-	
Total	868	301	282	203	71.99%	79	28.01%	
36-South County								
Polling	840	275	246	188	76.42%	58	23.58%	
Provisional	840	4	4	3	75.00%	1	25.00%	
Absentee	840	7	6	2	33.33%	4	66.67%	
Paper	840	0	0	0	-	0	-	
Total	840	286	256	193	75.39%	63	24.61%	
37-Spring Glen								
Polling	1019	422	402	277	68.91%	125	31.09%	
Provisional	1019	8	7	4	57.14%	3	42.86%	
Absentee	1019	8	7	3	42.86%	4	57.14%	
Paper	1019	0	0	0	-	0	-	

Statement of Votes Cast
November 2, 2010
General Election
SOVC For Jurisdiction Wide, All Counters, All Races
Official Results

Date:11/18/10
Time:09:54:58
Page:99 of 99

AMENDMENT D								
	Reg. Voters	Times Counted	Total Votes	For		Against		
Total	1019	438	416	284	68.27%	132	31.73%	
38-Carbonville								
Polling	1038	334	318	204	64.15%	114	35.85%	
Provisional	1038	11	11	10	90.91%	1	9.09%	
Absentee	1038	4	4	3	75.00%	1	25.00%	
Paper	1038	0	0	0	-	0	-	
Total	1038	349	333	217	65.17%	116	34.83%	
39-Westwood								
Polling	753	320	297	206	69.36%	91	30.64%	
Provisional	753	8	7	5	71.43%	2	28.57%	
Absentee	753	13	10	7	70.00%	3	30.00%	
Paper	753	0	0	0	-	0	-	
Total	753	341	314	218	69.43%	96	30.57%	
40-Miller Creek Special								
Polling	295	101	90	59	65.56%	31	34.44%	
Provisional	295	3	3	2	66.67%	1	33.33%	
Absentee	295	3	3	3	100.00%	0	0.00%	
Paper	295	0	0	0	-	0	-	
Total	295	107	96	64	66.67%	32	33.33%	
Total								
Polling	15561	5205	4804	3345	69.63%	1459	30.37%	
Provisional	15561	129	113	82	72.57%	31	27.43%	
Absentee	15561	92	79	57	72.15%	22	27.85%	
Paper	15561	23	21	16	76.19%	5	23.81%	
Total	15561	5449	5017	3500	69.76%	1517	30.24%	