



Sales Report



118.73 Mi

Total de Vendas

1.13 Mi

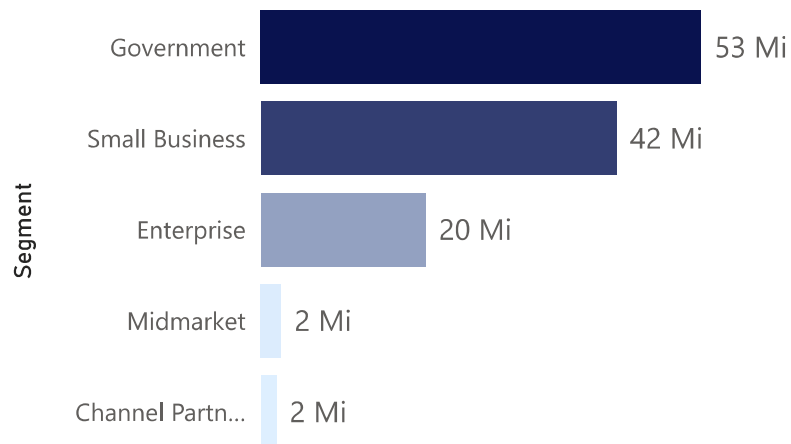
Unidades Vendidas

Visão Segmento

Visão Produto

Sales x Segment

Soma de Sales 1.80 Mi 52.50 Mi



Soma de Sales

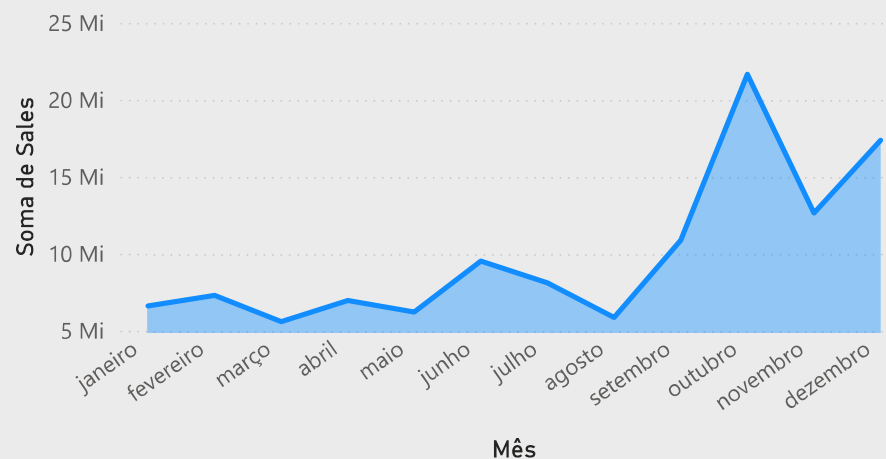
Selecione a

9/1/2013

12/1/2014



Vendas por Período



| Trimestre | 2013 | 2014 | Total |
|-----------|---------------|---------------|----------------|
| + Trim 1 | | 19,492,152.94 | 19,492,152.94 |
| + Trim 2 | | 22,693,879.95 | 22,693,879.95 |
| + Trim 3 | 4,484,000.03 | 20,366,239.84 | 24,850,239.87 |
| + Trim 4 | 21,931,255.48 | 29,758,822.02 | 51,690,077.50 |
| Total | 26,415,255.51 | 92,311,094.75 | 118,726,350.26 |

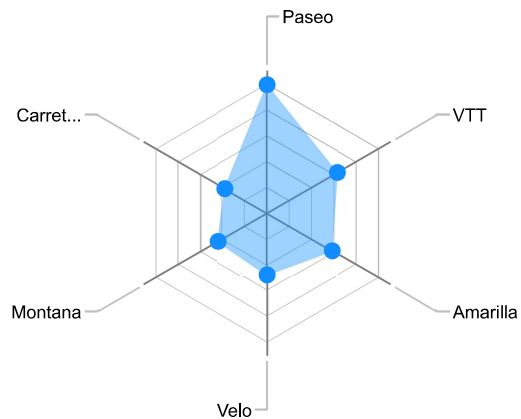


Sales Report

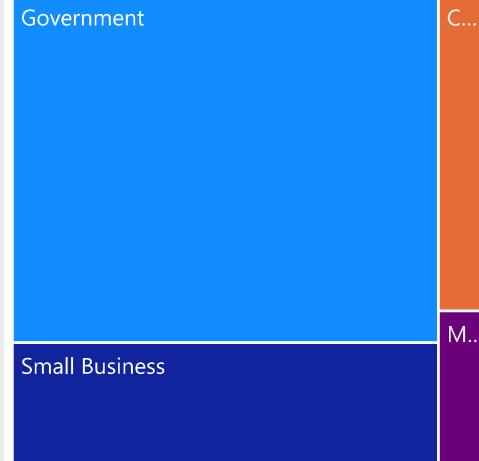
Home Page

Soma de Profit por Product

Axis ● Soma de Profit



Soma de Profit por Segment



2013

2014

Ano

2013

Country

Canada
803,671.78

France
811,332.17

Germany
1,118,219.47

Mexico
592,670.26

United States c
552,570.83

2013

3,878,464.51

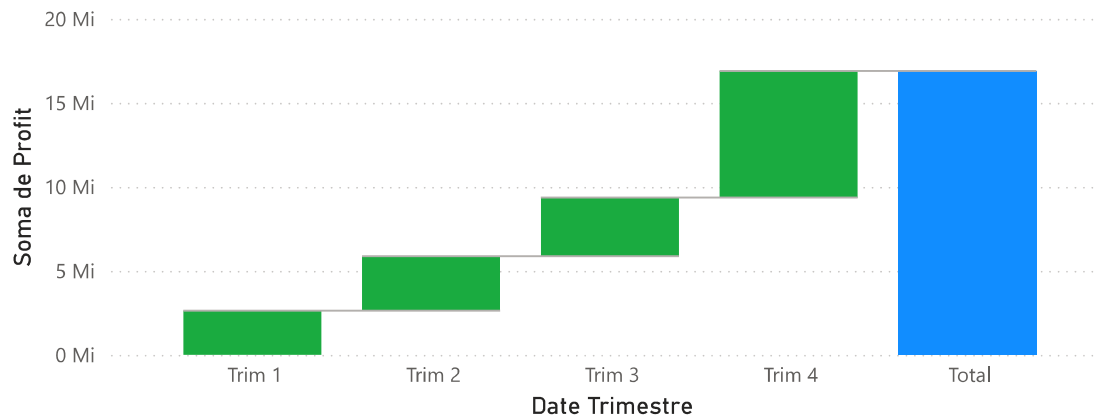
2014

13,015,237.75

Soma de Profit
16,893,702.26

Soma de Profit por Trimestre

● Aumentar ● Diminuir ● Total





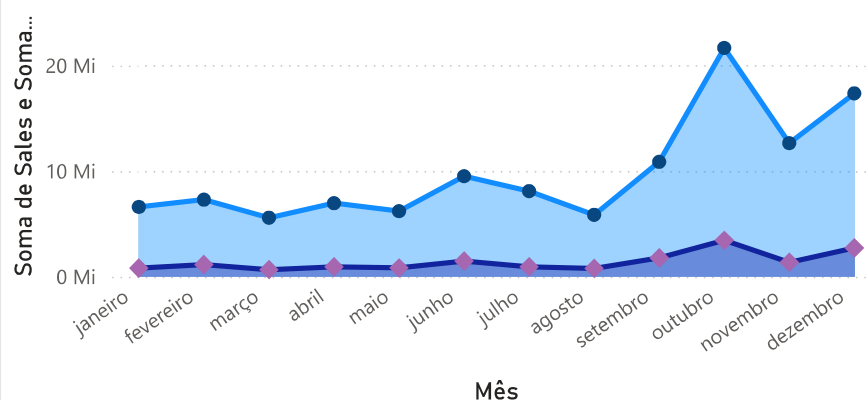
Sales

Profit

Report

Vendas por Período

● Soma de Sales ◆ Soma de Profit



| Trimestre | 2013 | 2014 | Total |
|-----------|--------------|---------------|---------------|
| Trim 4 | 3,114,861.48 | 4,412,352.02 | 7,527,213.50 |
| Trim 3 | 763,603.03 | 2,738,064.34 | 3,501,667.37 |
| Trim 2 | | 3,232,378.45 | 3,232,378.45 |
| Trim 1 | | 2,632,442.94 | 2,632,442.94 |
| Total | 3,878,464.51 | 13,015,237.75 | 16,893,702.26 |

Vendas e Gross x Período

● Soma de Sales ● Soma de Gross Sales

