



Formação Power BI Analyst

Desafio de Projeto da DIO

Sales Report

Selecione a data

01/09/2013



01/12/2014



118,73 Mi

Total de Vendas

1,13 Mi

Unidades Vendidas

1,16 Mi

Máximo de Vendas

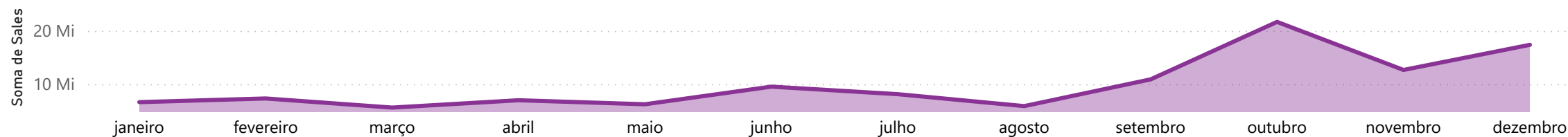
9,21 Mi

Soma de Descontos

101,83 Mi

Soma de COGS

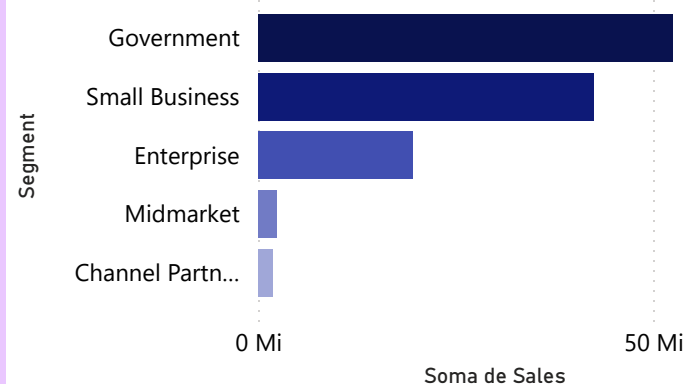
Soma de Sales por Mês



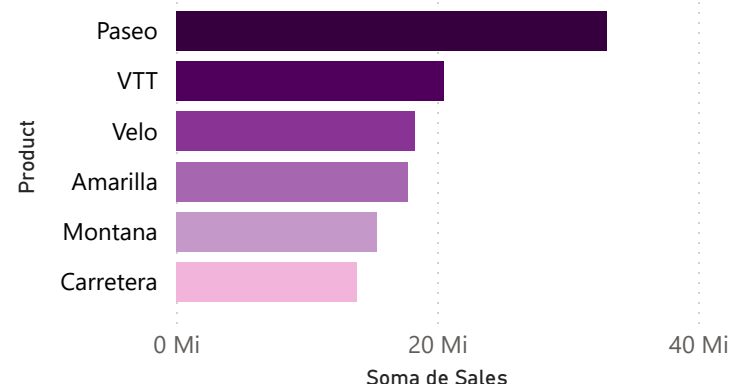
Sales x Segment

Bar Chart

Pie Chart



Sales x Produto



Sales x Country

Tremap...

Map Chart





Formação Power BI Analyst

Desafio de Projeto da DIO

Report de Lucro Detalhado

2013

2014

Ano

2013

Country

Soma de Profit
3.878.464,51

2013

3.878.464,51

Canada
803.671,78

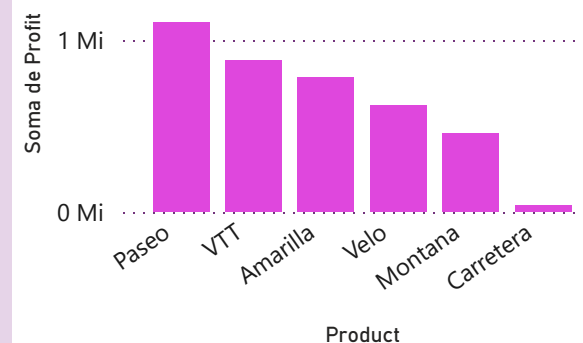
France
811.332,17

Germany
1.118.219,47


Mexico
592.670,26

United States of Ameri...
552.570,83

Soma de Profit por Product



Soma de Profit por Segment



Soma de Profit por Trimestre

