

Year

- ☐ 2020
- ☐ 2021
- ☐ 2022
- ☐ 2023

Continent

- ☐ Africa
- ☐ Antarctica
- ☐ Asia
- ☐ Europe
- ☐ North America
- ☐ Oceania
- ☐ Others
- ☐ South America

Country Name

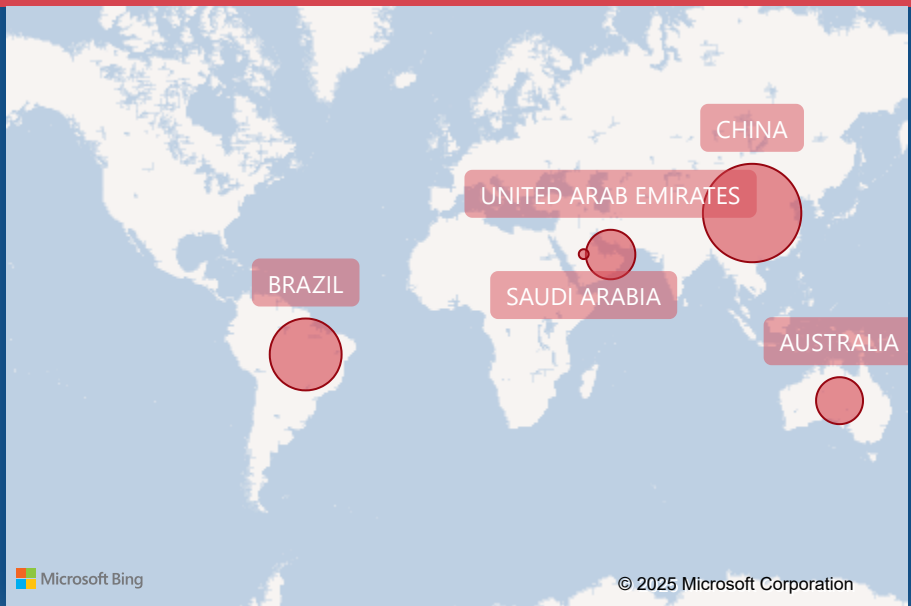
- ☐ AFGHANISTAN
- ☐ ALBANIA
- ☐ ALGERIA
- ☐ ANGOLA
- ☐ Anguilla
- ☐ Antarctica
- ☐ ANTIGUA
- ☐ ARGENTINA

Bahrain Import Dashboard | 2020-2023

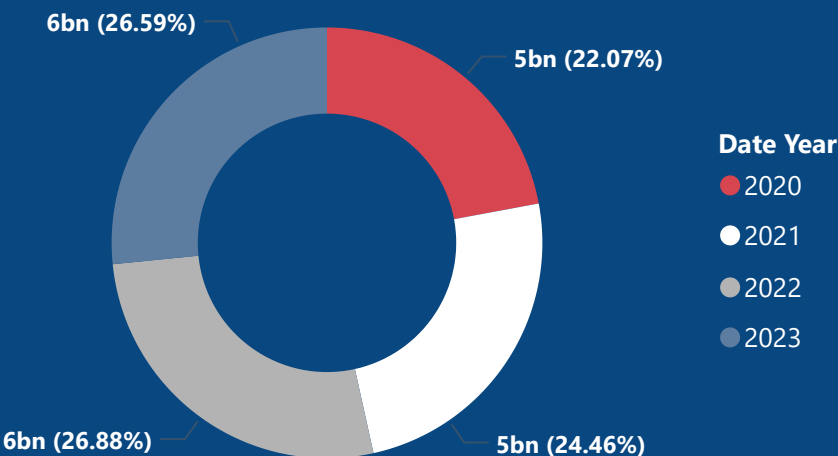
Total Imports Value BD
22bn

Click For More Info

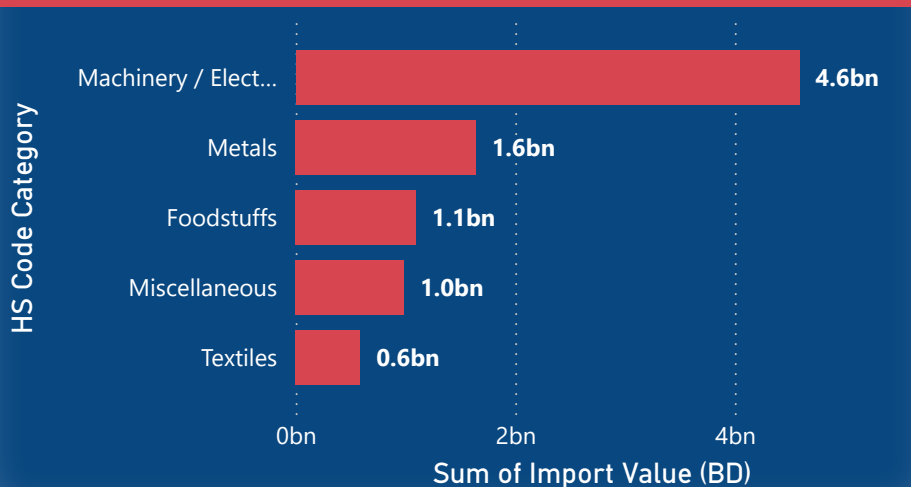
Top 5 Import Values by Countries



Import Value By Year (BD)



Top 5 Import Value By Commodity Category (BD)



Top 5 Commodites By Import Value (BD)

Commodity	Sum of Import V
GOLD INGOTS	517M
JEEPS, CURRENT YEAR, SPARK IGNITION, OVER 3000 CC	372M
NON-AGGLOMERATED IRON ORES AND CONCENTRATES	2,433M
OTHER ALUMINIUM OXIDE	1,627M
PARTS FOR AIRCRAFT ENGINES	466M
Total	5,414M

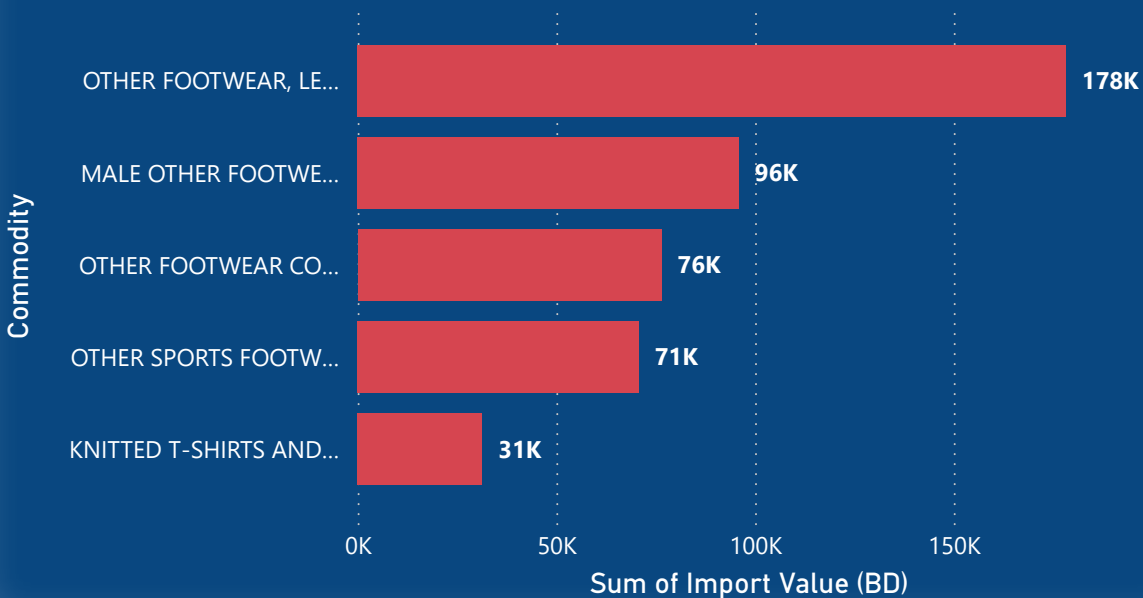
Countries Imports Details | 2020-2023



% Total Imports To Bahrain



Top 5 Imported Commodities From The Country (BD)

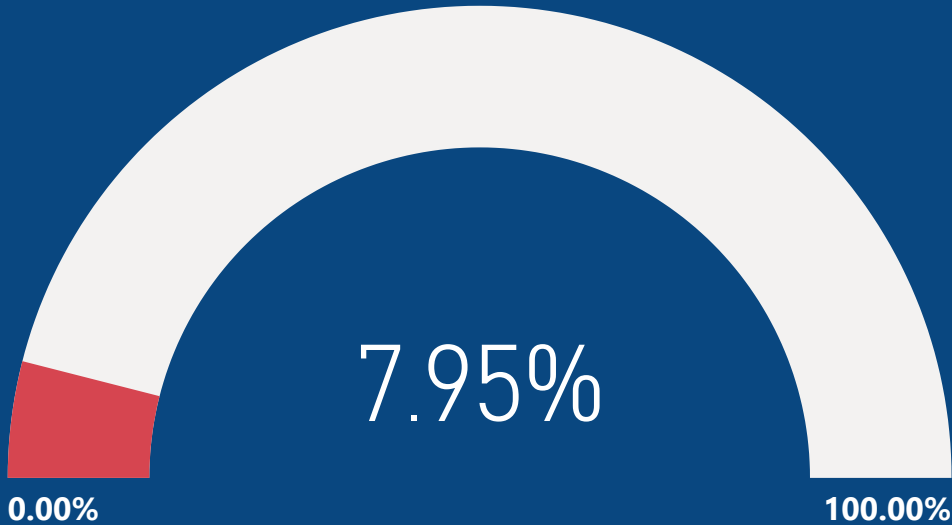


Commodity	Country Name	Unit Of Measure	Sum of Import Quantity	Sum of Import Value
ARTICLES OF APPAREL AND CLOTHING ACCESSORIES, OF PLASTICS	ALBANIA	KG	14	216
BABIES' GARMENTS, COTTON, NOT KNITTED	ALBANIA	NO	347	554
BABIES' GARMENTS, OF OTHER TEXTILES, NOT KNITTED	ALBANIA	NO	8	214
BABIES' GARMENTS, OF SYNTHETIC FIBERS, NOT KNITTED	ALBANIA	NO	16	435
BABY OTHER FOOTWEAR COVERING THE ANKLE	ALBANIA	NO	1,930	30,320
BABY OTHER FOOTWEAR NOT COVERING THE ANKLE	ALBANIA	NO	662	10,743
BELTS AND BANDOLIERS OF LEATHER	ALBANIA	NO	147	2,658
BRASSIERES	ALBANIA	NO	23	137
BUMPERS AND PARTS THEREOF	ALBANIA	KG	28	217
CLASPS, BUCKLE-CLASPS AND THE LIKE OF BASE METAL	ALBANIA	KG	3	78
COTTON SACKS AND BAGS	ALBANIA	KG	3	41
CRISPS (AS POP CORN, CHIPS AND THE LIKE)	ALBANIA	KG	650	76
ENVELOPES	ALBANIA	KG	27	268
FEMALE DRESSES, COTTON, NOT KNITTED	ALBANIA	NO	236	5,458
FEMALE DRESSES, OF ARTIFICIAL FIBERS, NOT KNITTED	ALBANIA	NO	75	2,856
FEMALE DRESSES, OF SYNTHETIC FIBERS, NOT KNITTED	ALBANIA	NO	57	1,584
FEMALE DRESSES, WOOL, NOT KNITTED	ALBANIA	NO	5	733
FEMALE ENSEMBLES, COTTON, NOT KNITTED	ALBANIA	NO	24	646
FEMALE ENSEMBLES, OF OTHER TEXTILES, NOT KNITTED	ALBANIA	NO	1	70
FEMALE ENSEMBLES, OF SYNTHETIC FIBERS, NOT KNITTED	ALBANIA	NO	16	288
FEMALE JACKETS, COTTON, NOT KNITTED	ALBANIA	NO	19	481
FEMALE JACKETS, OF OTHER TEXTILES, NOT KNITTED	ALBANIA	NO	2	2,953
FEMALE JACKETS, OF SYNTHETIC FIBERS, NOT KNITTED	ALBANIA	NO	40	449
Total			64,913	784,755

Continent Imports Details | 2020-2023

All

% Total Imports To Bahrain



No. of Countries

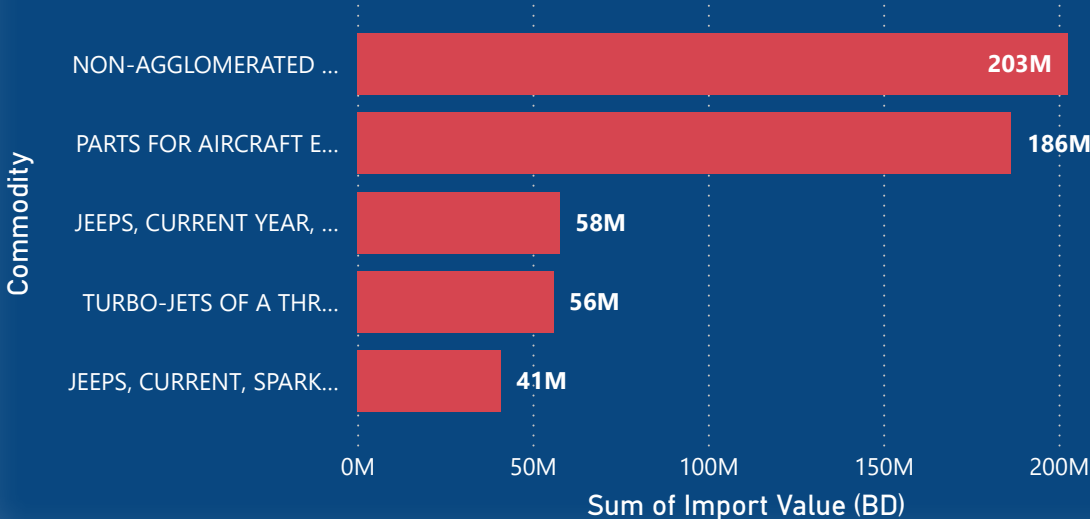
36

Top Import Country

UNITED...



Top 5 Commodities By Import Value



Commodity	Country Name	Unit Of Measure	Sum of Import Quantity	Sum of Import Value
Mandarins (including tangerines and satsumas), fresh or dried	Anguilla	KG	1,040	440
MAYONNAISE	Anguilla	KG	57	12
OTHER HOUSEHOLD UTENSILS OF PLASTICS	Anguilla	KG	39	82
OTHER MOUNTINGS AND FITTINGS, SUITABLE FOR FURNITURE	Anguilla	KG	5,012	20,394
PARTS FOR AIRCRAFT ENGINES	Anguilla	KG	18	690
PLIERS, PINCHERS AND SIMILAR TOOLS	Anguilla	NO	1	164
TOOLS FOR MILLING	Anguilla	NO	10	78
ADJUSTABLE SPANNERS AND WRENCHES	ANTIGUA	NO	1	164
APPLES, FRESH	ANTIGUA	KG	2,260	521
BUTTER	ANTIGUA	KG	500	1,389
CAPS FOR SPRAYING CANS FILLED WITH INSECTICIDES, ETC.	ANTIGUA	NO	26	1,111
CRISPS (AS POP CORN, CHIPS AND THE LIKE)	ANTIGUA	KG	1,000	406
GOLDEN CORN	ANTIGUA	KG	5,500	1,713
JERSEYS,PULLOVERS,CARDIGANS,WAIST-COATS AND SIMILAR ARTICLES ,KNITTED OR CROCHETED. OF WOOL	ANTIGUA	NO	1	66
KIWI , FRESH	ANTIGUA	KG	3,768	1,362
Millet Seed	ANTIGUA	KG	27,000	5,846
MOTORCYCLES OVER 800 CC	ANTIGUA	NO	1	3,333
OTHER COMPOUNDS CONTAINING LACTAMS	ANTIGUA	KG	120	1,026
OTHER GUMMED PILE CARPETS	ANTIGUA	SQM	95	798
OTHER PARTS OF ELECTRICAL APPARATUS	ANTIGUA	KG	10	251
Total			4,420,327,457	1,728,248,859