

Overall

Vehicle Type

Revenue

Cancellation

Ratings

Date

01-07-2024

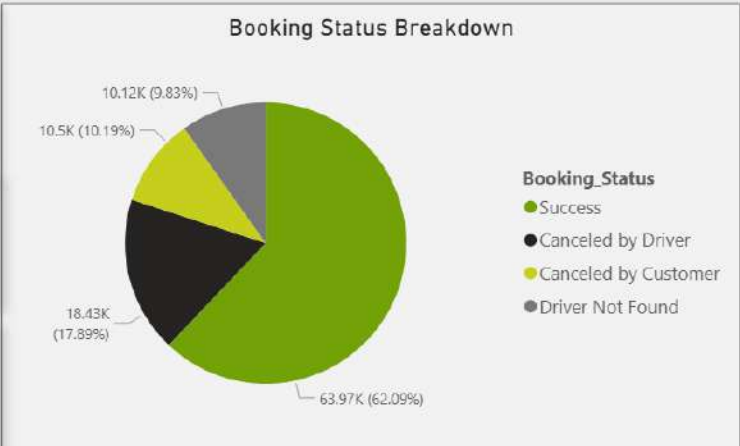
31-07-2024

Total Bookings

103024

Total Booking Value

35M





Overall



Vehicle Type



Revenue



Cancellation




Ratings

01-07-2024



31-07-2024



Vehicle Type	Total Booking Value	Success Booking Value	Avg. Distance Travelled	Total Distance Travelled
 Prime Sedan	8.30M	5.22M	25.01	235K
 Prime SUV	7.93M	4.88M	24.88	224K
 Prime Plus	8.05M	5.02M	25.03	227K
 Mini	7.99M	4.89M	24.98	226K
 Auto	8.09M	5.05M	10.04	92K
 Bike	7.99M	4.97M	24.93	228K
 E-Bike	8.18M	5.05M	25.15	231K



Overall



Vehicle Type



Revenue

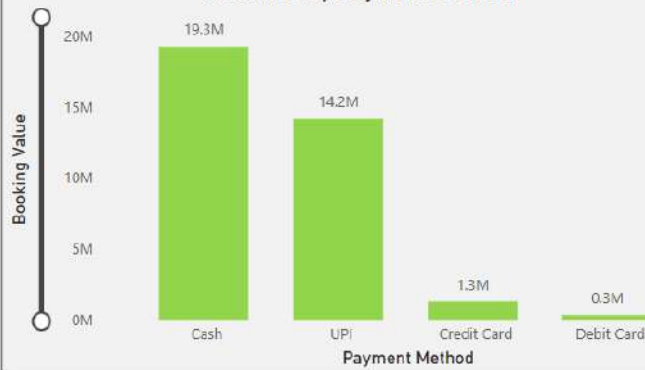


Cancellation



Ratings

Revenue By Payment Method



Date

01-07-2024

31-07-2024

Top 5 customers

Customer_ID	Sum of Booking_Value
CID308763	6281
CID353074	6110
CID734557	6177
CID785112	8025
CID836942	6019
Total	32612

Revenue By Payment Method





Overall



Vehicle Type



Revenue



Cancellation



Ratings

Date

01-07-2024

31-07-2024

Total Bookings

103024

Succeeded Bookings

63967

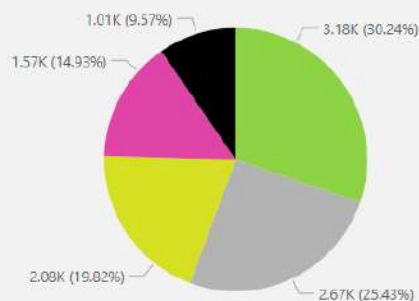
Cancelled Bookings

28933

Cancellation Rate

28.08

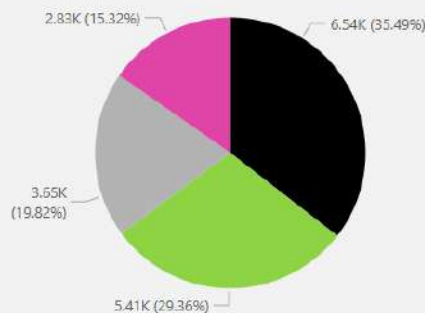
Cancelled Rides by Customers



Cancelled Rides by Customer

- Driver is not moving tow...
- Driver asked to cancel
- Change of plans
- AC is Not working
- Wrong Address

Cancelled Rides by Drivers



Cancelled Rides by Driver

- Personal & Car related...
- Customer related issue
- Customer was coughi...
- More than permitted ...



Overall



Vehicle Type



Revenue



Cancellation



Ratings

## Driver Ratings

						
Prime Sedan	Prime SUV	Prime Plus	Mini	Auto	Bike	E-Bike
3.99	4.01	4.00	3.99	4.00	3.98	4.01

## Customer Ratings

						
Prime Sedan	Prime SUV	Prime Plus	Mini	Auto	Bike	E-Bike
4.00	4.00	4.01	4.00	4.00	3.99	3.99