



\$311M

Total Sales

100

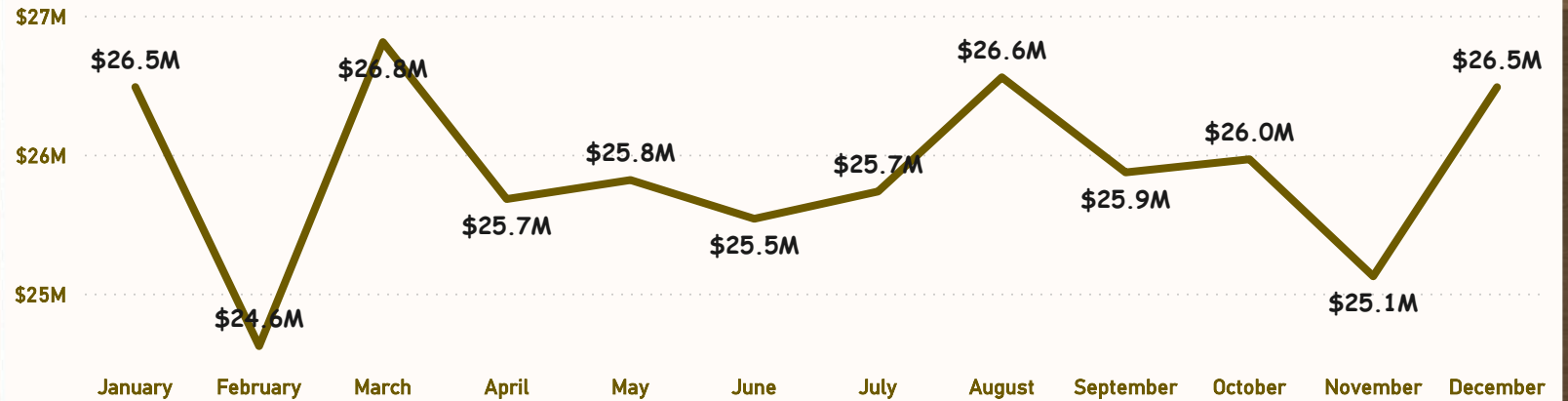
Total Production Workers

20

Total Agents

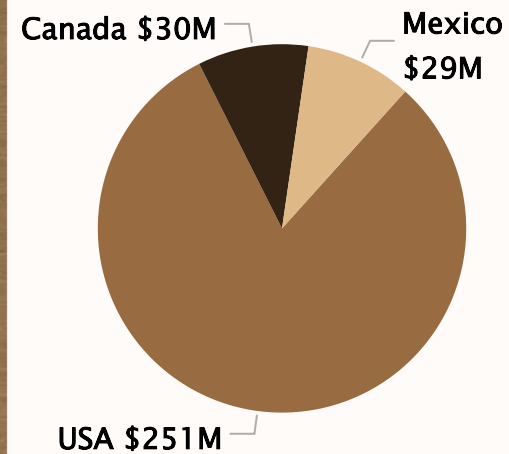
30

Total Salesman



Categories	Total Sales	Ratio
Category 1	\$12,592,057	4%
Category 10	\$31,073,256	10%
Category 2	\$31,013,576	10%
Category 3	\$31,283,175	10%
Category 4	\$31,169,868	10%
Category 5	\$43,565,867	14%
Category 6	\$18,042,998	6%
Category 7	\$43,581,359	14%
Category 8	\$37,353,855	12%
Category 9	\$31,010,640	10%

Sales by Countries



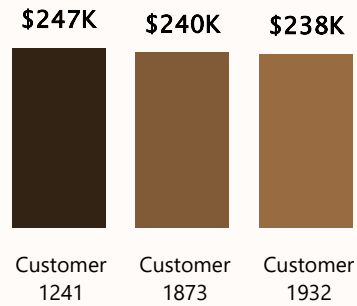
Products	Total Sales
Product 50	\$6,423,413
Product 5	\$6,352,230
Product 37	\$6,434,275
Product 3	\$6,360,073
Product 26	\$6,375,090
Product 23	\$6,533,783
Product 16	\$6,564,156
Product 14	\$6,542,346
Product 11	\$6,458,425
Product 1	\$6,463,771



Month

- ☐ Select all
- ☐ January
- ☐ February
- ☐ March
- ☐ April
- ☐ May
- ☐ June
- ☐ July
- ☐ August
- ☐ September
- ☐ October
- ☐ November
- ☐ December

Top 3 Customers



Salesman by Region

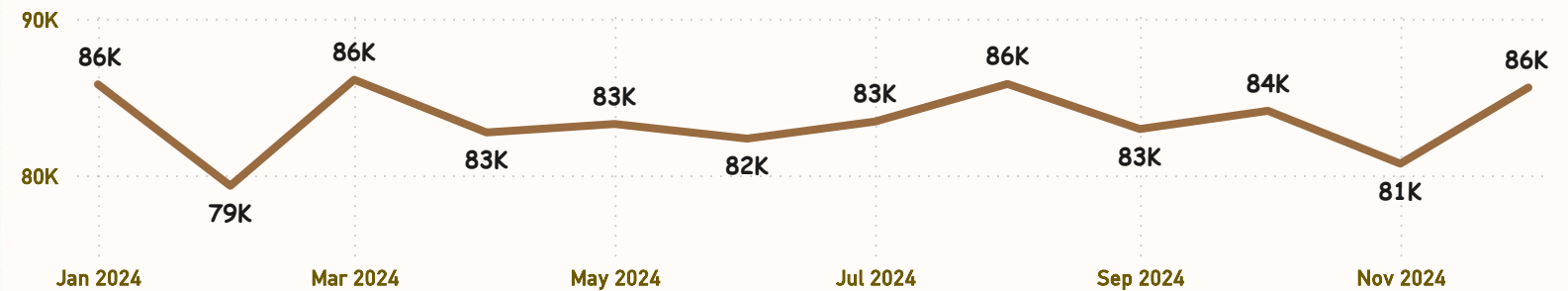


Top Salesman

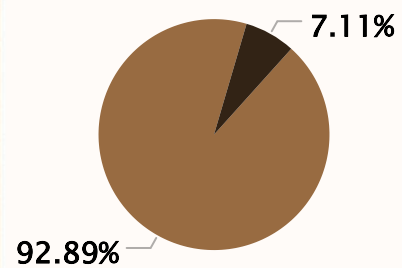
Salesman 8



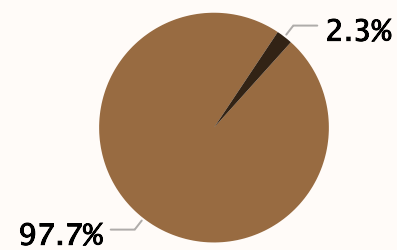
Sum of Sold Quantity



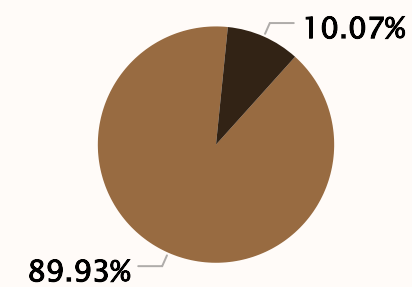
Export Sales



Key Customers



Late Deliveries



20K

Damaged Goods Sum

339K

Production Sum



20K

Number of Calls

599

Max Call Duration

30

Min Call Duration

Agent Name	Total Rating	Average Rating	Average Duration
Agent 19	3,758	3.54	314.79
Agent 7	3,628	3.55	317.63
Agent 13	3,619	3.59	318.13
Agent 16	3,615	3.53	321.64
Agent 2	3,604	3.61	323.45
Agent 10	3,602	3.56	305.49
Agent 12	3,600	3.58	307.94
Agent 4	3,594	3.50	308.80
Agent 11	3,590	3.62	320.03
Agent 8	3,582	3.57	308.73
Agent 3	3,574	3.49	322.05
Agent 1	3,556	3.55	316.21
Agent 14	3,553	3.57	315.70
Agent 9	3,553	3.62	308.73
Agent 5	3,540	3.51	321.72
Agent 15	3,506	3.56	320.09
Agent 20	3,487	3.53	311.32
Agent 17	3,460	3.57	316.47
Agent 6	3,374	3.61	312.22
Agent 18	3,357	3.50	311.18

Who called the Most Number of Calls

Customer 30	23
Customer 792	23
Customer 1028	21
Customer 1070	20
Customer 1901	20
Customer 760	20
Customer 1159	19
Customer 1476	19
Customer 1895	19
Customer 509	19
Customer 577	19
Customer 812	19
Customer 876	19



Location

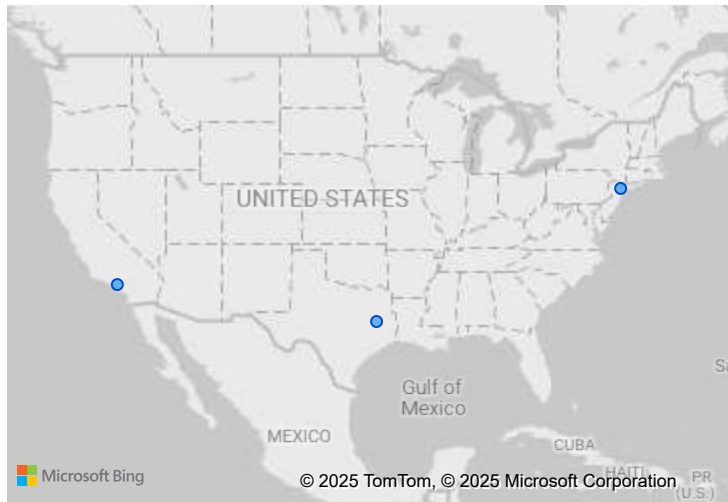
Select all

Houston


Los Angeles

New York

Location of WareHouse



Holding more than 60 days



product_name	Houston	Los Angeles	New York
Product 1	8	5	8
Product 10	70	90	90
Product 11	66	88	99
Product 12	36	168	72
Product 13	65	52	130
Product 14	84	126	84
Product 15	120	105	75
Product 16	96	48	32
Product 17	102	34	68
Product 18	90	126	18
Product 19	38	95	152
Product 2	10	12	8
Product 20	140	200	80
Product 21	168	126	147
Product 22	220	132	154
Product 23	92	138	207
Product 24	216	120	144
Product 25	150	175	225
Product 26	208	130	182
Total	8427	8248	8500