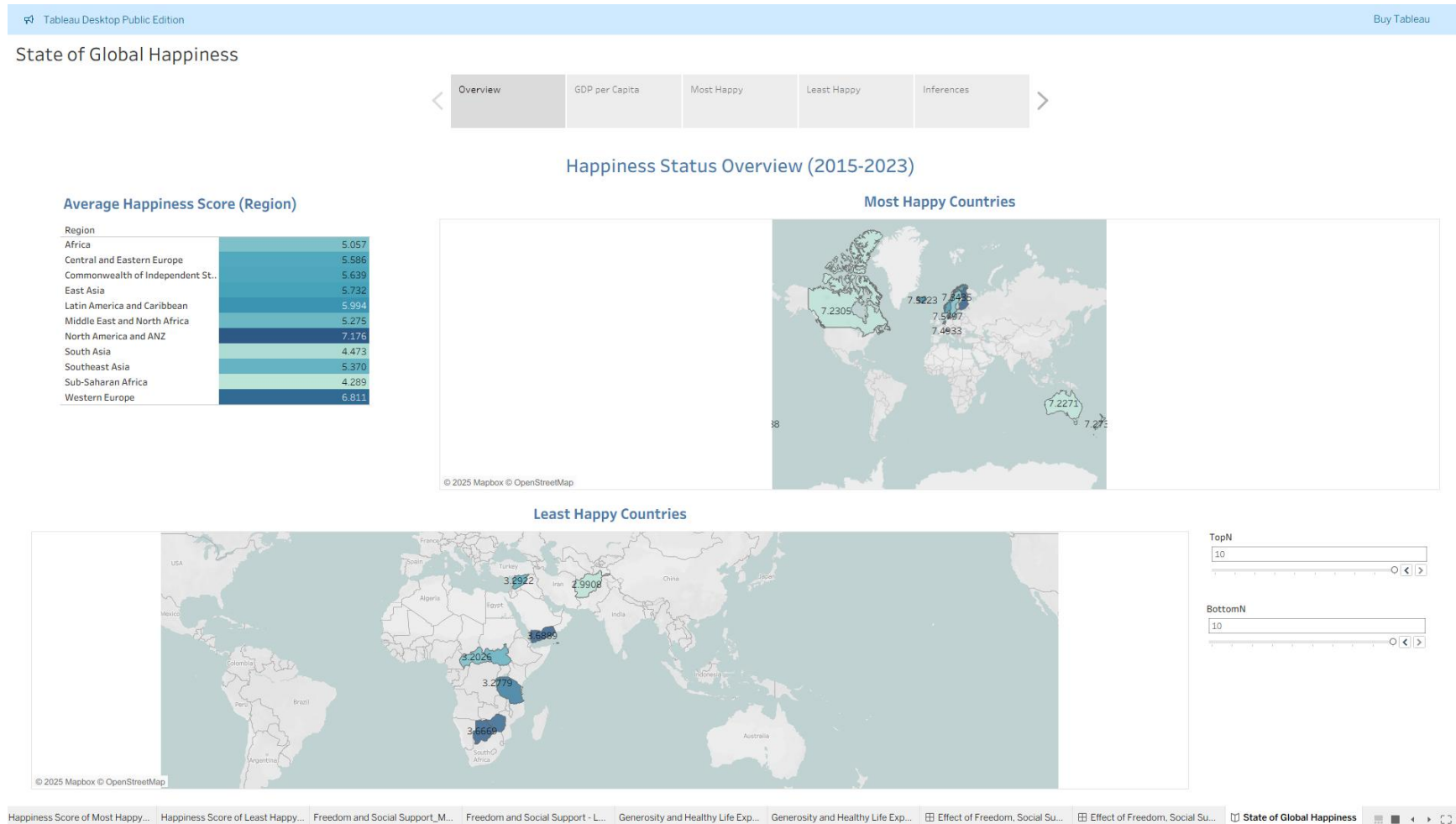
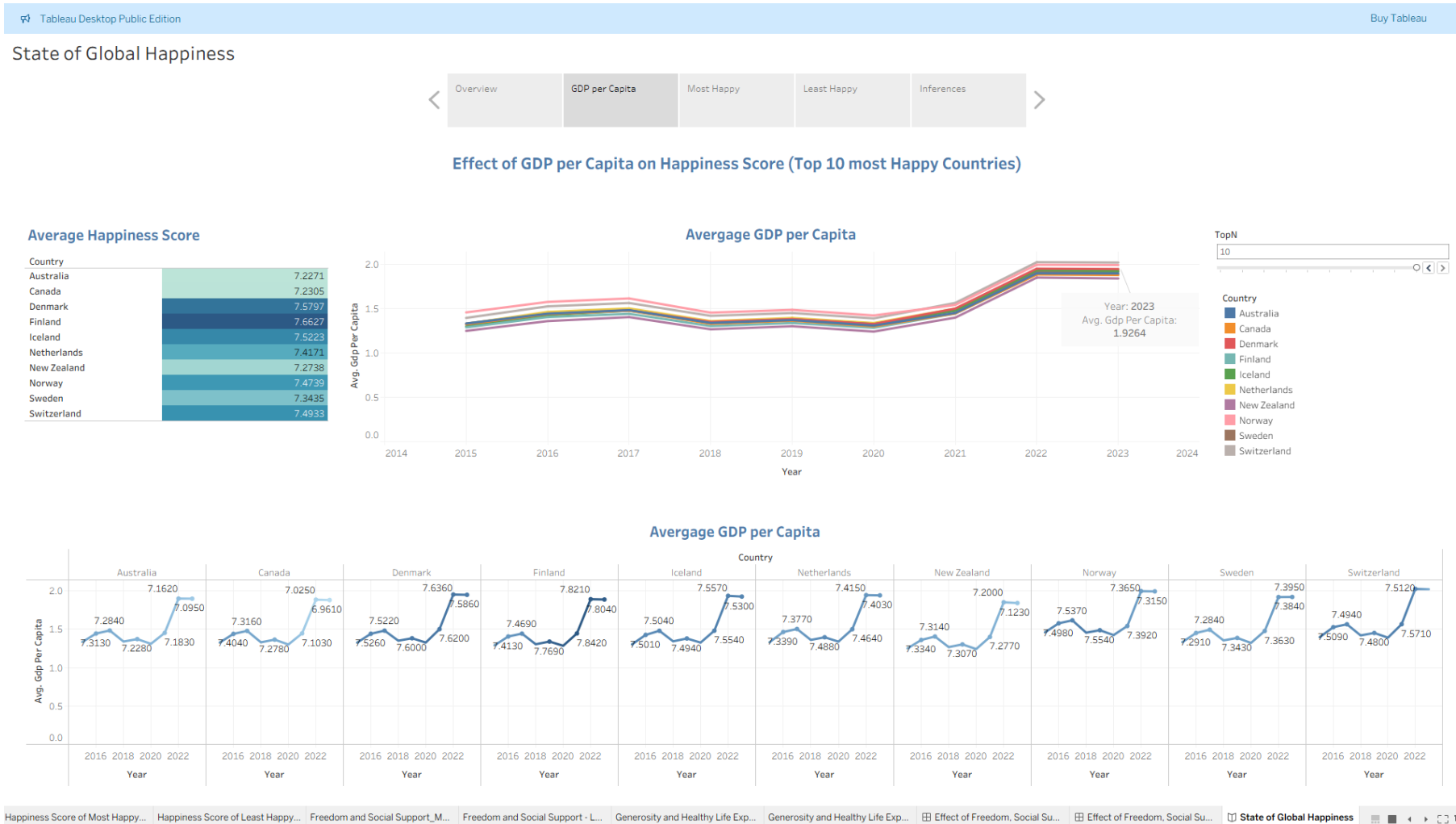


Part 6 | Task 1 & 2



Part 6 | Task 1 & 2



Part 6 | Task 1 & 2

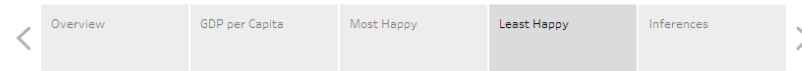


Part 6 | Task 1 & 2

Tableau Desktop Public Edition

Buy Tableau

State of Global Happiness



Effect of Freedom, Social Support, Generosity and Healthy Life Expectancy
(Least Happy Countries)

Happiness Score of Least Happy Countries

Country	2014	2015	2016	2017	2018	2019	2020	2021	2022	2023	2024
Afghanistan	3.575	3.360	3.794	3.632	3.203	2.567	2.523	2.404	1.859		
Botswana	4.332	3.974	3.766	3.590	3.488	3.479	3.467	3.471	3.435		
Burundi	2.905	2.905	2.905	2.905	3.775	3.775	3.775	3.775			
Malawi	4.292	4.156	3.970	3.587	3.410	3.538	3.600	3.750	3.495		
Rwanda	3.465	3.515	3.471	3.408	3.334	3.312	3.415	3.268			
South Sudan		3.832	3.591	3.254	2.853	2.817					
Syria	3.006	3.069	3.462	3.462	3.462						
Tanzania	3.781	3.666	3.349	3.303	3.476	3.623	3.702	3.694			
Togo	2.839	3.303	3.495	3.999	4.085	4.187	4.107	4.112	4.137		

BottomN

10

Measure Names

Avg. Freedom To Make Life Choices
Avg. Social Support

Measure Names

Avg. Generosity
Avg. Healthy Life Expectancy

