

Credit Card Transaction Report

Revenue

55M

Transactions

45M

Total Interest

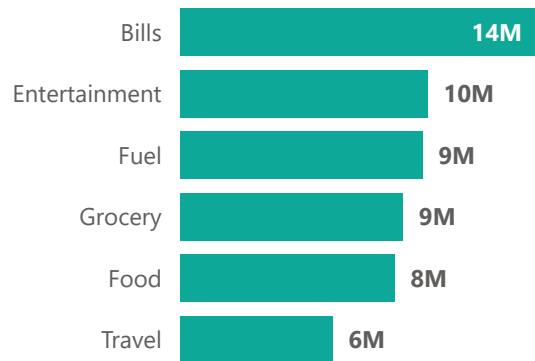
7.84M

Volume

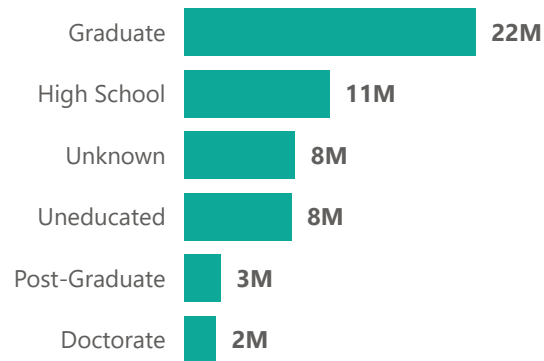
656K

Card_Category	Sum of Revenue	Sum of Total_Trans_Amt	Sum of Interest_Earned
Blue	46139398	36957875	64,95,887.74
Gold	2454072	2024078	3,73,784.16
Platinum	1135608	953314	1,61,629.05
Silver	5586332	4586746	8,12,081.28
Total	55315410	44522013	78,43,382.23

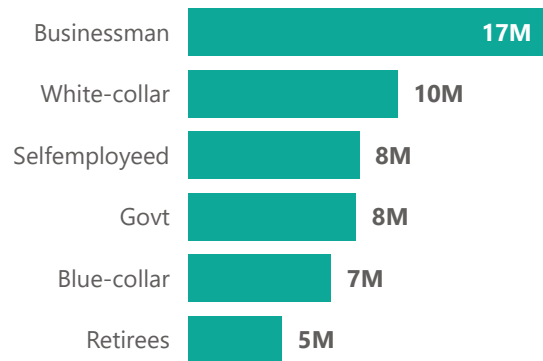
Revenue by Expenditure Type



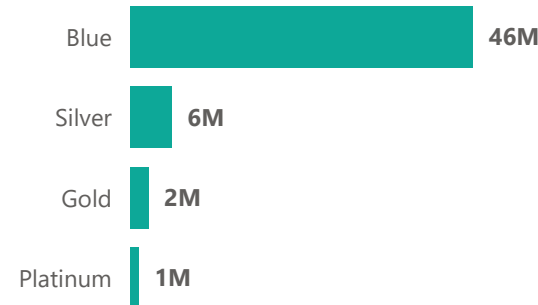
Revenue by Education Type



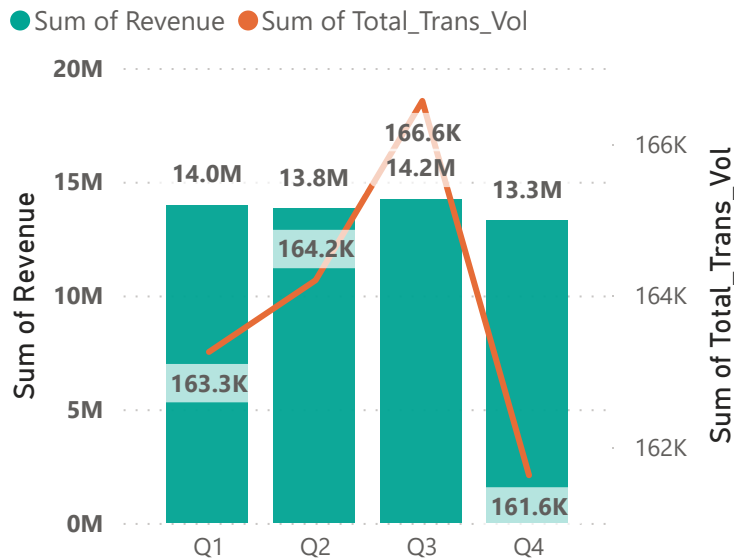
Revenue by Job Type



Revenue by Card Type



QTR Revenue and Total Transactions



Week Start Date

All

F

M

Silver

Blue

Gold

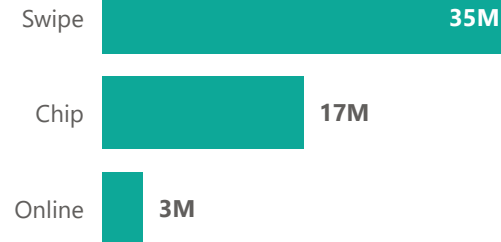
Platinum

Med

High

Low

Revenue by Use Type



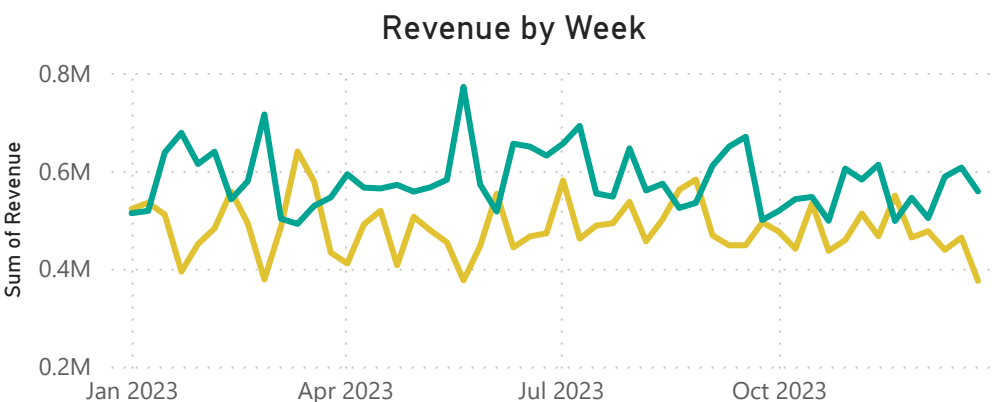
Credit Card Customer Report

Revenue
55M

Income
576M

Total Interest
7.84M

CSS
3.19



Q4

Q3

Q2

Q1

Week Start Date

All

Swipe

Online

Chip

Silver

Blue

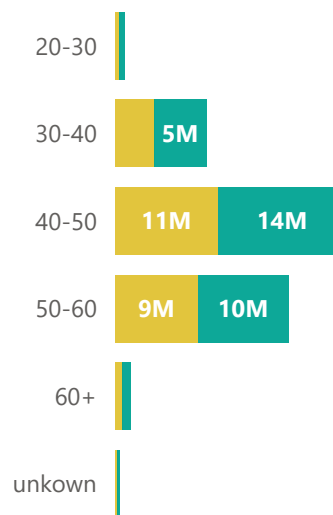
Gold

Platinum

M
30M

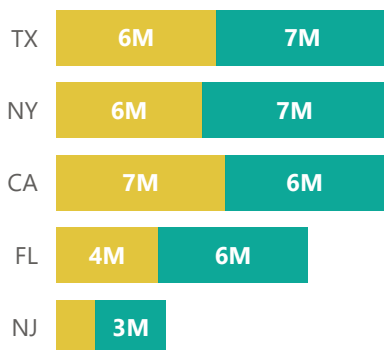
F
25M

Revenue by Age Group

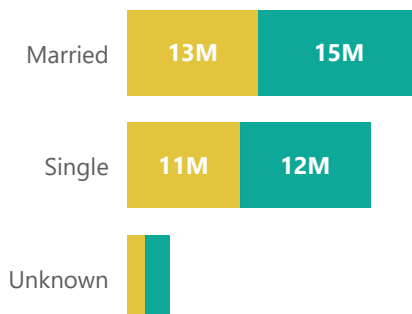


Customer_Job	Sum of Revenue	Sum of Income	Sum of Interest_Earned
Blue-collar	6904279	72262158	9,52,800.57
Businessman	17387832	186959919	25,39,390.31
Govt	8111701	88773989	11,60,016.37
Retirees	4535184	48675030	6,30,359.24
Selfemployed	8261758	75313288	11,19,741.81
White-collar	10114656	103930055	14,41,073.93
Total	55315410	575914439	78,43,382.23

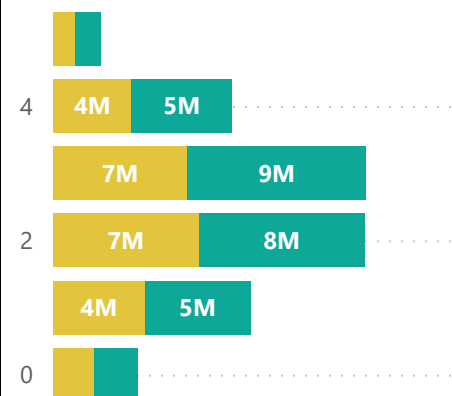
Revenue by State



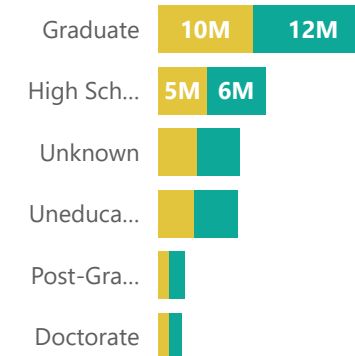
Revenue by Marital Status



Revenue by Job



Revenue by Education



Revenue by Income Group

