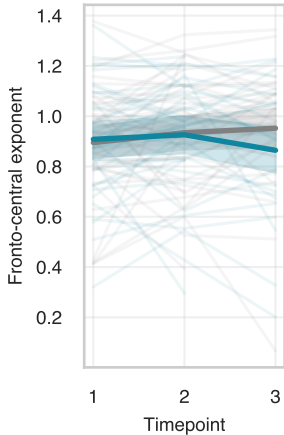
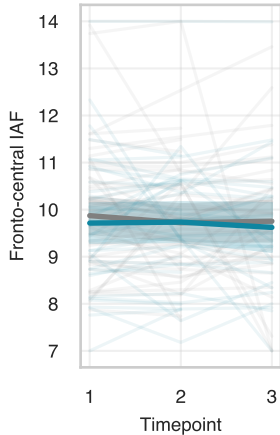


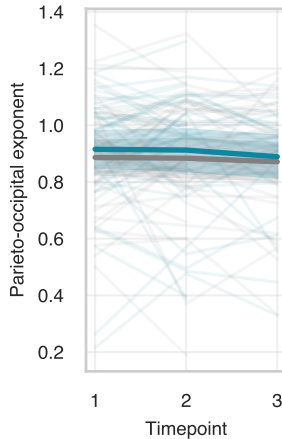
T1:  
 $\beta = 0.058$ ,  $p = 0.786$   
T1-to-T2:  
 $\beta = -0.095$ ,  $p = 0.626$   
T1-to-T3:  
 $\beta = -0.444$ ,  $p = 0.040$



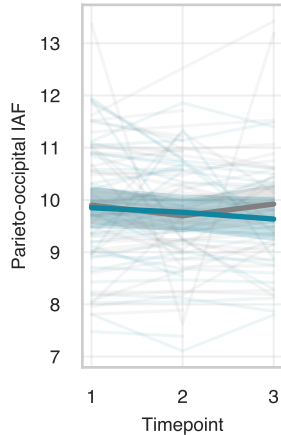
T1:  
 $\beta = -0.117$ ,  $p = 0.594$   
T1-to-T2:  
 $\beta = 0.127$ ,  $p = 0.438$   
T1-to-T3:  
 $\beta = 0.020$ ,  $p = 0.946$



T1:  
 $\beta = 0.139$ ,  $p = 0.525$   
T1-to-T2:  
 $\beta = -0.002$ ,  $p = 0.993$   
T1-to-T3:  
 $\beta = -0.054$ ,  $p = 0.799$



T1:  
 $\beta = -0.045$ ,  $p = 0.848$   
T1-to-T2:  
 $\beta = 0.106$ ,  $p = 0.617$   
T1-to-T3:  
 $\beta = -0.214$ ,  $p = 0.259$



Group  
Control LIFE