

Creación de la visualización y entrega del proyecto

Covid Metrics

Total Cases

258.7M

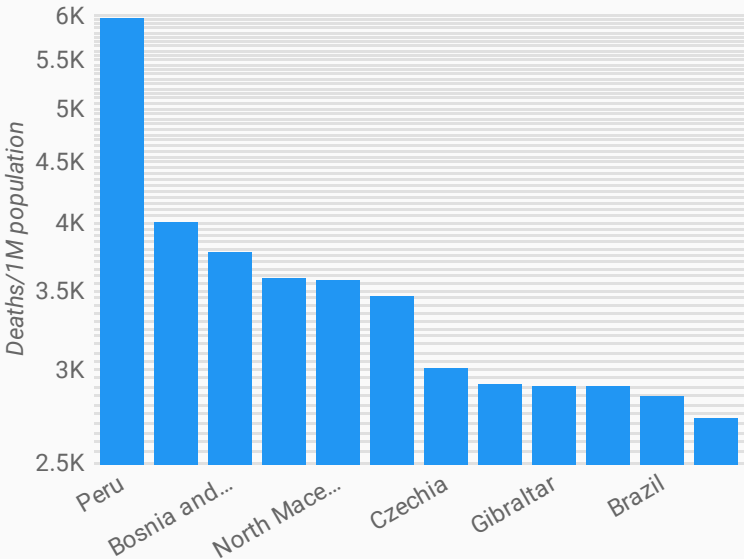
Total Deaths

5.2M

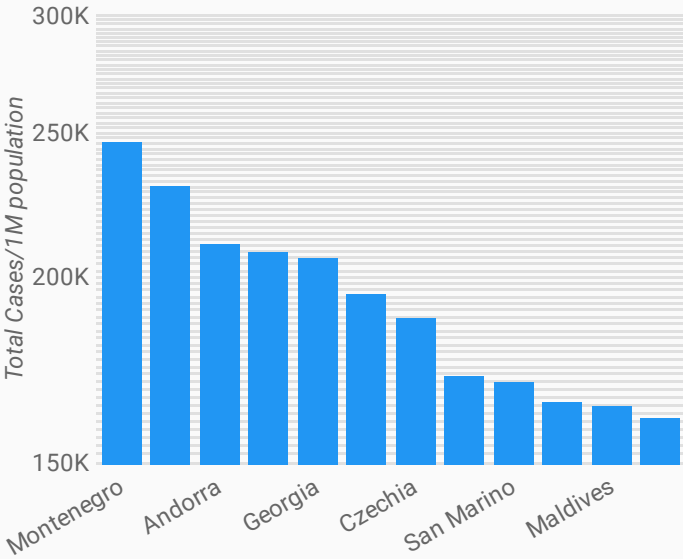
Total Recovered

232.4M

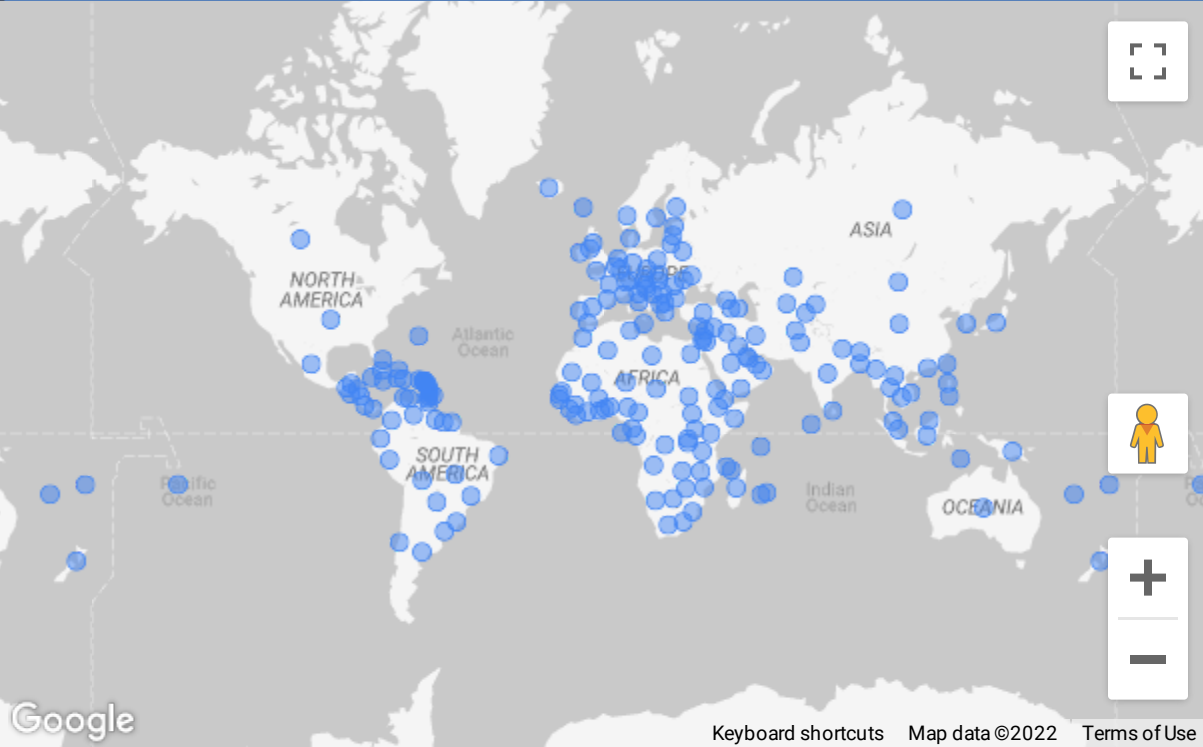
Total Deaths/1 M



Total Cases/1 M



Total Cases/1M Population




Info Countries

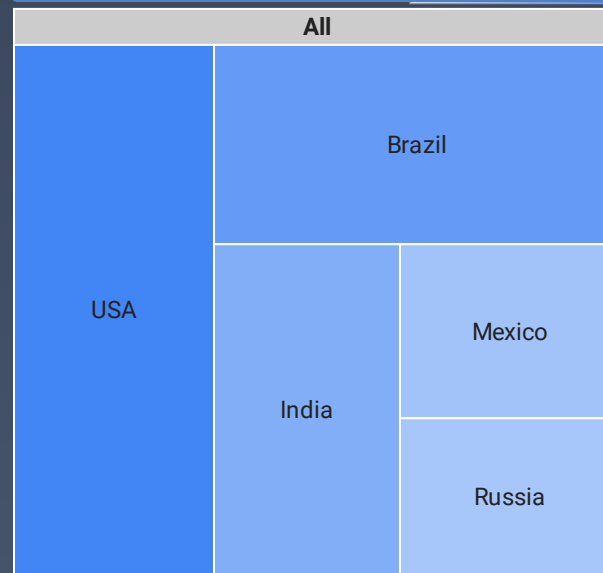
Country	Total Cases	Total Deaths	Total Recovered
USA	48,754,985	794,965	38,634,642
India	34,526,480	466,147	33,946,749
Brazil	22,019,870	612,842	21,230,357
UK	9,932,408	144,137	8,791,315
Russia	9,400,835	266,579	8,089,694
Turkey	8,596,410	75,235	8,120,882
France	7,420,237	118,555	7,062,277
Iran	6,088,009	129,177	5,807,089
Germany	5,439,263	99,954	4,680,000
Argentina	5,315,989	116,382	5,182,821
Spain	5,096,538	87,832	4,907,344
Grand total	258,696,594	5,179,208	232,367,240

Creación de la visualización y entrega del proyecto

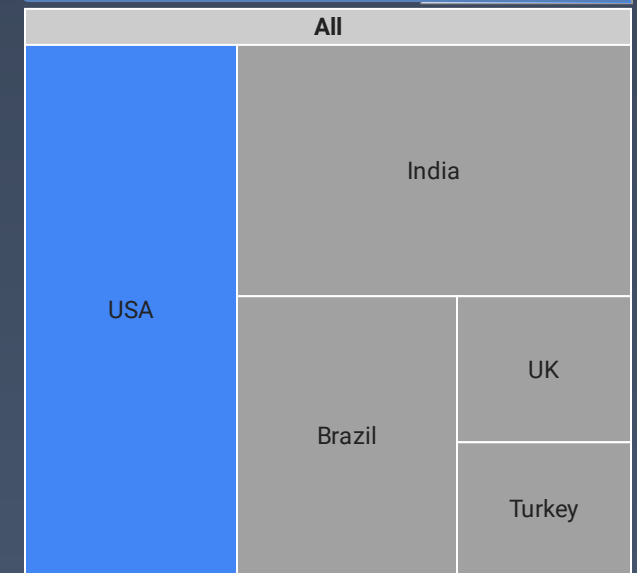
Top 5: Total Cases




Top 5: Total Deaths



Top 5: Total Recovered



Top 5: Total Cases/1M



Top 5: Total Deaths/1 M



Top 5: Total Recovered/1M

