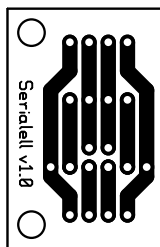
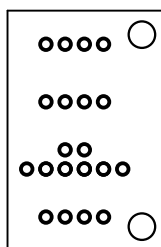




1. Table of Contents (This Page)  
Created on Tue Mar 12 17:29:21 2013


- 2. solder
- 3. component
- 4. plated-drill
- 5. componentmask
- 6. soldermask
- 7. topsilk
- 8. bottomsilk
- 9. topassembly
- 10. bottomassembly
- 11. fab

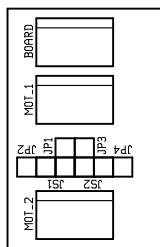






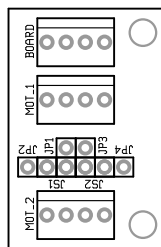
















There are 2 different drill sizes used in this layout, 26 holes total

Symbol	Diam. (Inch)	Count	Plated?	Title: (unknown) - Fabrication Drawing
Y	Ø 0.40	24	YES	Author: Xaan Sampaio
+	Ø 0.126	2	YES	Date: mar 12 mar 2013 16:29:21 GMT UTC



Board outline is the centerline of this path