



FILTER PANNEL

Year
All

Month_Name
All

State
All

Segment
All

2.26M

Total_Sales



5K

Total_Orders



793

Total_Customers



3.96

AVG_Shipping_Time



459.48

AVG_Order_Value

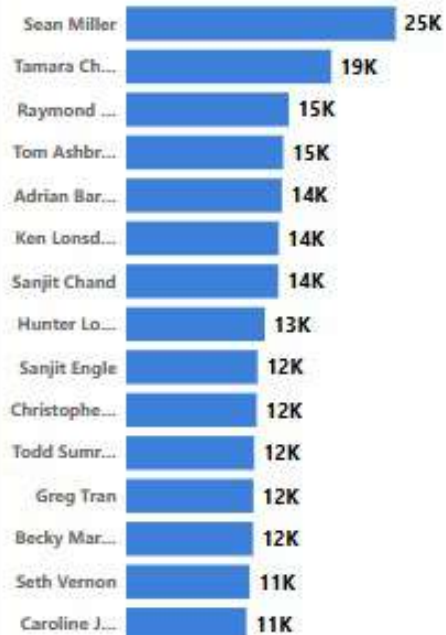


6.21

Orders_per_Customer

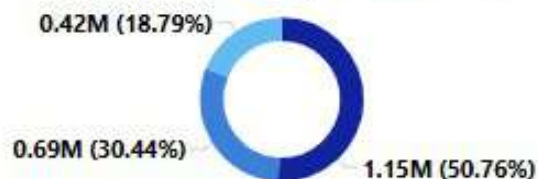


Top 15 Customer By Sales



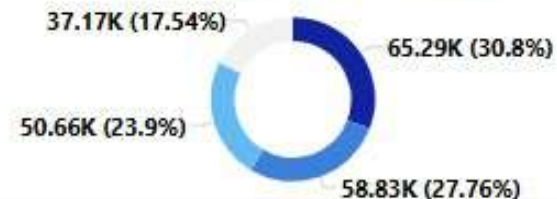
Sales By Customer Segment

Segment • Consumer • Corporate • Home Office

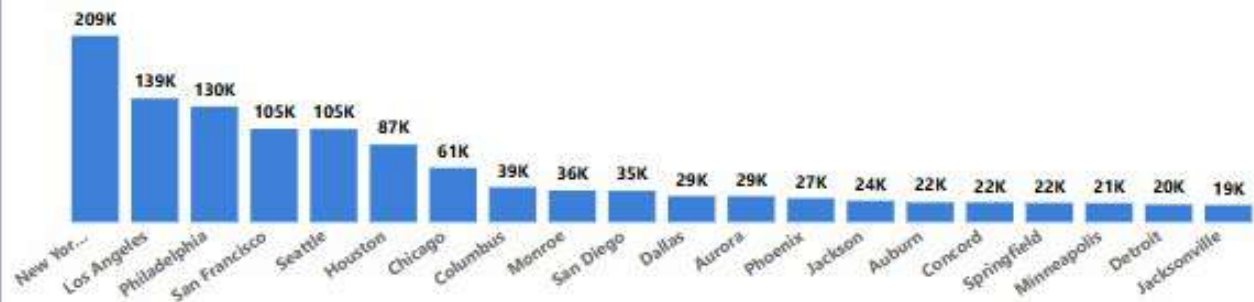


Sales By Region

Region • East • West • Central • South



Top 20 Cities By Sales





FILTER PANEL

Year

All

Month_Name

All

State

All

Region

All

2.26M

Total_Sales



5K

Total_Orders



793

Total_Customers



3.96

AVG_Shipping_Time



2.85K

AVG_Sales_per_Customer

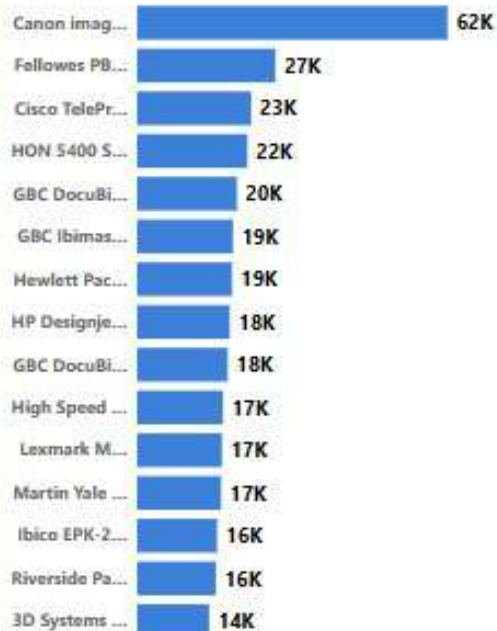


459.48

AVG_Order_Value



Top 15 Products By Sales



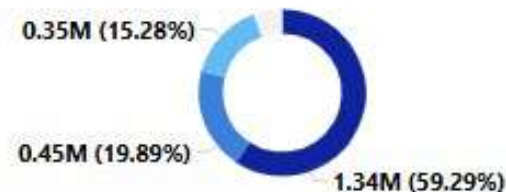
Sales By Category

Category • Technology • Furniture • Office Supplies

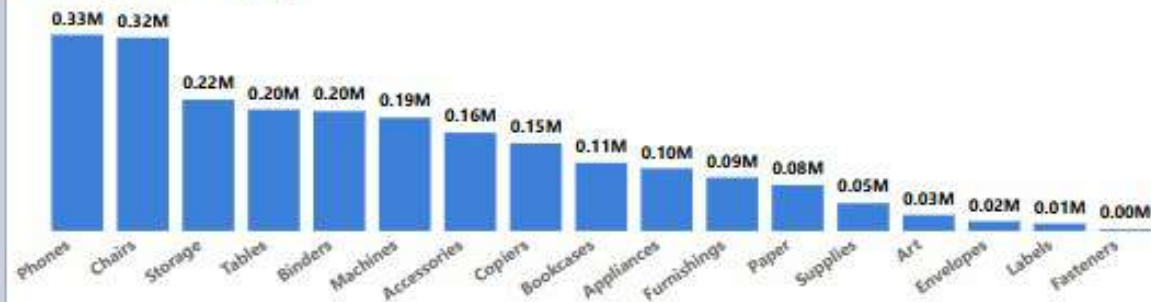


Sales By Ship Mode

Ship Mode • Standar... • Second ... • First Class • Same ...



Sales By SubCategory





FILTER PANNEL

Year
2018

Month_Name
All

Ship Mode
All

Category
All

722.05K

Total_Sales



2K

Total_Orders



793

Total_Customers



3.91

AVG_Shipping_Time



434.71

AVG_Order_Value

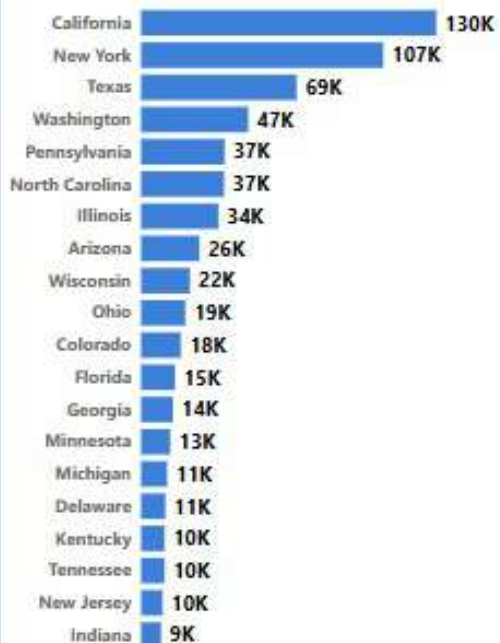


2.09

Orders_per_Customer



Top 20 States By Sales



Sales vs Previous Sales

