

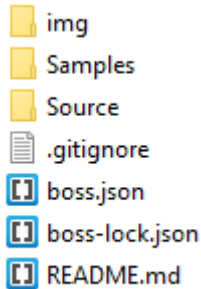
INSTALANDO O Swagger (DELPHI)



Sumário

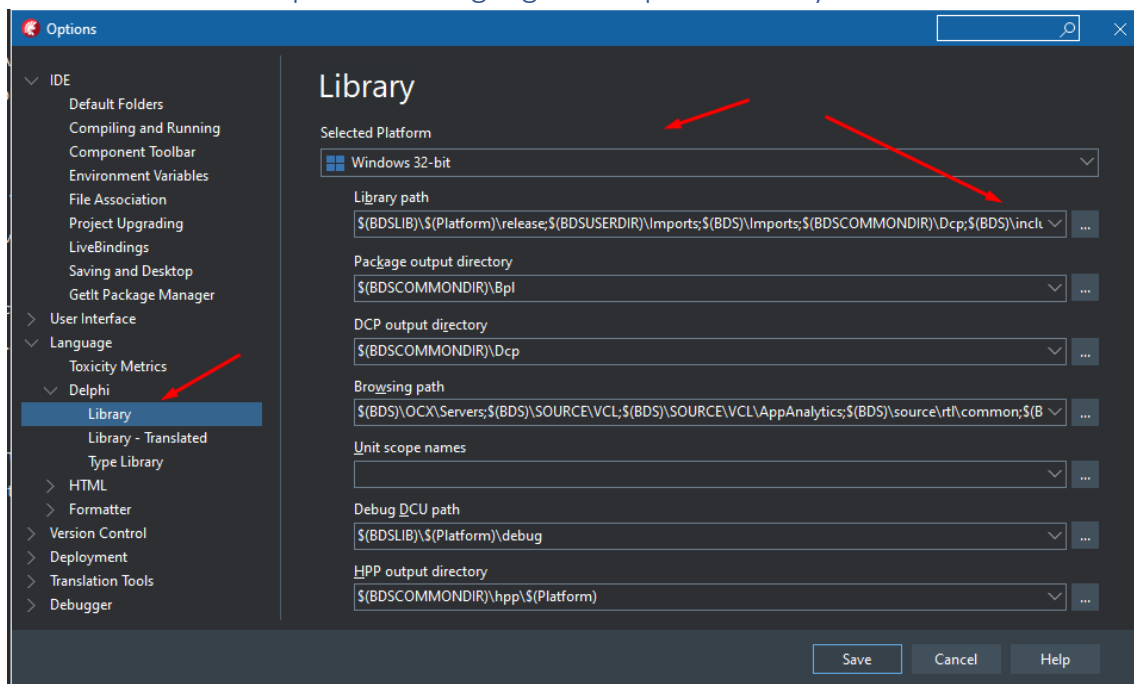
1.	Clonar os fontes do Swagger em “C:\Componentes\gbswagger”	3
2.	Importar o projeto do Swagger no Delphi	3
2.1.	Tools -> Options -> Language -> Delphi -> Library	3
2.2.	No Library Path adicionar a pasta Source\Horse, Source\Core do gbswagger, Source\Resources e Source\Validator	4
2.3.	Fechar e Abrir o Delphi.....	4

1. Clonar os fontes do Swagger em
"C:\Componentes\gbswagger"
(<https://github.com/gabrielbaltazar/gbswagger>)

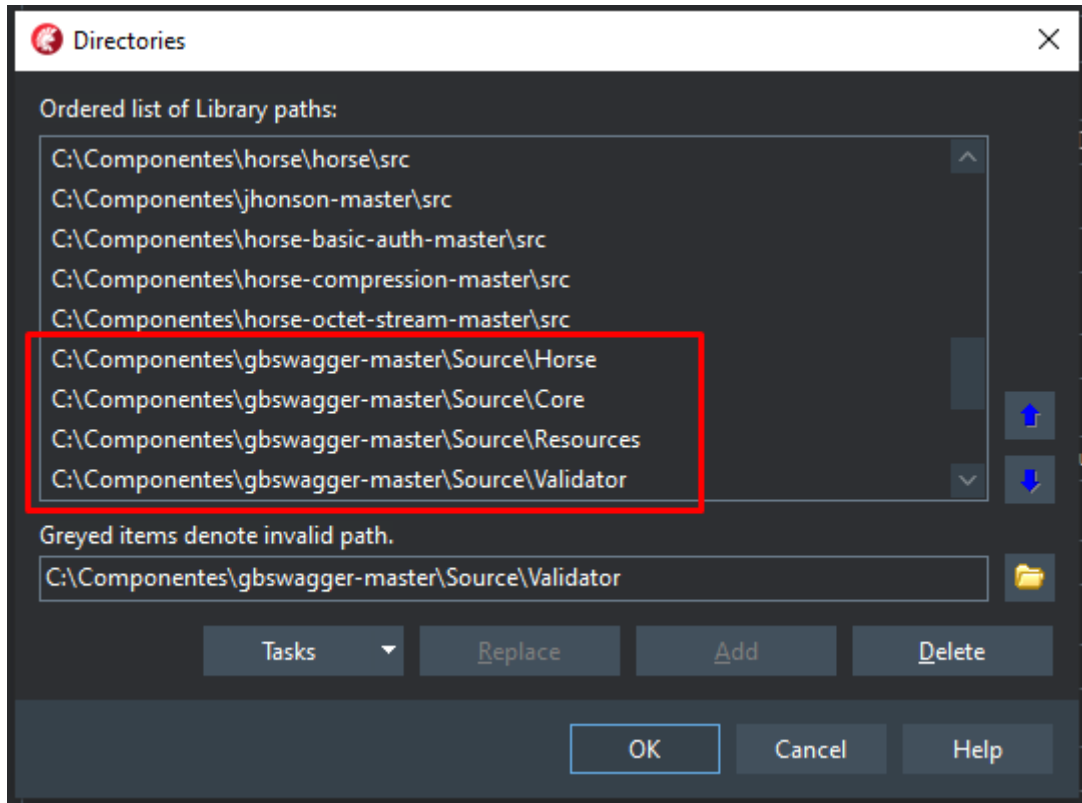


2. Importar o projeto do Swagger no Delphi

2.1. Tools -> Options -> Language -> Delphi -> Library



- 2.2. No Library Path adicionar a pasta Source\Horse, Source\Core do gbswagger, Source\Resources e Source\Validator



- 2.3. Fechar e Abrir o Delphi