

# Introduction

Please develop web based applications using ReactJS, REST API using Java/Go/Python/JS, Database MySQL/PostgreSQL given below requirements. Please upload the project to your GitHub repository (can be a separate or different project) with “.README.md” to explain about the project, tech-stack, database design (utilise informations from input and output displayed in UI)and step-by-step how to run in local and/or Dockerfile to run the project. Feel free to use any framework and library. You can do assumptions/improvement if any requirement here was not clear enough.

## Features

### 1. Login

<div><p>Corporate Account No.</p><input type="text" value="Corporate Account No."/></div> <div><p>User ID</p><input type="text" value="User ID"/></div> <div><p>Login password</p><input type="password" value="Login password"/></div> <div><p>Login</p></div> <div><p>Without Account? <a href="#">Register Now &gt;</a></p></div>	<p><b>Front End Requirement:</b></p> <ul style="list-style-type: none"><li>- Password can visible when click “eye” icon</li><li>- Please analyse and implement success/failure state after click Login Button and Register Now link</li></ul> <p><b>API Requirement:</b></p> <ul style="list-style-type: none"><li>- API for Button Login: validate if authenticated or not, if authenticated return Access Token, Corporate Information, User Information.</li></ul> <p><u><i>Note: using strong password encryption/hashing in the database is a plus point.</i></u></p>
--	--

## 2. Register

Corporate Account No.

Corporate Name

User ID

User Name

Role

Phone No.

Email

Verification Code

Already have an account? [Login Now >](#)

### Front End Requirement:

- All field is required
- Role is dropdown (options: Maker, Approver)

Role

Maker

Approver

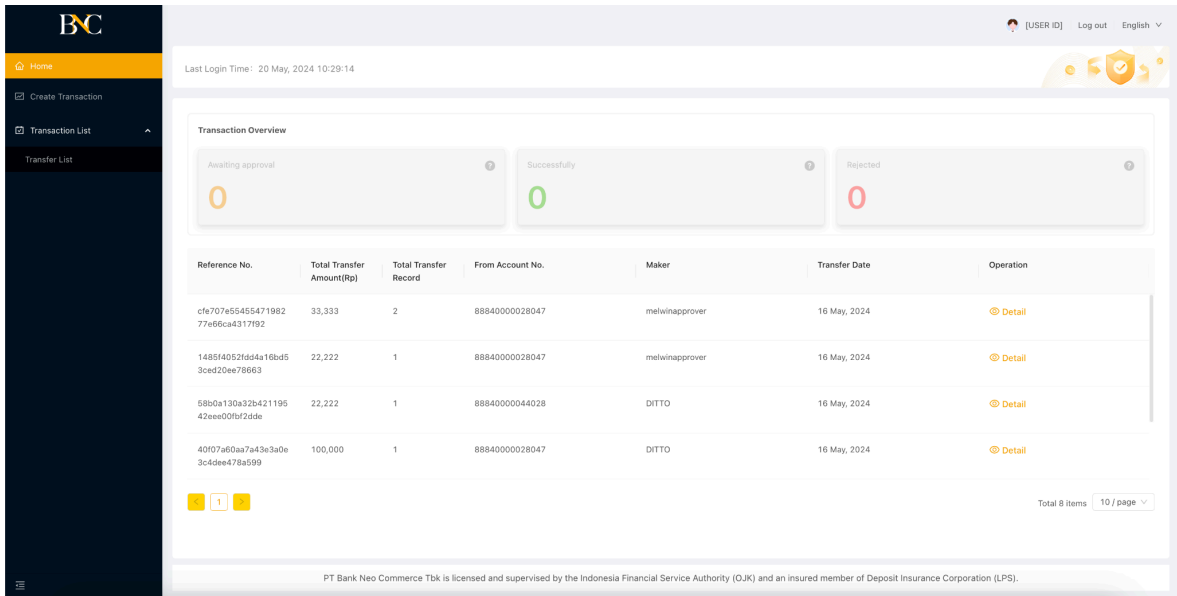
- Phone number area is dropdown
- Validate phone numeric
- Validate email format
- Please analyse and implement success/failure state after click Submit Button

### API Requirement:

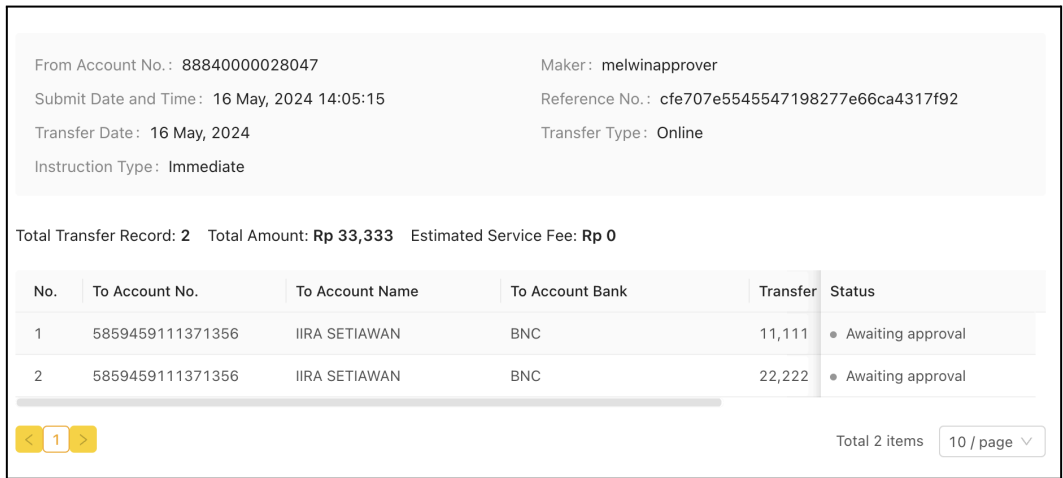
- API Send OTP Code: generate six random unique numbers
- API Submit Registration
  - All field is required validation
  - Corporate Bank Account Number is unique validation
  - User ID is unique validation
  - Validate phone numeric
  - Validate email format
  - Validate OTP Code

**Note: sending OTP to email is a plus point.**

# As Maker Role:



# Popup Detail



# Front End Requirement:

- User can view total transaction for each status (Awaiting Approval, Approved, Rejected)
- User can view the transactions that status is "Awaiting Approval" with pagination

## List Column:

- Reference No.
- Total Transfer Amount(Rp)
- Total Transfer Record
- From Account No.
- Maker
- Transfer Date
- Operation (fixed/stick to right)
- User can view detail data in popup

## List Column in Table:

- No
- To Account No
- To Account Name
- To Account Bank
- Transfer Amount
- Description
- Status (fixed/stick to right)

# API Requirement:

- API Get Transaction Overview
- API Get Transaction List (for Maker including all status: Awaiting Approval, Approved, Rejected)
- API Get Transaction Detail

Note: implement server side pagination is a plus point

## As Approver Role:

The screenshot shows the 'Transaction Overview' page for an Approver. The top navigation bar includes the BC logo, a Home button, and a Transaction List menu. The main content area displays a 'Transaction Overview' section with three summary cards: 'Awaiting approval' (0), 'Successfully' (0), and 'Rejected' (0). Below these is a table of transactions with columns for Reference No., Total Transfer Amount (Rp), Total Transfer Record, From Account No., Maker, Transfer Date, and Operation. The table lists four transactions, each with 'Approve', 'Reject', and 'Detail' actions. A footer note states: 'PT Bank Neo Commerce Tbk is licensed and supervised by the Indonesia Financial Service Authority (OJK) and an insured member of Deposit Insurance Corporation (LPS)'.

Reference No.	Total Transfer Amount (Rp)	Total Transfer Record	From Account No.	Maker	Transfer Date	Operation
cfe707e5545547198277e66ca4317f92	33,333	2	88840000028047	melwinapprover	16 May, 2024	<a href="#">Approve</a> <a href="#">Reject</a> <a href="#">Detail</a>
1485f4052fdd4a16bd53ced20ee78663	22,222	1	88840000028047	melwinapprover	16 May, 2024	<a href="#">Approve</a> <a href="#">Reject</a> <a href="#">Detail</a>
58b0a130a32b42119542eee0fbf2dde	22,222	1	88840000044028	DITTO	16 May, 2024	<a href="#">Approve</a> <a href="#">Reject</a> <a href="#">Detail</a>
40f07a60aa7a43e3a0e3c4dee478a599	100,000	1	88840000028047	DITTO	16 May, 2024	<a href="#">Approve</a> <a href="#">Reject</a> <a href="#">Detail</a>

## Popup Detail

Same as Maker

## Front End Requirement:

Same as Maker, but with additional Operation for Approver role:

- User can Approve or Reject the transaction
  - When click Approve or Reject, there is popup confirmation, upon user confirmation call API Audit Transaction
  - After Approve or Reject, the data in homepage should be reloaded (only the data is reloaded, not whole page/window)

## API Requirement:

Same as Maker, but with additional:

- API Get Transaction List (for Approver only get Awaiting Approval status)
- API Audit Transaction, set transaction status to Approved or Rejected.

Note: implement server side pagination is a plus point

#### 4. Create Transaction (Maker role only)

**BNC**

User Nme Log out English

Create Transaction

Please enter transfer information

Choose Your Template  
Only xls or xlsx format is support

Download Template

\* Instruction Type

☐ Immediate ☐ Standing Instruction

\* Total Transfer Record

Please Input

\* Transfer Amount

Rp Please Input amount

Next

#### Show/Hide Transfer Date and Transfer Time when choosing Standing Instruction:

\* Instruction Type

☐ Immediate ☒ Standing Instruction

\* Transfer Date

Please Select

\* Transfer Time

Please Select

#### Front End Requirement:

- All field is mandatory
- Link download template will provide user with .csv file containing columns: to\_bank\_name , to\_account\_no, to\_account\_name, transfer\_amount
- Instruction Type is single option (like radio button), when choosing “Standing Instruction” fields will be shown: Transfer Date (date picker, option later than today), Transfer Time (time picker); when choosing “Immediate” option the two fields will be back to hidden
- Click button Next will validate Total Transfer Record and Total Transfer Amount should be matched with data uploaded, when passing validation go to the next step
- Confirmation Page, upon user confirmation call API Submit Batch Transfer, then show Complete page

#### API Requirement:

- API Upload Transaction (.csv), validate csv columns should contains, as sequence, as format: to\_bank\_name (numeric), to\_account\_no (numeric), to\_account\_name, transfer\_amount (decimal)
- API Submit Batch Transfer: when Maker submit, the status is Waiting for Approval; otherwise when Approver submit, the status will be automatically Approved (final status)

Note: using multi-threading to do validation and/or batch insert to database is a plus point.

Confirmation Page:

Create Transaction

Total Transfer Record : 2


Total Transfer Amount : Rp 140,000

From Account No. : 88840000028047

Instruction Type : Immediate

Confirm

Error Upload:



Choose Your Template

Only xls or xlsx format is support

Download Template

Other\_bank\_transfer.xls

After detection, there are 2 transfer record and 1 records error no match account name query by issuing bank. Please reupload your template

Instruction Type

☐ Immediate

☐ Standing Instruction

Total Transfer Record


Please Input

Transfer Amount

Rp | Please Input amount

Next

Success Upload:



Choose Your Template

Only xls or xlsx format is support

Download Template

Other\_bank\_transfer.xls

After detection, there are 2 transfer record , the total transfer amount is Rp800.000.000

Instruction Type

☐ Immediate

☐ Standing Instruction

Total Transfer Record


Please Input

Transfer Amount

Rp | Please Input amount

Next

## Complete Page



[Home](#)

[Fund Transfer](#)


[Transaction List](#)

[USER\_ID]

Log out

English

Create Transaction



### Submitted successfully, waiting for review

The transfer application will be invalidated on 23:59, please notify approver for review in time

Total Transfer Record: 2

Total Transfer Amount: Rp 140,000

From Account No.: 88840000028047

Instruction Type: Immediate

Transfer Type: Online

Reference No.: ee9d43dc3daf4186ba667632924e2913

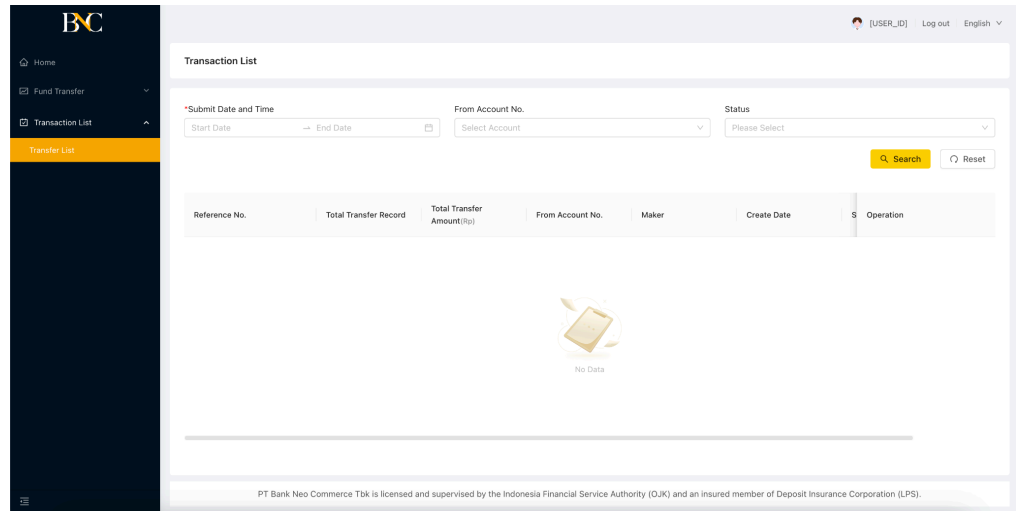
Transfer One More Time

Back Home

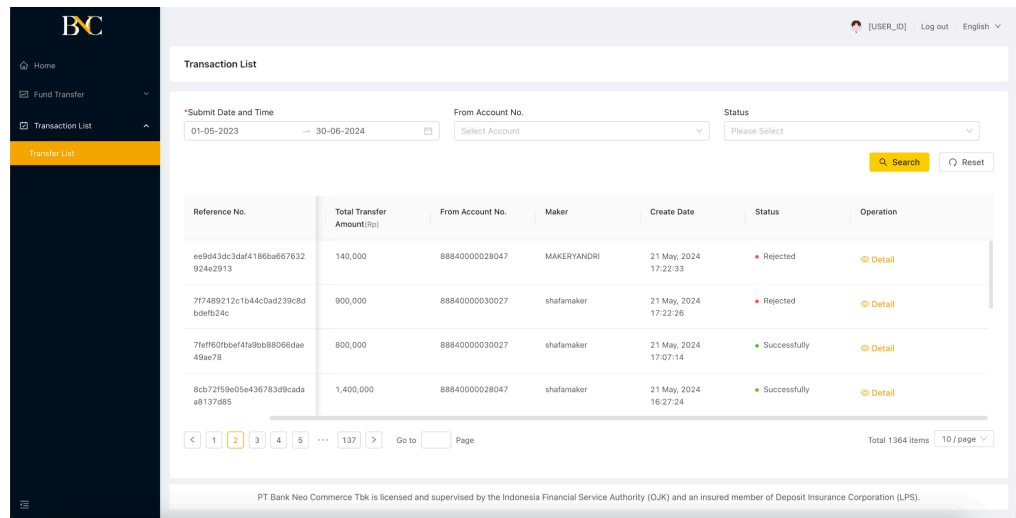
PT Bank Neo Commerce Tbk is licensed and supervised by the Indonesia Financial Service Authority (OJK) and an insured member of Deposit Insurance Corporation (LPS).

5. Transfer List (nice to have)

Empty State



Data Shown



Front End Requirement:

- User can view the transactions (All Statuses) with pagination

List Column:

- Reference No.
- Total Transfer Amount(Rp)
- Total Transfer Record
- From Account No.
- Maker
- Create Date / Transfer Date
- Operation (fixed/stick to right)
- User can filter the transaction
- User can view detail data in popup

List Column in Table:

- No
- To Account No
- To Account Name
- To Account Bank
- Transfer Amount
- Description
- Status (fixed/stick to right)

API Requirement:

- API Get Transaction List
- API Get Transaction Detail



## Popup Detail

From Account No.: 88840000028047

Maker: melwinapprover

Submit Date and Time: 16 May, 2024 14:05:15

Reference No.: cfe707e5545547198277e66ca4317f92

Transfer Date: 16 May, 2024

Transfer Type: Online

Instruction Type: Immediate

Total Transfer Record: 2   Total Amount: **Rp 33,333**   Estimated Service Fee: **Rp 0**

No.	To Account No.	To Account Name	To Account Bank	Transfer	Status
1	5859459111371356	IIRA SETIAWAN	BNC	11,111	● Awaiting approval
2	5859459111371356	IIRA SETIAWAN	BNC	22,222	● Awaiting approval



Total 2 items

10 / page ▾

## 6. Log Out

Invalidate the access token, redirect the user to the Login page.