

# SALES DASHBOARD

Year

2021

2022

Payment Mode

All

Sale Type

All

95K

Total Selling Value

401K

Total Selling Value

69K

Profit

21%

Profit %

132

Quantity

Ft

First MasterData....

23K

Total Selling Value

Month

☐ Jan

☐ Feb

☐ Mar

☐ Apr

☐ May

☐ Jun

☐ Jul

☐ Aug

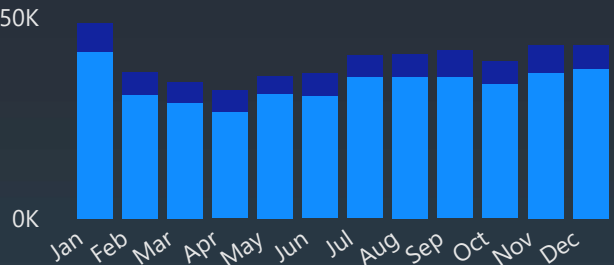
☐ Sep

☐ Oct


☐ Nov

☐ Dec

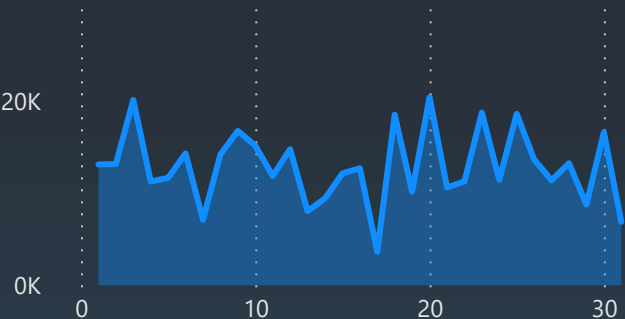
Selling value with profit



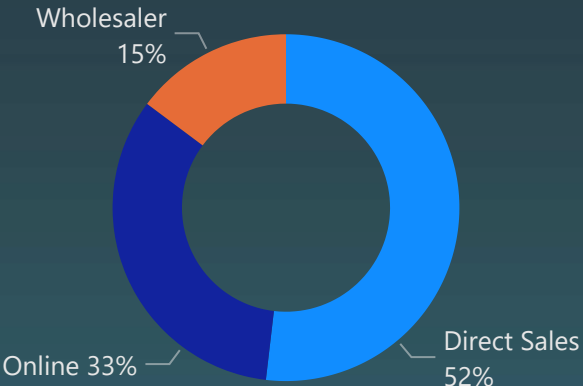
Sales By Product



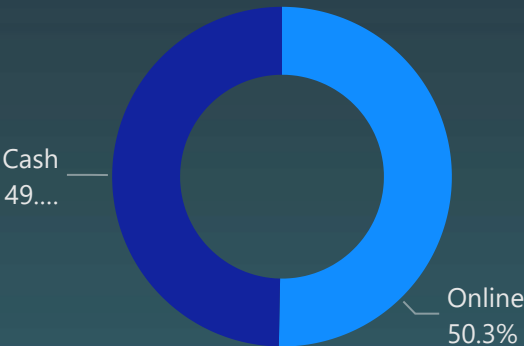
Sum of Total Selling Value by Day



Sales By Type



Sales By Payment Mode



Sales By Category

