

ROAD ACCIDENT DASHBOARD

Total Casualties **14804**

Fatal Casualties
219



Serious Casualties
1850



Slight Casualties
12735



Casualties by Car
11857



Total Casualties by vehicle type

11857

492

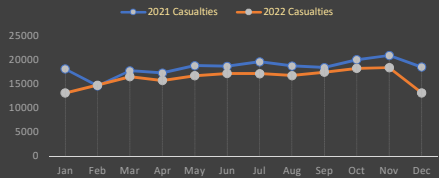
1148

1175

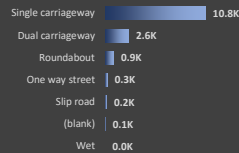
26

106

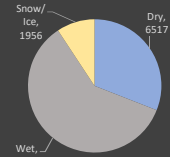
CY Casualties vs PY Casualties Monthly Trend



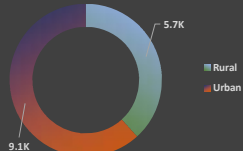
Casualties by Road Type



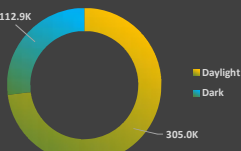
Casualties by Road Surface



Casualties by Location/Area



Casualties by Light Conditions



Filter Panel

Accident Date

Feb 2022 MONTHS

2021 2022

NOV DEC JAN FEB MAR

1 2

Urban_or_Rural_...

Rural

Urban



Primary KPI

Sum of Number_of_Casualties
14804

Primary KPI

Row Labels	Sum of Number_of_Casualties
Fatal	219
Serious	1850
Slight	12735
Grand Total	14804

Secondary KPI

Row Labels	Sum of Number_of_Casualties
Agricultural vehicle	26
Cars	11857
Bus	492
Van	1148
Bike	1175
Others	106
Grand Total	14804

Road Type

Row Labels	Sum of Number_of_Casualties
Wet	0.0K
(blank)	0.1K
Slip road	0.2K
One way street	0.3K
Roundabout	0.9K
Dual carriageway	2.6K
Single carriageway	10.8K
Grand Total	14804

Monthly trend

Year 2021

Row Labels	Sum of Number_of_Casualties
Jan	18173
Feb	14648
Mar	17815
Apr	17335
May	18852
Jun	18728
Jul	19682
Aug	18797
Sep	18456
Oct	20109
Nov	20975
Dec	18576
Grand Total	222146

Road Surface

Row Labels	Sum of Number_of_Casualties
Dry	6517
Wet	12624
Snow/Ice	1956
Grand Total	21097

Year 2022

Row Labels	Sum of Number_of_Casualties
Jan	13163
Feb	14804
Mar	16575
Apr	15767
May	16775
Jun	17230
Jul	17201
Aug	16796
Sep	17500
Oct	18287
Nov	18439
Dec	13200
Grand Total	195737

Urban/ Rural

Row Labels	Sum of Number_of_Casualties
Rural	5.7K
Urban	9.1K
Grand Total	14804

Light Conditions

Row Labels	Sum of Number_of_Casualties
Daylight	305.0K
Dark	112.9K
Grand Total	417883