



PIZZA SALES REPORT

JAN/15 - DEC/15

Pizza Category

All

1/1/2015

12/31/2015



Home



Best/ Worst Seller

BUSIEST DAYS & TIMES

DAYS

Orders are **highest** on weekends,
Friday/Saturday evenings.

MONTHLY

There are **maximum** orders from
month of July and January

SALES PERFORMANCE

CATEGORY

Classic Category contributes to
maximum sales & total orders

MONTHLY

Large size pizza contributes to
maximum sales



817.86K

Total Revenue



38.31

Avg Order Value



49574

Total Pizzas Sold



21350

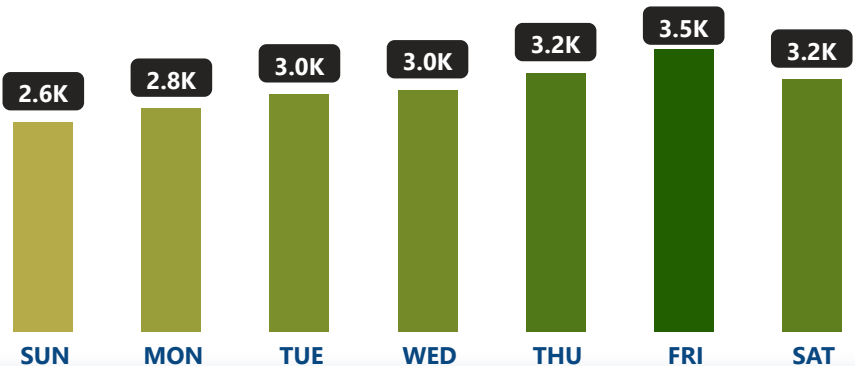
Total Orders



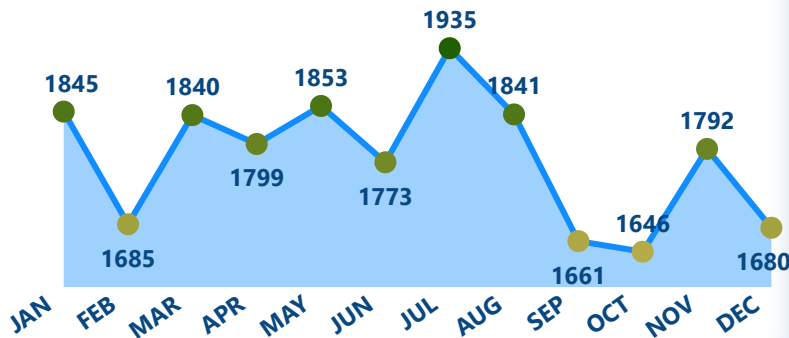
2.32

Avg Pizzas Per Order

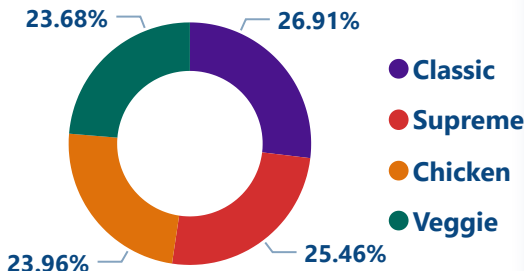
Daily Trends for Total Orders



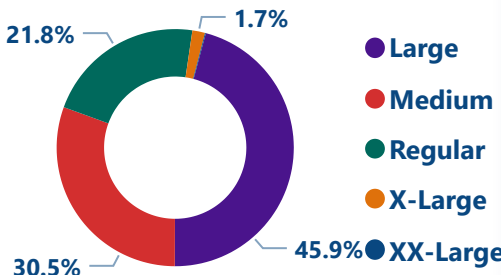
Total Orders by Order Month



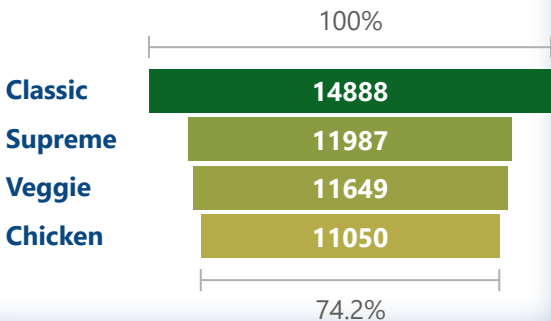
% of Sales by Pizza Category



% of Sales by Pizza Size



Total Pizzas Sold by Pizza Category





PIZZA SALES REPORT

JAN/15 - DEC/15

Pizza Category

All

1/1/2015

12/31/2015



Best/ Worst Seller



Home

BEST SELLERS

REVENUE

The Thai Chicken Pizza Contributes **Maximum** Revenue.

QUANTITY

The classic Deluxe Pizza Contributes to **maximum** Total Quantities

TOTAL ORDERS

The Classic Deluxe Pizza Contributes to **maximum** Total Orders

WORST SELLER

REVENUE

The Brie Carre **minimum** Contributes Revenue.

QUANTITY

The Brie Carre Pizza Contributes to **minimum** Total Quantities

TOTAL ORDERS

The Classic Deluxe Pizza Contributes to **minimum** Total Orders



817.86K

Total Revenue



38.31

Avg Order Value



49574

Total Pizzas Sold



21350

Total Orders



2.32

Avg Pizzas Per Order

Top 5 Pizzas by Revenue

The Thai Chi...	<div></div>	43K
The Barbecu...	<div></div>	43K
The Californ...	<div></div>	41K
The Classic ...	<div></div>	38K
The Spicy It...	<div></div>	35K

Top 5 Pizzas by Quantity

The Classic ...	<div></div>	2.5K
The Barbecu...	<div></div>	2.4K
The Hawaiia...	<div></div>	2.4K
The Pepper...	<div></div>	2.4K
The Thai Chi...	<div></div>	2.4K

Top 5 Pizzas by Total Orders

The Classic ...	<div></div>	2.3K
The Hawaiia...	<div></div>	2.3K
The Pepper...	<div></div>	2.3K
The Barbec...	<div></div>	2.3K
The Thai Chi...	<div></div>	2.2K

Bottom 5 Pizzas by Revenue

The Spinach...	<div></div>	16K
The Mediter...	<div></div>	15K
The Spinach...	<div></div>	15K
The Green G...	<div></div>	14K
The Brie Car...	<div></div>	12K

Bottom 5 Pizzas by Quantity

The Soppres...	<div></div>	961
The Spinach...	<div></div>	950
The Calabre...	<div></div>	937
The Mediter...	<div></div>	934
The Brie Car...	<div></div>	490

Bottom 5 Pizzas by Total Orders

The Chicken...	<div></div>	938
The Calabre...	<div></div>	918
The Spinach...	<div></div>	918
The Mediter...	<div></div>	912
The Brie Car...	<div></div>	480