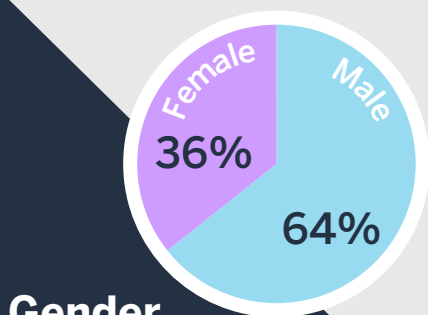




# First Destination Survey

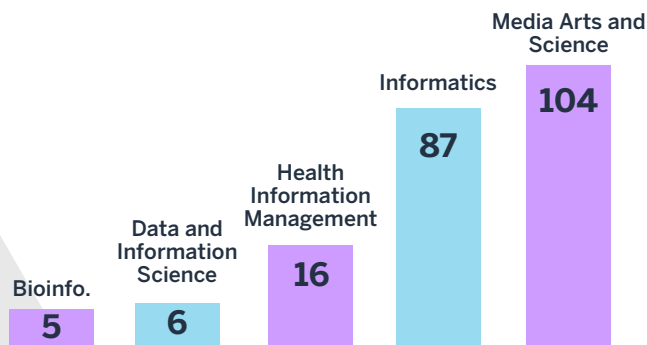
*Bachelor Degree Outcomes 2022-2023*

## UNDERGRADUATE CLASS IN REVIEW



**38%**  
ethnically  
diverse  
students

## BACHELOR DEGREES EARNED



## POST GRAD CAREER SUCCESS SPOTLIGHT

Total Knowledge Rate: 95%  
Class Size: 218

**77%**

Of students had positive outcomes

- 102 Employed within major
- 29 Employed outside major
- 21 Continuing Education



## INTERNSHIP SPOTLIGHT

**115**

Total unique internship experiences

**\$17**

Median Hourly Pay for Internship Experiences

**44%**

Bachelors Graduates Completed an Internship



## FULL-TIME EMPLOYMENT INSIGHTS

**\$60k** Median Starting Salary

**\$25** Median Hourly Rate

**96** Companies hiring

## TOP HIRING COMPANIES



## INFORMATICS SPOTLIGHT

Total Knowledge  
Rate: 97%

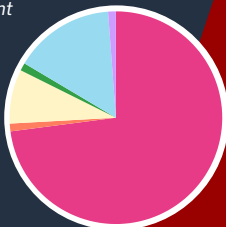
Class Size: 87



### Student Outcomes

Full time employment within major: **54**  
Full time employment outside major: **8**  
Part time employment  
outside major: **1**

- Employed Full time
- Employed Part time
- Continuing education
- Not seeking employment
- Seeking employment
- Serving in the U.S. Military



### Median Pay

**\$25** /hr  
**\$68k**  
full-time salary

**>>> 89%**  
Employed  
in Indiana



With Job Titles like...

Data Analyst, Software Developer, Web  
Developer, UX Designer, Project Manager

## HEALTH INFO. MANAGEMENT SPOTLIGHT

Total Knowledge  
Rate: 87.5%

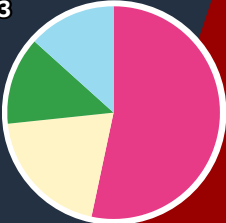
Class Size: 16



### Student Outcomes

Full time employment within major: **7**  
Full time employment outside major: **1**  
Continuing education: **3**

- Employed Full time
- Continuing education
- Not seeking employment
- Seeking employment



### Median Pay

**\$22** /hr  
**\$47k**  
full-time salary

**>>> 87%**  
Employed  
in Indiana



With Job Titles like...

HIM Analyst, Patient Access Representative,  
Inpatient Coder, Clinical Research Specialist

## MEDIA ARTS AND SCIENCE SPOTLIGHT

Total Knowledge  
Rate: 95%

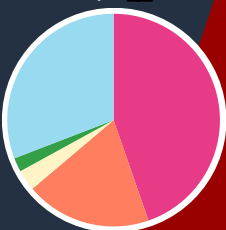
Class Size: 104



### Student Outcomes

Full time employment within major: **25**  
Full time employment outside major: **12**  
Part time employment  
within major: **6**

- Employed Full time
- Employed Part time
- Continuing education
- Not seeking employment
- Seeking employment



### Median Pay

**\$24** /hr  
**\$50k**  
full-time salary

**>>> 86%**  
Employed  
in Indiana



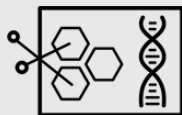
With Job Titles like...

Brand Storyteller, Software Developer,  
Gameplay Animator, Web Designer

## BIOINFORMATICS SPOTLIGHT

Total Knowledge  
Rate: 100%

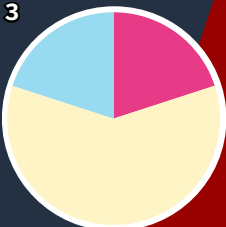
Class Size: 5



### Student Outcomes

Full time employment within major: **1**  
Continuing education: **3**

- Employed Full time
- Continuing education
- Seeking employment



### Median Pay

**NR\***  
full-time salary

\*not reported

**>>> 100%**  
Employed  
in Indiana



With Job Titles like...

Clinical Research Coordinator

## DATA & INFO. SCIENCE SPOTLIGHT

Total Knowledge Rate:  
100%

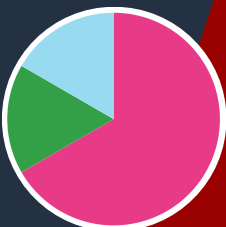
Class Size: 6



### Student Outcomes

Full time employment within major: **4**

- Employed Full time
- Not seeking employment
- Seeking employment



### Median Pay

**\$31** /hr  
**\$66k**  
full-time salary

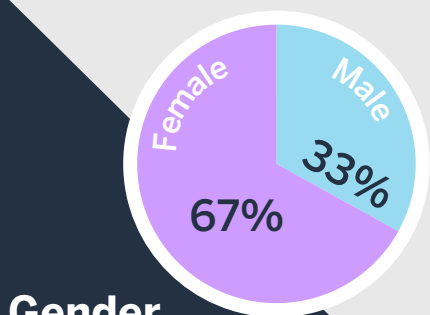
**>>> 75%**  
Employed  
in Indiana



With Job Titles like...

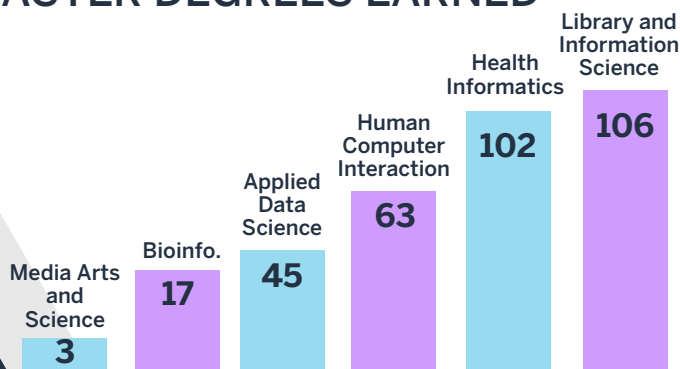
System Analyst, Database Coordinator, Associate  
Business Analyst, Technology Logistics Analyst

## GRADUATE CLASS IN REVIEW



**60%**  
ethnically  
diverse  
students

## MASTER DEGREES EARNED



## POST GRAD CAREER SUCCESS SPOTLIGHT

Total Knowledge Rate: 98%  
Class Size: 336

**93%**

Of students had positive outcomes

**293** Employed within major  
**7** Employed outside major  
**3** Continuing Education



**139**

Total unique internship experiences

**\$25**

Median Hourly Pay for Internship Experiences

**48%**

Masters Graduates Completed an Internship

## INTERNSHIP SPOTLIGHT



## FULL-TIME EMPLOYMENT INSIGHTS

**\$65k** Median Starting Salary

**\$53** Median Hourly Rate

**236** Companies hiring

## TOP HIRING COMPANIES



## APPLIED DATA SCIENCE & SPORTS ANALYTICS SPOTLIGHT

Total Knowledge  
Rate: 100%

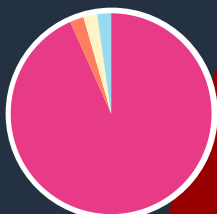
Class Size: 45



### Student Outcomes

Full time employment within major: 37

- Employed Full time
- Employed Part time
- Continuing education
- Seeking employment



### Median Pay

**\$40**/hr  
**\$85k**  
full-time salary

**>>>47%**  
Employed  
in Indiana



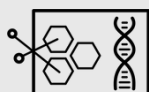
With Job Titles like...

Data Analyst, Data Engineer, Data Scientist,  
Business Intelligence Analyst

## BIOINFORMATICS SPOTLIGHT

Total Knowledge  
Rate: 94%

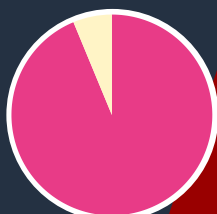
Class Size: 17



### Student Outcomes

Full time employment within major: 15

- Employed Full time
- Continuing education



### Median Pay

**\$35**/hr  
**\$71.5k**  
full-time salary

**>>>28%**  
Employed  
in Indiana



With Job Titles like...

Clinical Data Scientist, Bioinformatics Analyst,  
Computational Biologist, Lead Technician

## HEALTH INFORMATICS SPOTLIGHT

Total Knowledge  
Rate: 100%

Class Size: 102



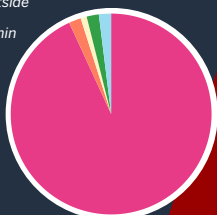
### Student Outcomes

Full time employment within major: 90

Full time employment outside major: 1

Part time employment within major: 1

- Employed Full time
- Employed Part time
- Continuing education
- Not seeking employment
- Seeking employment



### Median Pay

**\$34**/hr  
**\$72k**  
full-time salary

**>>>31%**  
Employed  
in Indiana



With Job Titles like...

Data Analyst, Data Scientist, Healthcare  
Analyst, Biostatistician, IT Analyst

## HUMAN COMPUTER INTERACTION SPOTLIGHT

Total Knowledge  
Rate: 98%

Class Size: 62



### Student Outcomes

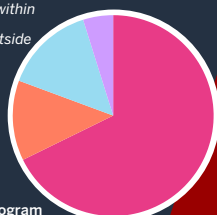
Full time employment within major: 35

Part time employment within major: 2

Part time employment outside major: 1

Participating in a volunteer program: 3

- Employed Full time
- Employed Part time
- Seeking employment
- Participating in a Volunteer Program



### Median Pay

**\$46**/hr  
**\$92.5k**  
full-time salary

**>>>43%**  
Employed  
in Indiana



With Job Titles like...

UX Designer, Product Designer, Interaction  
Designer, UI Designer, Content Designer

## LIBRARY AND INFORMATION SCIENCE SPOTLIGHT

Total Knowledge  
Rate: 96%

Class Size: 106



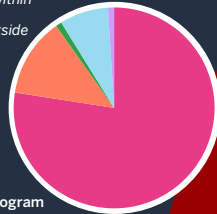
### Student Outcomes

Full time employment within major: 75

Part time employment within major: 4

Part time employment outside major: 10

- Employed Full time
- Employed Part time
- Not seeking employment
- Seeking employment
- Participating in a Volunteer Program



### Median Pay

**\$21**/hr  
**\$42.2k**  
full-time salary

**>>>70%**  
Employed  
in Indiana



With Job Titles like...

Librarian, Media Specialist, Public Services  
Librarian, Archivist, Cataloger

## MEDIA ARTS AND SCIENCE SPOTLIGHT

Total Knowledge  
Rate: 100%

Class Size: 3

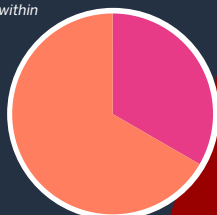


### Student Outcomes

Full time employment within major: 1

Part time employment within major: 2

- Employed Full time
- Employed Part time



### Median Pay

**\$23**/hr  
**\$47k**  
full-time salary

**>>100%**  
Employed  
in Indiana

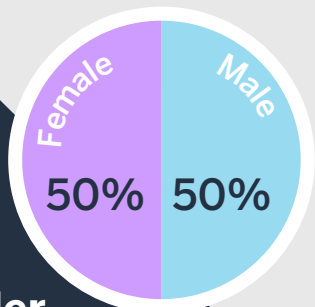


With Job Titles like...

Marketing Specialist



## PHD CLASS IN REVIEW



Gender

**88%**  
ethnically  
diverse  
students

## PHD DEGREES EARNED



## POST GRAD CAREER SUCCESS SPOTLIGHT

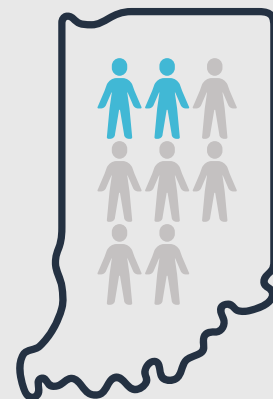
Total Knowledge Rate: 100%  
Class Size: 8

**100%**

Of students had  
positive outcomes

- 8 Employed within major
- 0 Employed outside major
- 0 Continuing Education

**> 25%**  
Employed  
in Indiana



**With Job Titles like...**

Senior Principal Toxicologist,  
Postdoctoral Associate,  
Bioinformatics Scientist, Digital  
Scientist, UX Researcher,  
Bioinformatics Analyst

## FULL-TIME EMPLOYMENT INSIGHTS

**\$125k**

Median  
Starting  
Salary

**\$60**

Median  
Hourly  
Rate

**7**  
Companies  
hiring



Yale University  
School of Medicine



## TOP HIRING COMPANIES