

HR Analytics: Absenteeism



What is the main KPI?

6.92

Average of Absenteeism_time_in_hours

Healthy Weight had the highest Count of BMI_Category at 390, followed by Obese at 204 and Over Weight at 146.

Healthy Weight accounted for 52.70% of Count of BMI_Category.



Employee and Categories

How many of employees?

740

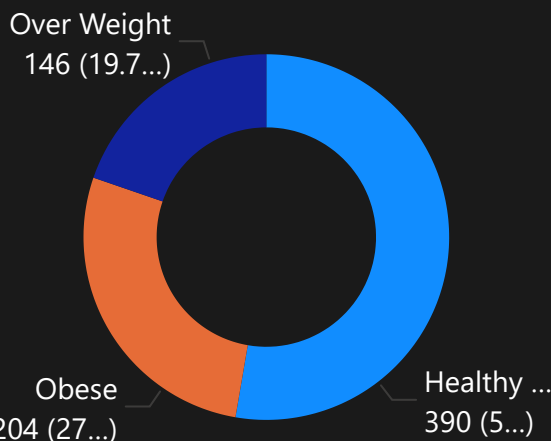
Count of ID

How many total hours?

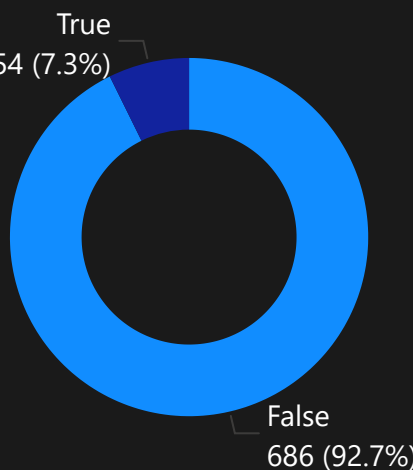
5,124

Sum of Absenteeism_time_in_hours

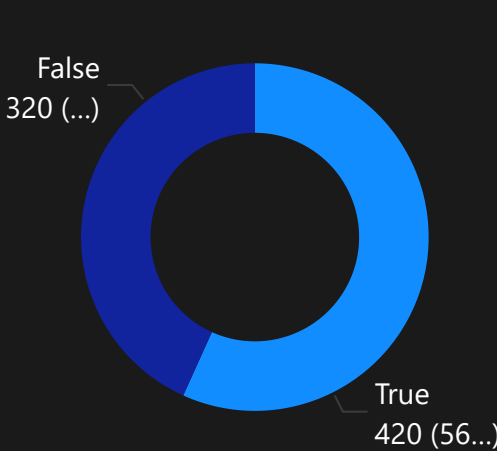
BMI_Category



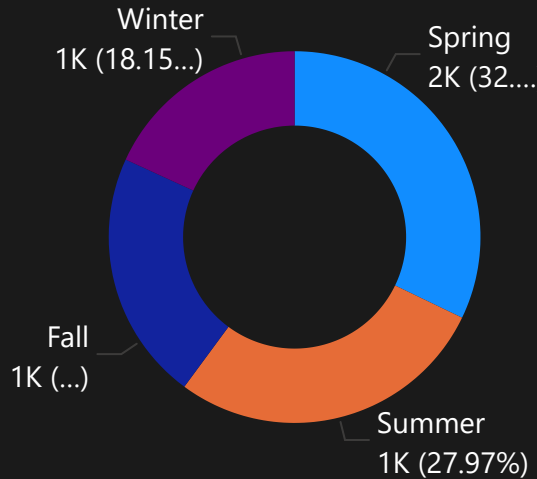
Social Smoker



Social Drinkers

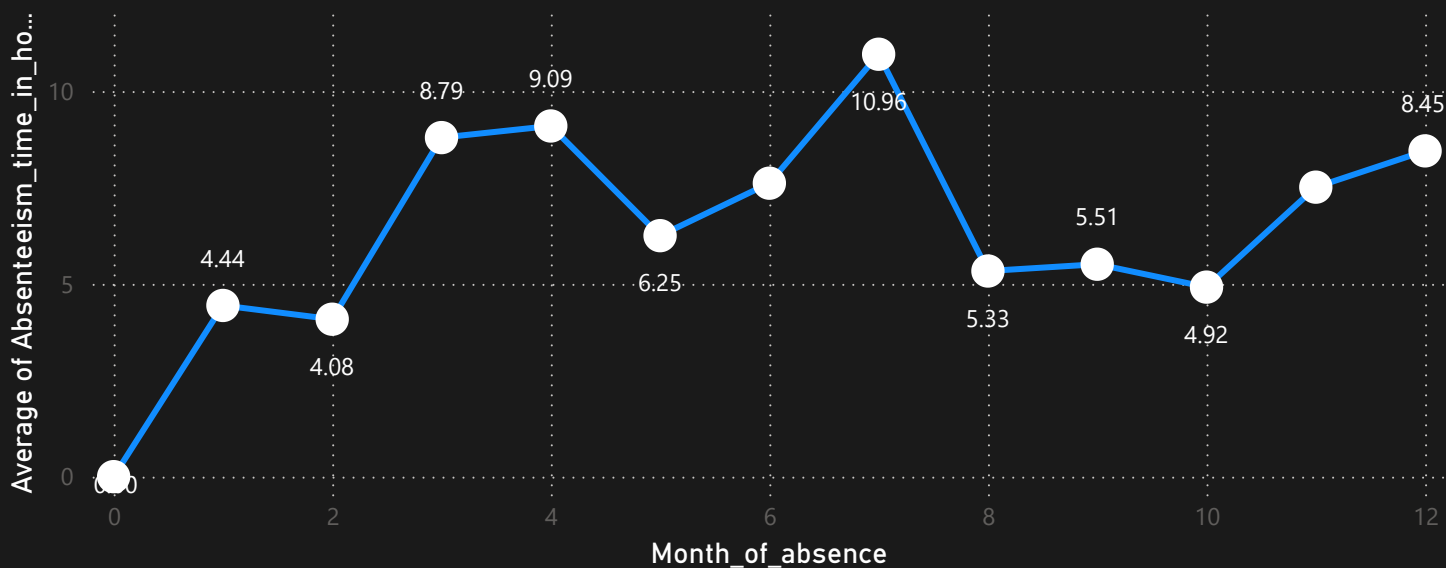


Seasons of Absense

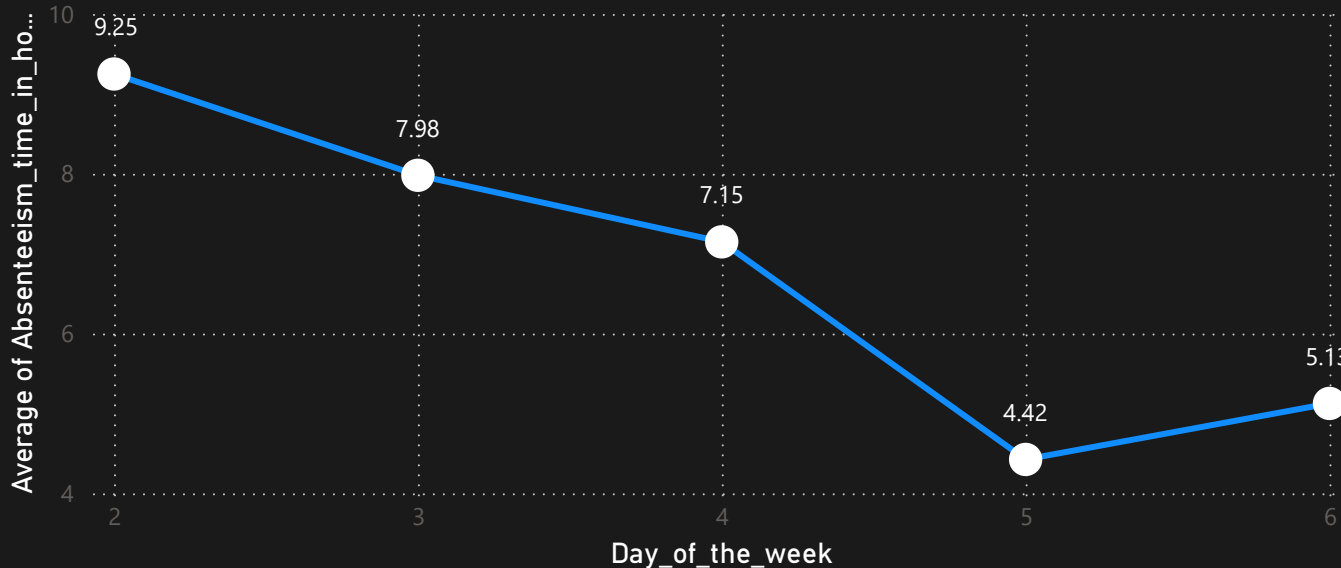


Trends and Time

Average of Absenteeism_time_in_hours by Month_of_absence



Average of Absenteeism_time_in_hours by Day_of_the_week



Reasons and Comparison

Reason	Count of Reason
Unkown	43
unjustified absence	33
Symptoms, signs and abnormal clinical and laboratory findings, not elsewhere classified	21
Pregnancy, childbirth and the puerperium	2
physiotherapy	69
patient follow-up	38
Neoplasms	1
Mental and behavioural disorders	3
medical consultation	149
laboratory examination	31
Injury, poisoning and certain other consequences of external causes	40
Factors influencing health status and contact with health services.	6
Endocrine, nutritional and metabolic diseases	2
Total	740

Average of Work_load_Average_day by Transportation_expense

