

HR Data Analysis

1416

Employees

229

Attrition Count

16.17

Attrition Rate

36.92

Average Age

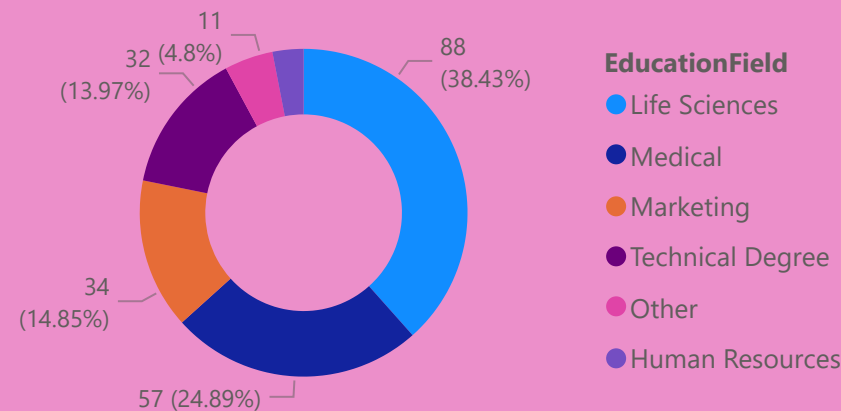
6.52K

Average of Income

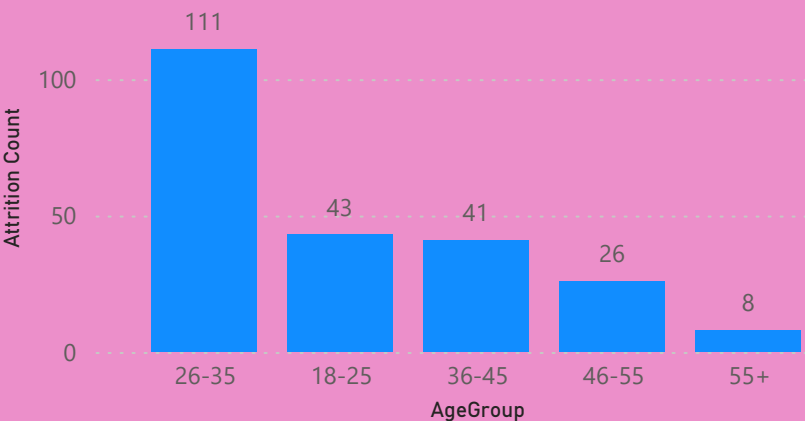
7.04

Average of Years At Company

Attrition Count by EducationField

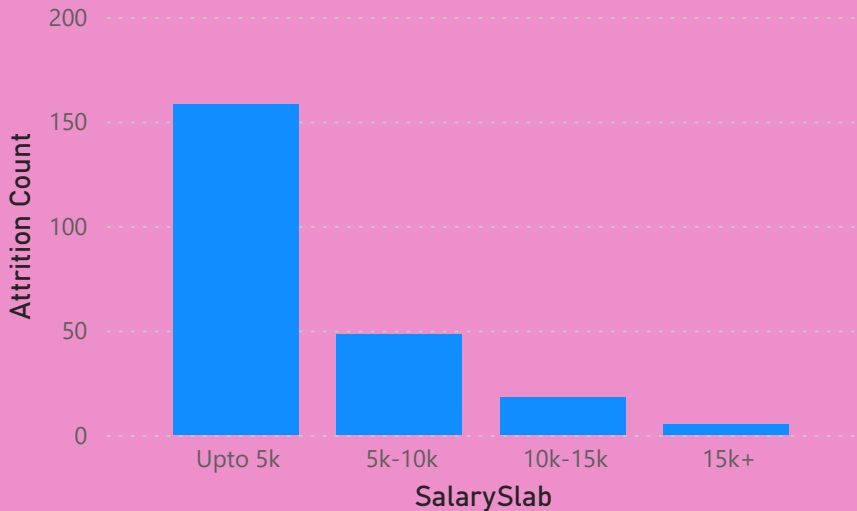


Attrition Count by AgeGroup

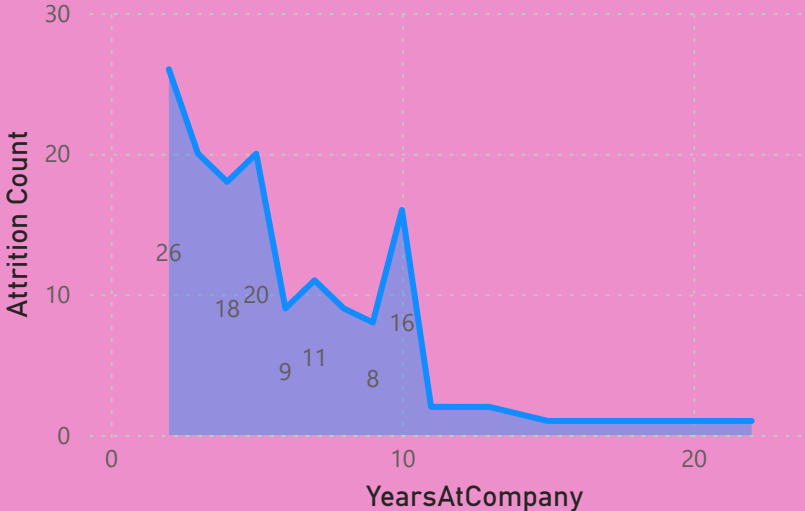


JobRole	1	2	3	4	Total
Healthcare Representative	2	2	1	4	9
Human Resources	5	2	3	2	12
Laboratory Technician	18	8	21	13	60
Manager	1	2	1	1	5
Manufacturing Director	2	2	3	2	9
Research Director		1	1		2
Research Scientist	11	10	14	9	44
Sales Executive	16	9	18	12	55
Sales Representative	7	10	9	7	33
Total	62	46	71	50	229

Attrition Count by SalarySlab



Attrition Count by YearsAtCompany



Attrition Count by JobRole

